

REVIEW PAPER

OPEN ACCESS

A review on biohydrogen as a prospective renewable energy

Tawaf Ali Shah^{1,2}, Asifa Afzal^{1,2}, Shehbaz Ali^{1,2}, Rahim Ullah³, RomanaTabassum^{*1,2}

¹National Institute for Biotechnology and Genetic Engineering (NIBGE), Faisalabad, Pakistan ²Pakistan Institute of Engineering and Applied Science (PIEAS), Islamabad, Pakistan ³Shaheed Benazir Bhutto University, Sheringal Dir (Upper), Pakistan

Key words: Biohydrogen, Solid waste, Lignocellulosic, Pre-treatment, Anaerobic digestion

http://dx.doi.org/10.12692/ijb/11.1.106-130

Article published on July 11, 2017

Abstract

Renewable energy demand is increasing globally. Fossil fuel source depletion and releasing of toxic gases into the environment further increase this response. Renewable energy is of different types; however gaseous biofuels are the promising option. Anaerobic digestion is a well know process for the production of gaseous biofuels. Among the gaseous biofuels, biohydrogen are recently the efficient and high energy yielding gaseous fuel. Therefore, this review article highlights the biohydrogen demand and utility. The review introduces different aspects of anaerobic digestion, dark fermentation, biohydrogen production, compositional of lignocellulosic biomass, factors influencing $bioH_2$ yield, pre-treatment methods to improve hydrolysis and increasing $bioH_2$ production, selection of robust microbial flora as an inoculum source for efficient $bioH_2$ yield are also discussed. The paper highlights ideas and future plans to improve $bioH_2$ production before gets implemented in industrial scale development.

* Corresponding Author: Romana Tabassum 🖂 romanatabassum@yahoo.com

Introduction

An option for the future fuel

BioH₂ in the modern age of scientific community gets popularity due to huge demand of energy. Fossil fuel sources (coal, oil and natural gas) are depleting and release extreme quantity of greenhouse gases. Greenhouse gases polluting our environment, increasing urban smog and damaging biodiversity (Saidur et al., 2011). The constant consumption of fossil fuel further generating global warming (Kapdan and Kargi, 2006). Consequently, concentration in the anaerobic fermentation has extended to produce different kinds of environmentally harmless biofuels. Currently biohydrogen is a smart energy option to replace conventional fossil fuels. BioH₂ is energy rich and is ideal for heating, cooking, electricity and can be used vehicles fuel. According to the data recorded by U.S. Energy Information Administration (EIA), the European Environment Agency and International Energy Agency (IEA), oils consumption and price is rising continuously. The data reveal future energy problems and encourage to possible alternative solutions. The energy consumption in 2013 was coal 28.9%, oil 31.1%, natural gas 21.4%, nuclear 4.8%, hydro 2.4%, biofuels and waste 10.2%, and 'other' 1.5% as shown in the (Fig. 1) (Nakićenović et al., 1998; Pérez-Lombard et al., 2008). About 58% of energy are used in transport from the total 80% of energy produced all over the world. The reported value indicates that biofuels productions are not considered as important as it keeps value in the future.

Amongst the other biofuels, H_2 is more suitable as an energy source in the future with the uppermost energy content of 143 GJ ton-1 and energy yields of 122 kJ/g per unit weight amongst the known gaseous fuels which is 2.75 times higher than any conventional fossil fuels (Amon *et al.*, 2007). During combustion it only oxidizes to water is a clean carbonfree fuel, the only pollutant arise is nitrogen oxides, when hydrogen is absent in the air. H_2 can be used in fuel cell easily to generate electricity because it does not discharge CO₂ on burning. H_2 work as a raw material in manufacturing of chemicals and electronic devices, in processing of steel, in refineries for desulfurizing and reformulating gasoline and in food industry for hydrogenation of oils and fats (Weiland, 2006). Bio-H₂ production have many advantages over chemical and electrochemical processes, as they are produced by microorganisms at ambient temperature, pressure and is perceived ideal process for small-scale installations where bio-waste's are abundant to avoid transport expenses.

There are various processes which have been developed commercial for utilization and development phase such as photo biological, photochemical, thermochemical and photoelectrochemical methods (Momirlan and Veziroglu, 2002). H_2 can be produced by different methods; with light dependant and independent method are the two important methods used for its production. Biophotolysis is a mechanism in which solar energy is used by cyanobacterium and green algae to produce H_2 . In this mechanism solar energy is used to split water with an ultimate reduction of ferredoxin, which in turn can reduce nitrogenase or hydrogenase producing hydrogen. Photofermentation is a process used by photosynthetic anaerobic microbes to produce bioH₂ using organic acids as electron donors (Chong et al., 2009). Dark fermentation is an anaerobic digestion of organic compounds by microbes and finally bioH₂ is produced (Hallenbeck and Ghosh, 2009). Amongst the all of methods, dark fermentation is reasonable because it does not need light, oxygen and work at mesophilic 35-40°C conditions. Moreover, a wide range of carbohydrates feedstock's can be used for bioH2production (FM Braga et al., 2016). The process is discussed in details below in section (3).

Anaerobicdigestion

In anaerobic digestion (AD), biogas is produced by a syntrophic association between anaerobic archaea. Some of the anaerobic bacteria are involved in the degradation of polymers to their respective monomers such as lipids, fatty acids and glycerol. Some of them ferment these monomers to H_2 , CO_2 and acetic acid (Thauer *et al.*, 2008).

Anaerobic digestion produce biogas and can be used as an alternative to fossil fuels for heat generation and a transport fuel (Weiland, 2006). Several groups of enzymes such as lipases, proteases, cellulases, amylases are involved in biological degradation of these complex biomolecules during AD. For effective biodegradation, these biomolecules should be in close vicinity of enzymes (Taherzadeh and Karimi, 2008). In AD, beside of different growth rates, behaviour to pH, microbial consortia work in synchronization and the whole process is interactive i.e. the products formed by one group of microorganism's act as substrate for other microbes. So, as a result, organic matter is transformed principally to a mixture of H_2 , CH_4 and CO_2 as shown in (figure 2) (Parawira, 2012). The AD process consisting of the following steps.

Table 1. Lignocellulosic biomass composition adopted from (Sun Ye and Cheng, 2002; Ghimire *et al.*, 2015; G.Kumar *et al.*, 2015).

Substrate	Cellulose (%)	Hemicellulose (%)	Lignin (%)
Paper	40-55	25-35	15-20
Wheat straw	35-40	30-35	15-16
Corn straw	38-45	26	17-20
Corn cob	40-50	20-25	15-17
Paragrass	35-45	25-30	15-20
Grasses	30-40	20-30	20-25
Peanut	40-45	15-17	20-30
Rice straw	38	19	13
Barley straw	37	24	16
Corn stalk	36	26	16
Cornstalk	34	27	21
Lawn grass	30	43	3-5
Sugarcane bagasse	33	23	5
Sweet sorghum	38	21	17

Hydrolysis: During hydrolysis biopolymers proteins, carbohydrates and fats are degraded by extracellular enzymes and broken down to their respective monomers. These new molecules are used by another group of microorganisms in AD and transformed to subsequent products (Stamatelatou *et al.*, 2011). In this step lignin polymer resist to degradation, therefore pre-treatment is performed to enhanced hydrolysis (Deublein and Steinhauser, 2011). Hydrolysis covert complex matrixes to simple to make it easy for enzymatic attack. During hydrolysis of AD, glucose and different products are formed.

Biomass Cellulose + Glucose organic acids + hydrogen + carbon dioxide (a)

Acidogenesis

Acidogenic bacteria breakdown less complex material to a mixture of volatile fatty acids (VFAs), alcohols and other compounds. This step is sometime referred to as fermentation. Production of higher amount of hydrogen accompanied by carbon dioxide is hallmark of acidogenesis. Acids formed in this step are short chain organic acids such as acetic acid, propionic acid, acetate and butyric acid. Production of VFAs in this phase is important for methanogens. But higher amount of VFAs in digester induce microbial stress due to low pH and eventually lower down AD. Therefore, for ideal AD process, concentration of VFAs plays a key role. Efficiency of AD process and their optimum conditions are often measured by examining VFAs (Wang Qunhui *et al.*, 1999).

SubstrateH2 yield ml/gVSCorn straw68		Treatment	Reference
		10 minutes at 1.5Mpa	(Li Dongmin and Chen, 2007)
Corn Stover	66	200 °C with 1.2 % HCl	(Datar <i>et al.</i> , 2007)
Cornstalk	57	NaOH (0.5 %)	(Zhang Mao-Lin et al., 2007)
Cornstalk	150	boiled for 30min with HCl (0.2 %)	(Zhang Mao-Lin et al., 2007)
Grass silage	16		(Karlsson <i>et al.</i> , 2008)
Maize leaves	42	30min, 130°C	(Ivanova <i>et al.</i> , 2009)
Sweet sorghum	32.4	30min, 130°C	(Ivanova <i>et al.</i> , 2009)
plant			
Sugarcane bagasse	19.6	30min, 130°C	(Ivanova <i>et al.</i> , 2009)
Wheat straw	68	microwave heating with 2 % HCl	(Fan Yao-Ting <i>et al.</i> , 2006)
Dairy manure	14	boiled for 30min with NaOH (0.2%)	(Xing <i>et al.</i> , 2010)
Food waste	196	160 °C for 2h	(Li J. <i>et al.</i> , 2008)
Cheese whey	290	NaHCO ₃	(Venetsaneas <i>et al.</i> , 2009)
Wheat straw	49	30min at 130°C	(Ivanova <i>et al.</i> , 2009)

Table 2. Reported pre-treatment conditions for high yield of H2.

Acidogens grow well at pH 5-6; however, fluctuation of pH allows them to live in hostile conditions of AD process. Organic acids accumulation rapidly decreases pH and inhibit digestion process if transformed to other product in the next step of fermentation (Stamatelatou *et al.*, 2011). Overall during these step simple sugars, amino acids and fatty acids are converted into short chain organic acids and alcohols (Gerardi, 2003).

Acetogenesis

In this step, acetogenic bacteria transform VFAs and others metabolites of acidogenesis step into acetic acid, hydrogen and carbon dioxide (Stamatelatou *et al.*, 2011). The Acidogenesis and acetogenesis steps work together, if a significant hydrogen pressure is present then acetate production stops due to inhibition of specific bacterial activity (Chandra *et al.*, 2012). It is known that acetate contributes almost seventy percent towards methane production, the final product of anaerobic digestion (Parawira, 2012).

Acidogenesis and Acetogenesis reaction

Volatile fatty acids acetate or butyrate + carbon dioxide+ hydrogen (b)

Dark-fermentation is promising method for H_2 synthesis

Dark means a process without light, while fermentation is the anaerobic metabolism of bacteria.

When external electron acceptors are absent, the extra electrons reduce protons to hydrogen by hydrogenase in anaerobic fermentation of organic substrate (Hallenbeck and Ghosh, 2009). There are a number of different methods for hydrogen production; -i.e. which include electrolysis of water, photofermentation and dark fermentation. Photofermentation can either be direct splitting of water to hydrogen by solar radiation or indirectly by light-driven breakdown of water through cyanobacteria or micro-algae (Nath and Das, 2004). Dark fermentation (DF) has several advantages over other, -i.e. it neither requires sun light nor external heating and can continuously produce hydrogen. Both pure and mix culture can also be used to convert different organic waste for economical biofuels. The production rate of H₂ through (DF) is high from various agricultural residues and waste products compare to others method of hydrogen production (Hallenbeck and Ghosh, 2009). Similarly, H₂ synthesis rates are also higher from several hydrogen producing methods, in comparison to lightdependent H₂ system i.e indirect photolysis, direct photolysis and photo-fermentation, darkfermentation have uppermost rates of H₂ synthesis. In former methods (light-dependent H₂ system), H₂ synthesis rates are reported below 1 LH₂/L/h (Taguchi et al., 1996).

Table 3. A literatu	e of batch fermentation for H ₂ production from simple and complex substrate by microbial	l
culture.		

Inoculum	Substrate	H₂ yield	Condition	Reference
Anaerobic sludge	starch	0.92 ^a	35°C pH 5.3	(Arooj <i>et al.</i> , 2008)
//	starch waste	1.6 ^a	37°C pH 5	(Laurinavichene <i>et al.</i> , 2010)
//	starch	2.32 ª	55°C pH	(Akutsu Y. <i>et al.</i> , 2008)
//	starch	1.7 ^a	55°C pH5	(Akutsu Yohei <i>et al.</i> , 2009)
//	starch	2.4 ^a	55°C pH5.9	(Cakır <i>et al.</i> , 2010)
//	glucose	1.46 ^a	pH7.9	(Davila-Vazquez et al., 2008)
Cracked cereals	Sucrose	2.73 ^f	35°C pH 5-6	(Zhang Yongfang et al., 2005)
DS	Sucrose	6.12 ^f	35°C pH 5	(Zhu and Béland, 2006)
Municipal sludge	starch	9.47 ^d	37°C pH 8.5	(Lee Kuo-Shing et al., 2008)
Mesophilic and thermophilic cultures	starch	2.8 a	35 and 55°C pH 5.5	(Akutsu Yohei <i>et al.</i> , 2009)
Microflora of rice	Wasted bread	1.3 ^a	35°C pH 5.7	(Doi <i>et al.</i> , 2009)
Mixed cultures of <i>Bacillus</i> sp and	starch	1.04 ^a	35°C	(Bao <i>et al.</i> , 2012)
<i>Brevumdimonas</i> sp				
Hyperthermophilic archaeon,	starch	3.13^{3}	pH 5-8	(Bae <i>et al.</i> , 2011)
Thermococcus onnurineus				
C. saccharolyticus and T. neapolitana	potato steam	2.4-3.8ª	70-80°C pH 7	(Mars <i>et al.</i> , 2010)
	peels			

DS= digested sludge, *= Cassava starch processing wastewater (CSPW), ^a = mol H_2/mol glucose, ^b = mL H_2/g , ^c = mol H_2/g sub, ^d = mmol/g, ^fmol H_2/mol sucrose.

Thermophilic Clostridium are reported with H_2 synthesis rate of $28LH_2/L/h$ and thermophilic Caldicellulosiruptor saccharolyticus with29_LH₂/L/h (Ueno *et al.*, 1996; Van Niel *et al.*, 2002). *Clostridium* sp. is reported up to 72_LH₂/L/h using xylose as a substrate.

Table 4. An overview on biohydrogen production by pure culture.

Strain	Condition	Substrate	H ₂ yield	Reference
Bacillus licheniformis JK1	38-40°C pH6	wheat grain	1.5 ^a	(Patel Sanjay K. S. <i>et al.</i> , 2014)
Bacillus cereus EGU44	37°C pH7	glucose	1.92 ^a	(Patel Sanjay K. S. <i>et al.</i> , 2011)
Bacillus thuringiensisEGU45	37°C pH7	glucose	1.67 ^a	(Patel Sanjay K. S. <i>et al.</i> , 2011)
Bacillus sp. FS2011	35°C pH6.98	glucose	2.26ª	(Song Zhao-Xia <i>et al.</i> , 2013)
Bacillus licheniformis	Room Temp °C pH 4.3	glucose	8.2ª	(Kumar A <i>et al.</i> , 1995)
Ethanoligenens harbinense B49		glucose	2.26 ª	(Xu et al., 2008)
C. saccharoperbutylacetonicum	pH 5-9	glucose	1.76 ^a	(Ferchichi <i>et al.</i> , 2005)
Enterobacter cloacae IIT-BT 08	15-45°C pH 4-11	glucose	2.2 ^a	(Kumar Narendra and Das, 2000)
Ethanoligenens harbinense B49	36°C pH 6	glucose	2.26 ª	(Xu et al., 2008)
Thermotoga elfii	65°С рН 7.4	glucose	5.1 ^d	(Van Niel <i>et al.</i> , 2002)
Citrobacter amalonaticus Y19		glucose	8.7 ^a	(Oh Y., 2003)
Enterobacter cloacae IIT-BT		glucose	3.4 ^a	(Kumar Narendra <i>et al.</i> , 2001)
Rhodopseudomonas palustris P4	30°C	glucose	2.76	(Oh You-Kwan <i>et al.</i> , 2004)
Engineered strains Escherichia	37°С рН 6	glucose	1.37- 1.82 ª	(Mathews and Wang, 2009)
coli				
Recombinant <i>Escherichia coli</i> BL 2	37°C pH 6	glucose	3.12 ^a	(Chittibabu <i>et al.</i> , 2006)
Engineered Escherichia coli	37°C pH 6	glucose	1.82 ^a	(Mathews <i>et al.</i> , 2010)
Escherichia coli and Enterobacter aerogenes	37-40°С рН 6	glucose	25 and 1.8 ª	(Perego <i>et al.</i> , 1998)
mutants Enterobacter aerogenes HU-101	37°C pH 6.3	glucose	0.078 a	(Rachman <i>et al.</i> , 1997)

Bacillus firmusNMBL-03	рН 6.5	starch	22.58 e	(Sinha and Pandey, 2014)
Thermococcus onnurineus	pH 5-8	starch	3.13	(Bae <i>et al.</i> , 2011)
Bacillus amyloliquefaciens	рН 5-7.	starch and various other	203.2 ^g	(Song Zhao-Xia <i>et al.</i> , 2013)
Enterobacter cloacae IIT-BT 08	15-45°C pH 4-11	Potato starch	ng	(Kumar Narendra and Das, 2000)
Thermococcus kodakaraensis	85°C pH 6	starch	14.0 ^h	(Kanai <i>et al.</i> , 2005)
Caldicellulosiruptor saccharolyticus and	70-80°C pH 7	potato steam peels	2.4-3.8 ^a	(Mars <i>et al.</i> , 2010)
Thermotoga neapolitana				
Clostridium acetobutylicum	36°C pH7	(CPW) *	2. 41 ^a	(Cappelletti <i>et al.</i> , 2012)
Clostridium butyricum	30°C pH5.6	starch	2.0 ^a	(Masset <i>et al.</i> , 2010)
Clostridium butyricum	30°C pH6.5	starch	1.9 ^a	(Goering and Van Soest, 1975)
Rhodobactersp M-19	30°C pH 6.5	starch	3.6ª	(Goering and Van Soest, 1975)
Clostridium butyricumCGS2	37°C pH6.5	starch hydrolysate	2.03 ^a	(Chen <i>et al.</i> , 2008)
Clostridium tyrobutyricum	37°C pH6	Cassava starch	3.2 ^a	(Jiang <i>et al.</i> , 2013)
Caldicellulosiruptor saccharolyticus	70°C pH7	Pre-treated wheat straw	3.8 a	(Panagiotopoulos <i>et al.</i> , 2010)
Caldicellulosiruptor saccharolyticus	70°C pH7	Pre-treated barely straw	nr	(de Vrije <i>et al.</i> , 2009)
Caldicellulosiruptor saccharolyticus	70°C pH7	Carrot pulp hydrolysate	2.8 a	(Claassen <i>et al.</i> , 2010)
Thermoanaerobacterium	60°C pH7	hydrolysed corn stove	2.24 ^a	(Cao <i>et al.</i> , 2009)
thermosaccharolyticumW16				
Clostridium thermocellum7072	55°C pH7.5	Corn stalk	17.8 ^a	(Cheng Xi-Yu and Liu, 2011)
Clostridium thermocellum	55°C pH6.5	delignified wood fibres	1.6 ^a	(Levin D. <i>et al.</i> , 2006)
ATCC2740				

*= Cassava starch processing wastewater (CSPW), 1 = mol H₂/molglucose,^d= mmol/g, ^e= mmol H₂/L,^g = ml/g, ^h=mmol gdw-1 h-1, ng=negligible, nr =not reported.

The highest synthesis rates are obtained using mesophilic mixed culture ranging from 221-414 $H_2/L/h$ (Morvan *et al.*, 1996;Lay, 2001;Chang Jo-Shu *et al.*, 2002).

The mechanism of organic substrate to biofuels is well-known. High energy electron acceptors are utilized to pass in to lower energetically favourable reactions if electron acceptors (nitrate, oxygen, iron (III), sulfate and CO₂) are available. Therefore, an anaerobic reaction lacking O₂/H₂O electron couple, the organic substrate reduces thermodynamically from aerobic respiration of -78.3 kJ/mol to +23.5 kJ/mol through methanogenesis. DF becomes thermodynamically unfavorable when H₂ yield start increasing which decrease pH, thus maintainace of both is vital for large scale application. Theoretically, the complete conversion of 1 mole of glucose (C₆H₁₂O₆) could produce 12 mol of H₂ as shown in the equation (a) $C_6H_{12}O_6 + 6 H_2O \rightarrow 12H_2 + 6CO_2$. So far the highest fermentative yield of H₂ 11.6 H₂/mol with 96.7% conversion efficiency is reported (Woodward et al., 2000) by combining hydrogenases from Pyrococcus furiosus and enzymes of the oxidative pentose phosphate cycle under optimized in vitro conditions.

because corresponding reaction (a) with positive ΔGo of +3.2 kJ is thermodynamically not feasible. Theoretically a conversion efficiency of 33% (4 mol H₂/mol glucose) is possible in laboratory from glucose fermentation (Logan et al., 2002). During DF hydrogen are directly generated after hydrolysis in the acetogenic and acidogenic phases. The acetogenic bacteria convert the substrate into H₂, CO₂ and organic acids i.e butyric and acetic acid (Shin et al., 2004). In acetate pathway 4 mol H₂/mol glucose and 2 mol H₂/mol glucose in butyrate pathway are simultaneously produced -i.e. $C_6H_{12}O_6 + 2H_2O \rightarrow 4H_2$ + $2CO_2$ + $2C_2H_4O_2$ and $C_6H_{12}O_6 \rightarrow 2H_2$ + $2CO_2$ + C₄H₈O₂. In dark-fermentation of mixed culture both acetic and butyric acids are produced frequently, in this case the highest H₂ yield is reported up to 2.5 mol H₂/mol glucose (Hallenbeck and Benemann, 2002). H₂ yield depends on the end products of the fermentation, 1mol H₂/mol glucose is produced when propionic acid is the end product -i.e. $C_6H_{12}O_6 \rightarrow H_2$ + CO_2 + $C_3H_6O_2$, whereas, no hydrogen is produced when lactic acid is the end product of fermentation by Lactobacillus bacterial species paracasei or Enterococcus durans, i.e. $C_6H_{12}O_6 \rightarrow 2C_3H_6O_3$.

But definitely, the complete oxidation of glucose into

H₂ and CO₂ is not possible in bacterial fermentation

In addition, lactic acid bacteria *Enterococcus durans* or *Lactobacillus paracasei* could generate toxic or inhibitory intermediates for hydrogen producing bacteria (Noike *et al.*, 2002). In short, maximum H_2 yields is link to acetate and butyrate production while low H_2 yields are connected with propionate and negligible amount or no H_2 yields when alcohols and lactic acid are generated. These finding propose to find out high acetate producing bacterial strains for bioH₂ production through DF as shown in the (Figure 3). Hydrogenases: H_2 production is carried out by metalloenzymes, namely hydrogenases and nitrogenases. In nitrogen fixation, nitrogenases discharge H_2 as a by-product whereas hydrogenases convert protons to hydrogen in a simple reaction i.e. $2H^+ + 2e^- \leftrightarrow H_2$. The reaction direction depends on reduction status of the main component interacting with enzyme. Hydrogenases are divided in to 3 main classes (1) nickel-iron ([NiFe] hydrogenases (2) irononly ([FeFe] hydrogenases and (3) metal-free hydrogenases.

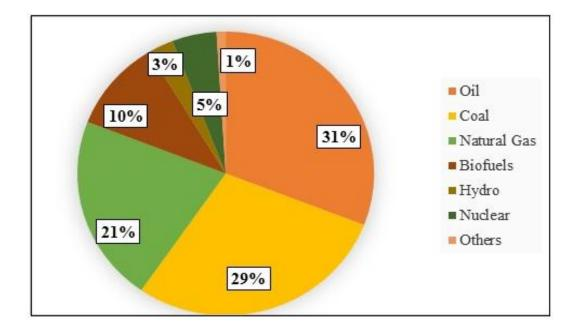


Fig. 1. The data presented here is according to the European Environment Agency and International Energy Agency (IEA) in 2013 for the total primary energy supply in the world.

The [NiFe] hydrogenases are found to catalyze both H_2 production and uptake using cytochrome *c*₃ as electron donors or acceptors, and are bound to either cytoplasm, periplasm or to cytoplasmic membrane. Likewise,3 families of Fe-hydrogenases are known namely, - soluble, cytoplasmic and monomeric Fe-hydrogenases.

They are highly sensitive to O_2 and are often reported in strict anaerobic bacteria *Megasphaera elsdenii* and *Clostridium pasteurianum*. Both types of these enzymes have nearly mutual structures, each has few Fe-S clusters and an active site with metallocluster synchronized by CO and CN ligands (Hedderich, 2004). The activity of hydrogenase is affected mainly by pH of the medium. A low activity in the cells of *Clostridium beijerinckii* are reported at a pH lower than 5.2, whereas pH 5.8 in *Clostridium acetobutylicum* and very interestingly a different growth pattern and activity in two *Bacillus* spp is recently reported in our study (Valdez-Vazquez and Poggi-Varaldo, 2009; Shah *et al.*, 2016).

The optimum pH is around 5.5 and optimal temperature is 50° C for hydrogenase activity and no much difference for other factors (Valdez-Vazquez and Poggi-Varaldo, 2009), however, the production of bioH₂ by dark fermentation could be influenced by metabolism of the applied microorganisms.

Two stage anaerobic method: Anaerobic digestion could be either single stage anaerobic digestion or two-stage anaerobic process.

The single stage anaerobic digestion is normally simple dark fermentation, while the two-stage anaerobic is divided into (a) hydrolysis/Acidogenesis and (b) acetogenesis/methanogenesis process operated in separate bioreactors.

Beside traditional biogas process for CH_4 production the two stage anaerobic digestion could yield both H_2 and CH_4 simultaneously, in this process organic rich substrate are converted to H_2 , CO_2 and fatty acids, which is then converted to CH_4 by methanogens (Benemann, 1996). To acquire profitable output bioenergy (Biohydrogen and Biomethane), the dark fermentation must be coupled to the second phase of the anaerobic digestion, this process could be ideally separated as microorganisms of both stages has significant differences in terms of nutritional needs, physiology, pH sensitivity and sensitivity to others environmental conditions. A methane gas of 270 ml/h and 119 ml/h hydrogen is reported using a two-stage anaerobic digestion system (Zhu *et al.*, 2008).

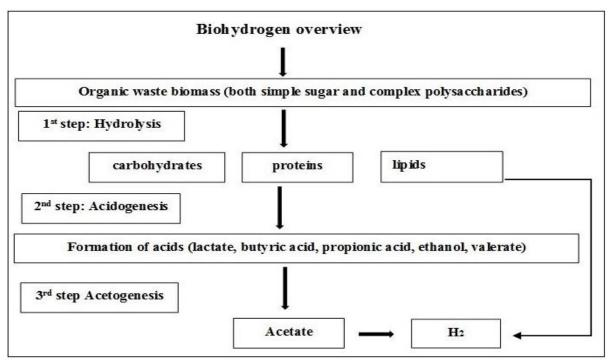


Fig. 2. Pathways and processing steps involved in the biodegradation of waste biomass for $bioH_2$ production (Ghimire *et al.*, 2015).

In future the two stage anaerobic fermentation process could be considered more feasible than others processes for $bioH_2$ and CH_4 production as shown in the (figure 4) (De Bere, 2000; Hawkes *et al.*, 2007).

Abundance and recalcitrance of lignocellulosic biomass

The demand of cheap bio-hydrogen fermentation could be meet with lignocellulosic feedstock as substrate. The main hurdle is the recalcitrant structure of lignocellulosic biomass that resist in digestion to microbial consortia and enzymatic hydrolysis. Prior fermentation it requires pre-treatment to remove the barrier lignin and inhibitors producing component (hemicellulose) from feedstock. Pretreatment also swollen surface morphology and increase enzymes accessibility to fermentable sugars and cellulosic biomass (Cui et al., 2009; Ma et al., 2011). Cellulose and sugars can be used for the production of hydrogen, ethanol, and other highvalue chemicals by using a wide range of enzymes (exoglucanase, b-glucosidase, xylanase and endoglucanase) from bacterial and fungal strains. The major challenges in pre-treatment process are demand for high energy, use of harmful chemicals

and large amount of costly enzymes for hydrolysis which rises the production cost and restricting its commercial applications significantly (Jin *et al.*, 2008; Xu *et al.*, 2008). Energy crops and organic waste biomass (soft wood, hardwood, grasses, forestry and agricultural residues) are the most favored input materials due to their high potential of H_2 yield. Solid waste is produced more than 220 billion tons approximately annually throughout world. Among the waste about 50% is organic and expected to increase up to 2.23 billion tons in 2025 (Yang *et al.*, 2015).

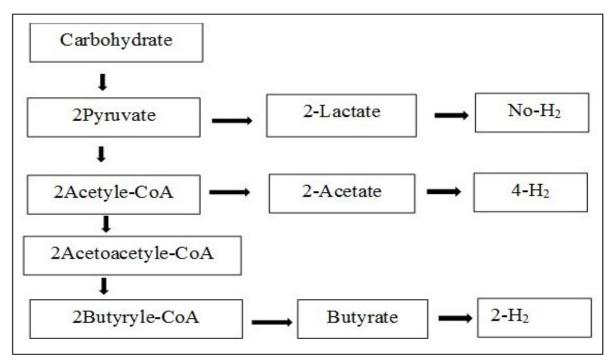


Fig. 3. H₂ yields in the metabolism of diverse group of bacteria through dark fermentation.

Plants materials compositions are difficult to hydrolyse and the biofuels production is not reported beyond 40-50% practically. The lack of efficient pretreatment method for suitable degradation is one of the major limitation in term of utilization of these biomasses in anaerobic digestion for the production of biofuels. Therefore, researchers studied multiple pre-treatment methods, aiming to increase solubilisation of complex lignocelluloses to free sugar (Azman et al., 2015). Lignocellulosic biomass consists of 40-50% cellulose, 25-30% hemicellulose and 20% lignin and other extractable components (Kumar G. et al., 2015). However, the composition of the substrate can vary significantly for lignin, hemicellulose, cellulose and other content depending on its source (Sun Ye and Cheng, 2002). Cellulose is a long chain of homo-polysaccharides composed of **B1-4**linke Dglucose units. It is bound by lignin and hemicellulose rings. Cellulose contains inter and intra hydrogen bonds plus vander-waals forces.

the surface of cellulose limit the excess of cellulases to hydrolyse in to glucose (Pérez et al., 2002). The third main component of plants materials are lignin. Lignin are the most complex hydrocarbon polymer contain three phenylpropane units (Rubin, 2008), such as guaiacyl (G), p-hydroxyphenyl (H) and sinapyl (S) units linked by C-C bonds or aryl ether bonds. The amorphous hydrophobic nature of lignin strengthens the phenylpropane units and cellulose-hemicellulose fibrils by cross-linking between them to build the lignocellulosic biomass structure recalcitrant to microbial and enzyme degradation. Lignin also exhibit glass transition at 90 and 170°C melting temperature proving as thermoplastic polymer (John and Thomas, 2008). It is well established that the most recalcitrant component of the plant biomass is lignin, thus disruption and degradation of its chemical bonds is compulsory in demand to increase the bioavailability of cellulose for enzymatic diffusion and improved activity (Van Wyk, 2001).

Hemicellulose binds lignin and cellulose and it cover

Type of Pre-treatment that promote biohydrogen production from lignocellulosic biomass Pretreatment are used to disrupt cellulose, lignin crystallinity and hemicellulose content. A wide range of pre-treatment methods have been tested, including physical, hydrothermal, chemical and biological. The best pre-treatment method must have properties like (a) require less chemical (b) maximum carbohydrate recovery (c) very limited amount of by-products (d) cost-effective for large scale application (e) applicable for different kinds of biomass feedstock's and (f) reduce the amount of enzymes required for substrate hydrolysis (Biswas *et al.*, 2015). Generally, the above mentioned properties are the key limitations of most pre-treatment methods, in viewing to these points we are briefly describing the ideal methods for the pretreatment of different biomass types.

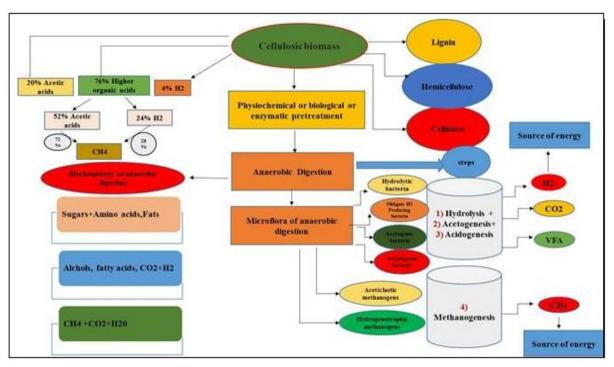


Fig. 4. The figure show process and biochemistry of anaerobic digestion and integration of two different biogas reactors for bioenergy production.

Mechanical pre-treatment

Mechanical pre-treatment makes solid particles of the feedstock coarse, increasing the specific surface area and break them down into small size particles with low water, easy implementation and a moderate energy consumption in initial pre-treatment process. A variety of mechanical pre-treatment methods -i.e piston press, high-pressure Homogenizer, bead mill, sonication and grinding are reported.

Thermal pre-treatment

Amongst the pre-treatment methods, thermal treatment is extensively used at industrial scale for pathogen removal. This treatment let down the viscosity of the digestate and solubilized organic compounds. Thermal treatment includes temperatures ranges from 100-160°C with shorter or

longer treatment time depending on limiting loss of volatile organics, solubilisation of proteins and carbohydrates.

Chemical pre-treatment

Chemical pretreatments have been extensively used to improve the biodegradability of cellulose by removing lignin and hemicellulose. Concentrated and diluted acids are involved to break the rigid structure of the lignocellulosic material. The most commonly used acid is dilute sulphuric acid (0.5-1% w/v) hydrolyzing hemicellulose portion the of lignocellulosic biomass to simple sugars minimizing the production of fermentation inhibitors during anaerobic digestion (Lenihan et al., 2010). Alkali treatment remove the lignin and left over relatively pure cellulose from agricultural waste biomass.

The most extensively used alkaline pretreatment bases are potassium hydroxide, sodium hydroxide and calcium hydroxide (Yan et al., 2015) to degrade the lignin of the feedstock and to maximize the accessibility of enzymes to cellulose (Song Zilin et al., 2014). It is tough to categorise the most suitable pretreatment method for all types of lignocellulosic biomass (Hahn-Hägerdal et al., 2006). However, the appropriate pre-treatment method should increase porosity of the substrate and minimize the development of inhibitors (Hahn-Hägerdal et al., 2006). Literature study and review on lignocellulosic chemistry (Hu and Ragauskas, 2012) makes it clear that alkaline pre-treatment can be performed at low temperatures so that very little of the saccharide fractions of cellulose is solubilized (Lin et al., 2010) which is necessary benefit for bioenergy production from energy-rich components of lignocellulose.

Sodium hydroxide, potassium hydroxide and calcium hydroxide are the most extensively studied alkali which degrade lignocellulose principally in the same manner; however, sodium hydroxide has a higher reaction rate (Gupta and Lee, 2010) compared to calcium hydroxide, but the main problem is high expenses on large scale implementation. Among the alkaline bases, calcium hydroxide is one of the inexpensive alkali for pretreatment of lignocellulosic feedstock (Kootstra *et al.*, 2009). Therefore, the researchers need to use raw materials as less expensive substrate and cost-effective chemical pretreatment method for increasing yield of biofuels production from solid waste biomass through anaerobic fermentation.

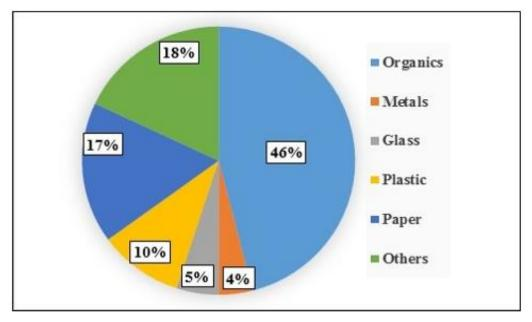


Fig. 5. The data present an estimation of annual percentage of global waste.

Biological pre-treatment

Biological pre-treatment with microbial consortia or addition of specific enzymes such as laccases, xylanases, lignin peroxidases, peptidases, endoglucanases and other hydrolases to the lignocellulosic substrate. Saccharification process is an alternative cheap method to chemical pretreatment. Biological pre-treatment can be performed by enzymatic Saccharification, composting or microaeration to obtain a maximum hydrolysis of complex substrates prior to biofuel production. A wide range of fungal strains *Pleurotus ostreatus, Trametes versicolor, Ceriporiopsis subvermispora, Phanerochaete chrysosporium* and a number of bacterial spp are reported foroxidative biodegradation of lignin from agricultural wastes to increases the enzymatic hydrolysis efficacy. Biological pretreatment consumed less energy, environmentally non-toxic and require no chemicals treatments. However, slow treatment rate, growth conditions and requirement of bulky space are the only limitations of the biological process (Cheng Chieh-Lun *et al.*, 2011).

Thermophile Anaerocellum thermophilum and other Clostridiums spp can degrade lignin (Chang Jui-Jen et al., 2008; Chang Tinghong and Yao, 2011). Brownrot fungi principally hydrolysed cellulose, while white fungi degrade both lignin and cellulose (Galbe and Zacchi. 2007). These microbes utilize their ligninolytic enzymes such as manganese peroxidase, lignin peroxidase, laccase and versatile peroxidase (Lee J et al., 2007). Stereum hirsutum (white-rot fungi) is reported with 14.5 % and 7.8 % degradation of the lignin from the wood (Lee J et al., 2007). In a 20 days of incubation, Coniochaet ligniaria fungus degrade 75 % of pepper plant residues. Similarly, Pleurotus florida degrade 45 % lignin during 60 days incubation from corn straw (Zhong et al., 2013). In a result of pre-treatment increase in bioH₂ yield is noticed. A 2% Enzyme mixtures Vicozyme L (cellulase, arabinase, hemicellulase, β-glucanase, and xylanase) increased bioH2 yield from 15.04 to 44.92 mL H2 g-1-dry poplar leaves(Cui et al., 2010). **Bacillus** amyloliquefaciens improved energy production from 0.18 to 0.78 MJ kg-1 VS equal to 333% increase (Ivanova et al., 2009). Mutual acidenzymatic pre-treatments also enhanced bioH2 yield from 37-125 LH2 kg-1VS from wheat (Nasirian et al., 2011). These studies proposed that biological treatment is economical pre-treatment method amongst the all for inexpensive biofuels productions.

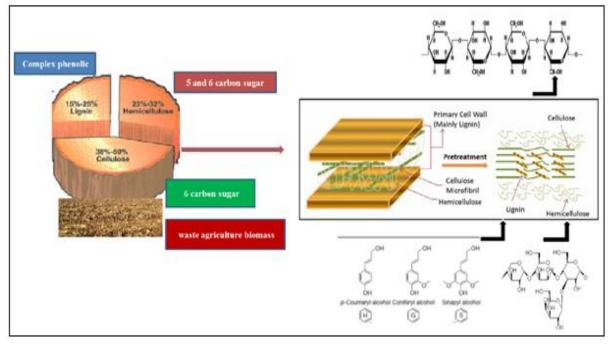


Fig. 6. Lignocellulosic biomass and pre-treatment effect.

Roadmap to improve bioH2 yield

There are several pre-treatment methods (chemical, thermal, physical and biological) that have been used for conversion of biomass to biofuels (Hahn-Hägerdal et al., 2006). However, none of the method is considered suitable to remove lignin and hemicellulose for anaerobic digestion of solid waste biomass (Lenihan et al., 2010). So far diluted acids and alkali treatments are considered methods of choice to remove lignin and to left over relatively pure cellulose from agricultural waste biomass (Kootstra et al., 2009).

One of the best process is to utilize a non-stringent dark fermentation process for various kinds of biowaste including simple sugars (xylose, arabinose, glucose) and polysaccharides polymers (starch and cellulose) to produce $bioH_2$ (Wang Yi *et al.*, 2008). Two pathways are involved in H_2 production through dark fermentation-i.e. acetate pathway or butyrate pathway. Hypothetically and theoretically, one mole of glucose can yield up to 4 moles of hydrogen through acetate pathway using pure culture. Similarly, one mole of xylose can produce 3.33 moles of hydrogen through acetate pathway and 1.67 moles by the butyrate pathway (Kongjan *et al.*, 2009).

2017

Thus quantitatively more hydrogen is expected by acetate and less by butyrate during substrate metabolism in a fermentation system (Hawkes et al., 2007). For the efficient and high yield of H_2 by dark fermentation, Enterobacter, Bacillus and anaerobic Clostridium species are the best competent microorganisms amongst heterotrophic bacteria that can be used as a pure, mixed or co-culture to produce (Ntaikou *et al.*, hvdrogen 2010). Bacillus, Enterobacter, and Clostridium are the most widely investigated hydrogen-producing bacteria species. Clostridium sp. are reported to produce hydrogen yield 2 mol H₂/mol glucose comparatively higher hydrogen yield 1 mol H₂/mol glucose of Enterobacter sp (Girbal et al., 1995; Yokoi et al., 1995). Clostridium thermocellumis reported with hydrogen yield of 1.6 mol H₂/mol glucose from lignocellulosic biomass (Levin D. et al., 2006). Similarly, Caldicellulosiruptor saccharolyticus is reported with 2.09 mol H₂/kg by from wheat straw (Ivanova et al., 2009). A slightly higher bioH₂ yield of 3.6 mol H₂/mol is observed for pure culture of Clostridium acetobutylicum from cellulose. While the highest bioH₂ yield 8.1 mol H₂/ mol cellulose is obtained using co-cultures of **Ethanoligenens** harbinense Clostridium and acetobutylicum (Yokoi et al., 2001; Wang Yi et al., 2008).

However, improvement with pure culture is difficult and require aseptic conditions, beside this mix culture can be a good option to consume different waste biomass for hydrogen yield (Li Jianzheng et al., 2007; Ntaikou et al., 2010). Although, mixed microbial cultures has some drawbacks, there are hydrogen consuming, hydrogen suppressing and non-hydrogen producing species (homoacetogens, methanogens, and lactic acid bacteria) involved in consumption of hydrogen or inhibition of hydrogen through byproducts (ethanol propionate, lactate) production (Guo et al., 2010; Ntaikou et al., 2010). Researchers used heat treatment (80-110°C for 15 min), acid/alkali pre-treatment, chemical inhibitors such as acetylene, bromoethanesulfonate and chloroform to remove non-spore-forming microorganisms like Methanogenic archaea and to left behind the hydrogen producers (Fang et al., 2006;Argun et al., 2008; Guo et al., 2010; Ntaikou et al., 2010).

studies reported high bioH₂ production compare to untreated substrates. A 126.22 and 141.29 mL H2 is produced from cornstalk after 0.6% HCl (90°C,2 h) and Trichoderma viride cellulases (50°C,72 h, pH 4.8) inoculated with heat-pre-treated anaerobic sludge (Wang Xiaoyi et al., 2007; Wang Jianlong and Wan, 2009; Wang Yu et al., 2010). In a similar study, cornstalk pre-treatment with microbial consortia for 15days produced 176 mL of H2 with aerated microbial consortium fermentation (Fan Y. et al., 2008). Similar high H₂ yield is observed in acid, alkali or enzyme pre-treated substrate -i.e. Lawn grass, Soybean straw, Poplar leaves, Sugarcane bagasse, Reed canary grass, Rice straw and Sweet sorghum bagasse with single enriched or mix consortia (Pattra et al., 2008;Cui et al., 2009; Claassen et al., 2010; Nguyen et al., 2010; Panagiotopoulos et al., 2010; Wei et al., 2010;Lakaniemi et al., 2011;Cui and Shen, 2012; Han et al., 2012). Correspondingly higher amount of H₂yield was produced from glucose and arabinose from the least producer of hydrogen (Li J. et al., 2008). A literature review showed that H₂ yield can be produced from rotten dates in sequential three stages fermentation involving facultative and strict anaerobes. It is observed that hydrogen can be produced from rotten dates by dark as well as photo fermentation and sucrose supplementation to dates enhance H₂ production (Abd-Alla et al., 2011). In another study it is also observed that dark fermentation followed by photo fermentation of sucrose increased biohydrogen production (Tao et al., 2007). Recently indigenous microflora of vegetables is also evaluated for H₂ production (Marone et al., 2014). In our study, two Bacillus sp. strains showed 61 mL of H₂ g/vs from organic fraction of municipal solid waste (OFMSW). These strains could be considered decent candidates for industrially applications (Shah et al., 2016).

Different chemical and biological pretreatment

Screening of robust strain for increasing $bioH_2$ production

H₂ productions are conceded usually at ambient temperatures with minimum energy consumption. An enormous number of microbial species like *Methylotrophs*, Cyanobacteria, *Clostridia*, rumen

bacteria, methanogenic bacteria. archaea. Escherichia coli, Enterobacter, Alcaligenes and Bacillus spp and some other mesophilic and thermophilic microbial flora has been isolated and cultivated for H₂ production (Show et al., 2012). There are several examples of different strains isolated from different kinds of sources like sludge, waste water, anaerobic digester and animals dung. Considering the isolation process, *Clostridium* species are reported from sludge under strict anaerobic conditions (Pan et al., 2008) and from heat (90°C) or alkali treated food waste (Kim et al., 2009). Similarly, Enterobacter cloacae is isolated from sugar refinery sludge (Sun Lili et al., 2015). A small number of Clostridium species from heat treated (100°C for 15 minutes) activated sludge (Wang Xiaoyi et al., 2007). Clostridium papyrosolvens from highly acidic pH (Jin et al., 2008) and Clostridium bifermentans is isolated from sludge after autoclaving at 121°C for 30 minutes (Wang CC et al., 2003). Clostridium and **Bacillus** species from municipal biosolids (Duangmanee et al., 2002) and recently three strains of Enterobacteriaceae from vegetables as an indigenous microflora without any treatment (Marone *et al.*, 2012).

Most of the literature is focusing on using both mix and pure cultures of bacteria for fermentative H₂ production using simple carbon source (glucose, xylose, maltose etc) to a wide range of complex feedstock. The list of microbial spp utilizing simple to complex microbial consortia and their H₂ yield at given conditions are enlisted in the (Table 2, 3 and 4) using dark fermentation system for H₂ production. The rate of H₂ production may vary from the same substrate fermented either by pure culture or mixed microbial consortia but in practical sense it is reported low compare to the theoretically expected levels. Mix microbial culture are reported with high H₂ yield. Bacillus sp. and Clostridium sp. mixed culture are reported with H₂ yield of 1.52 mol H2/mol sucrose. Similarly, co-culture of Rhodobacter sp. and C. butyricum were observed with highest 4.5 mol/mol glucose of H2 yields. A mixed culture of Rhodobacter sphaeroides and E. aerogenes produced 3.15 mol H2/mol glucose (Yokoi et al., 1998; Kotay and Das, 2007; Vipin Chandra and Purohit, 2008).

Beside this anaerobic sludge, pre-treated cow dung, digested sludge and municipal sludge are studied in a mesophilic condition to convert organic substrate into H2 as shown in the (Table 3).

The potential H2 producers are the facultative anaerobes such as Campylobacter, Aeromonas, Alcaligenes, Salmonella, Citrobacter, Serratia, Bacillus, Enterobacter, Klebsiella, Thermotoga, Streptococcus and aerobic Azotobacter etc listed in the (Table 3 and 4). In our recent study, a total of 120 bacterial strains were isolated from heat-treated granular sludge and only two Bacillus sp. strains were found good H₂ producers from glucose, starch and organic fraction of municipal solid waste (OFMSW) (Shah et al., 2016). Modern science needs to focus on the genetic manipulation and metabolic modification of the H₂ producing bacterial sp. and utilization of their hydrogenases activity. Presently, metabolic engineering and genetic engineering has well established tools, but very less effort is applied to bioH2 production. Numerous possibilities can be tracked in the upcoming years in efforts to overwhelm the thermodynamic/metabolic obstacles to efficient H₂ yields. In this concern, introduction of thermodynamically bearable NAD (P)H dependent hydrogenases/pathways was tested for maximizing H₂ yields (Veit et al., 2008). However, the author recommended probability of increasing the hydrogenase expression activity. So metabolic engineering can help in increasing the H₂ production by increasing cellular NAD (P) H level (Lozupone and Knight, 2007; Hallenbeck and Ghosh, 2009).

The genetic tools for probing unique H₂ producers has been exploited. Certain fascinating H₂ isolates, *Desulfitobacterium dehalogenans, Wolinella succinogenes, Novosphingobium aromaticiviorans* and *Burkholderia fungorum* were identified.

These interesting H_2 producers display distinctive characteristics, i.e. remediation of contaminated soil, degradation of chlorinated phenols, ethenes, plant root colonization and degradation of industrial wastewaters etc. plus they grow in a varied kind of environments including fresh waters, soil, marine life and can use bio-waste's as feed.

Therefore, genetic mining can further identify robust H_2 producers (Kalia Vipin C *et al.*, 2003; Kalia Vipin Chandra and Purohit, 2008).

Factors influencing H₂ production

 H_2 production by dark fermentation is a very complex process and effected by many factors such as substrate, reactor type, inoculum, nitrogen, metal ion, phosphate, pH and temperature. Here is a summary for better understanding even through with disagreements on the optimal condition for each factor about yield of H_2 production. Beside of chemical and heat pre-treatment methods a hollow fiber or vacum suction pipe is reported for enriching hydrogen-producing bacteria as an inoculum source (Liang *et al.*, 2002).

The pH is particularly a vital factor for continuous H_2 yield. As pH gets low due to high yield of H_2 concentrations, the H_2 production drop down in result of reduced substrates accumulation and change in metabolic pathways of the system. Similarly, concentration of carbon dioxide also effects H_2 synthesis (Das and Veziroğlu, 2001).

Ideally a strict anaerobic conditions are requiring, sparging N_2 gas in the reactor is necessary to limits the production of CO which inhibits hydrogenase.

A mix bacterial cultures is a good choice rather than pure for utilization of wide range of feedstock (Wang Jianlong and Wan, 2009).

In a dark fermentation, a high yield of H_2 is reported from simple substrates comparatively to complex organic wastes (Wang Jianlong and Wan, 2009).

For optimum sharing literature studies support the use of continuous stirred tank reactor (CSTR) to enhance the capability of H_2 producing bacteria (Wang Jianlong and Wan, 2009).

Among the micronutrients, high concentration of any nutrient can negatively affect the performance of H₂ producing bacteria while among the metal ions only Fe²⁺ increase H₂level (Wang Jianlong and Wan, 2009). Despite of the literature disagreement it has been established that optimum temperature is around $37-50^{\circ}C$ and pH range from 4-6 generally (Wang Jianlong and Wan, 2009).

Future perceptions and strategy for increasing H_2 production

Current industries facing problems for economical processing of solid waste (industrial, municipal, construction, agricultural or biomedical waste) for efficient biofuel production. Therefore, a proper waste management strategy for storage, transport, collection and disposal is necessary to keep the environment safe. In this respect anaerobic digestion of waste is the only better option to produce environmentally hygienic biofuels. The expertise and technologies for H₂ production are in different phases of progress. Overall, research is concentrated on operations, maintenance of costs and reduction of capital equipment as well as refining the efficacy of H₂ production technologies. Numerous studies reported efficient microbial consortia for H2 using different biomass. Metabolic pathways of microbial strains have been assessed to shifting microbial metabolism from butyrate to acetic acid for maximum H₂ yield. Recombinant DNA, cloning, Over-expression techniques has been tested for metabolic engineering and shifting carbon pathways to preferred endproducts (Levin David B et al., 2009; Levin David B and Chahine, 2010). To increase H₂ production, a large scale experimentation and collection of data is necessary to build an ideal situation for large scale bioreactor fermentation. This requires online computer based reactor to monitor critical conditions, mathematical and statistical tools. Similarly, inoculum development and culture immobilization further improve the digestion process (Singh and Rathore, 2016). Optimization of parameters for fermentation process, exclusion of hostile reactions, isolation and selection of thermophilic strains for high H₂ yield, cloning and genetic engineering of more active hydrogenases are necessary. Inhibition of H₂ consumer and boosting of H₂ producers is the real requirement for commercial scale application (Kalia Vipin Chandra and Purohit, 2008; Kotay and Das,

2008; Chong *et al.*, 2009; Dong *et al.*, 2009; Hallenbeck and Ghosh, 2009; Levin David B *et al.*, 2009; Guo *et al.*, 2010; Patel Sanjay KS *et al.*, 2010; Singh Lakhveer and Wahid, 2015; Kumar G. *et al.*, 2015).

Conclusion

The article suggest that up-to-date knowledge is required for alternative biofuels, i.e. hydrogen and methane production. Cheap lignocellulosic residues and innovative pre-treatment strategies are the primary focus. The best pre-treatment conditions that can improve hydrogen and methane production to be well identified before industrial scale. Optimization of the working conditions and continuous utilization of by-products (VFAs) could further improve H_2/CH_4 process.

Acknowledgement

This review paper did not receive any grant from the funding agencies. The author is highly appreciative to Dr. Rahim Ullah and Professor. Supervisor Dr. Romana Tabassum on reviewing the paper.

References

Abd Alla MH, Morsy FM, El Enany AWE. 2011. Hydrogen production from rotten dates by sequential three stages fermentation. International Journal of Hydrogen Energy **36**, 13518-13527.

Akutsu Y, Lee DY, Chi YZ, Li YY, Harada H, Yu HQ. 2009. Thermophilic fermentative hydrogen production from starch-wastewater with biogranules. International Journal of Hydrogen Energy **34**, 5061-5071.

Akutsu Y, Li Y, Tandukar M, Kubota K, Harada H. 2008. Effects of seed sludge on fermentative characteristics and microbial community structures in thermophilic hydrogen fermentation of starch. International Journal of Hydrogen Energy **33**, 6541-6548.

Amon T, Amon B, Kryvoruchko V, Zollitsch W, Mayer K, Gruber L. 2007. Biogas production from maize and dairy cattle manure—influence of biomass composition on the methane yield. Agriculture, Ecosystems & Environment **118**, 173-182.

Argun H, Kargi F, Kapdan IK, Oztekin R. 2008. Batch dark fermentation of powdered wheat starch to hydrogen gas: effects of the initial substrate and biomass concentrations. International Journal of Hydrogen Energy **33**, 6109-6115.

Arooj M, Han S, Kim S, Kim D, Shin H. 2008. Continuous biohydrogen production in a CSTR using starch as a substrate. International Journal of Hydrogen Energy **33**, 3289-3294.

Azman S, Khadem AF, Van Lier JB, Zeeman G, Plugge CM. 2015. Presence and role of anaerobic hydrolytic microbes in conversion of lignocellulosic biomass for biogas production. Critical Reviews in Environmental Science and Technology **45**, 2523-2564.

Bae SS, Kim TW, Lee HS, Kwon KK, Kim YJ, Kim MS, Lee JH, Kang SG. 2011. H2 production from CO, formate or starch using the hyperthermophilic archaeon, Thermococcus onnurineus. Biotechnology Letters **34**, 75-79.

Bao M, Su H, Tan T. 2012. Biohydrogen Production by Dark Fermentation of Starch Using Mixed Bacterial Cultures of *Bacillus* sp and *Brevumdimonas* sp. Energy & Fuels **26**, 5872-5878.

Benemann J. 1996. Hydrogen biotechnology: progress and prospects. Nature biotechnology **14**, 1101-1103.

Biswas R, Uellendahl H, Ahring BK. 2015. Wet explosion: a universal and efficient pretreatment process for lignocellulosic biorefineries. BioEnergy Research **8**, 1101-1116.

Cakır A, Ozmihci S, Kargi F. 2010. Comparison of bio-hydrogen production from hydrolyzed wheat starch by mesophilic and thermophilic dark fermentation. International Journal of Hydrogen Energy **35**, 13214-13218.

Cao G, Ren N, Wang A, Lee D-J, Guo W, Liu B, Feng Y, Zhao Q. 2009. Acid hydrolysis of corn stover for biohydrogen production using *Thermoanaerobacterium thermosaccharolyticum* W16. International Journal of Hydrogen Energy **34**, 7182-7188.

Cappelletti M, Bucchi G, De Sousa Mendes J, Alberini A, Fedi S, Bertin L, Frascari D. 2012. Biohydrogen production from glucose, molasses and cheese whey by suspended and attached cells of four hyperthermophilic *Thermotoga* strains. Journal of Chemical Technology & Biotechnology **87**, 1291-1301.

Chandra R, Takeuchi H, Hasegawa T. 2012. Methane production from lignocellulosic agricultural crop wastes: A review in context to second generation of biofuel production. Renewable and Sustainable Energy Reviews **16**, 1462-1476.

Chang JJ, Chou CH, Ho CY, Chen WE, Lay JJ, Huang CC. 2008. Syntrophic co-culture of aerobic Bacillus and anaerobic *Clostridium* for bio-fuels and bio-hydrogen production. International Journal of Hydrogen Energy **33**, 5137-5146.

Chang JS, Lee KS, Lin PJ. 2002. Biohydrogen production with fixed-bed bioreactors. International Journal of Hydrogen Energy **27**, 1167-1174.

Chang T, Yao S. 2011. Thermophilic, lignocellulolytic bacteria for ethanol production: current state and perspectives. Applied microbiology and biotechnology **92**, 13-27.

Chen S, Lee K, Lo Y, Chen W, Wu J, Lin C, Chang J. 2008. Batch and continuous biohydrogen production from starch hydrolysate by *Clostridium* species. International Journal of Hydrogen Energy **33**, 1803-1812.

Cheng CL, Lo YC, Lee KS, Lee DJ, Lin CY, Chang JS. 2011. Biohydrogen production from lignocellulosic feedstock. Bioresource Technology 102, 8514-8523.

Cheng XY, Liu CZ. 2011. Hydrogen production via thermophilic fermentation of cornstalk by Clostridium thermocellum. Energy & Fuels **25**, 1714-1720.

Chittibabu G, Nath K, Das D. 2006. Feasibility studies on the fermentative hydrogen production by recombinant *Escherichia* coli BL-21. Process Biochemistry 41, 682-688.

Chong M-L, Sabaratnam V, Shirai Y, Hassan MA. 2009. Biohydrogen production from biomass and industrial wastes by dark fermentation. International Journal of Hydrogen Energy **34**, 3277-3287.

Claassen PA, de Vrije T, Koukios E, van Niel E, Eroglu I, Modigell M, Friedl A, Wukovits W, Ahrer W. 2010. Non-thermal production of pure hydrogen from biomass: Hyvolution. Journal of Cleaner Production **18**, S4-S8.

Cui M, Shen J. 2012. Effects of acid and alkaline pretreatments on the biohydrogen production from grass by anaerobic dark fermentation. International Journal of Hydrogen Energy **37**, 1120-1124.

Cui M, Yuan Z, Zhi X, Shen J. 2009. Optimization of biohydrogen production from beer lees using anaerobic mixed bacteria. International Journal of Hydrogen Energy **34**, 7971-7978.

Cui M, Yuan Z, Zhi X, Wei L, Shen J. 2010. Biohydrogen production from poplar leaves pretreated by different methods using anaerobic mixed bacteria. International Journal of Hydrogen Energy **35**, 4041-4047.

Das D, Veziro, Lu TN. 2001. Hydrogen production by biological processes: a survey of literature. International Journal of Hydrogen Energy **26**, 13-28.

Datar R, Huang J, Maness P-C, Mohagheghi A, Czernik S, Chornet E. 2007. Hydrogen production from the fermentation of corn stover biomass pretreated with a steam-explosion process. International Journal of Hydrogen Energy **32**, 932-939.

Davila-Vazquez G, Alatriste-Mondragón F, de León-Rodríguez A, Razo-Flores E. 2008. Fermentative hydrogen production in batch experiments using lactose, cheese whey and glucose: influence of initial substrate concentration and pH. International Journal of Hydrogen Energy **33**, 4989-4997. **De Bere L**. 2000. Anaerobic digestion of solid waste: state-of-the-art. Water science and technology **41**, 283-290.

De Vrije T, Bakker RR, Budde MAW, Lai MH, Mars AE, Claassen PAM. 2009. Efficient hydrogen production from the lignocellulosic energy crop Miscanthus by the extreme thermophilic bacteria *Caldicellulosiruptor saccharolyticus* and *Thermotoga neapolitana*. Biotechnology for Biofuels **2**, 12.

Deublein D, Steinhauser A. 2011. Biogas from waste and renewable resources: an introduction. John Wiley & Sons.

Doi T, Matsumoto H, Abe J, Morita S. 2009. Feasibility study on the application of rhizosphere microflora of rice for the biohydrogen production from wasted bread. International Journal of Hydrogen Energy **34**, 1735-1743.

Dong L, Zhenhong Y, Yongming S, Xiaoying K, Yu Z. 2009. Hydrogen production characteristics of the organic fraction of municipal solid wastes by anaerobic mixed culture fermentation. International Journal of Hydrogen Energy **34**, 812-820.

Duangmanee T, Padmasiri S, Simmons J, Raskin L, Sung S. 2002. Hydrogen production by anaerobic microbial communities exposed to repeated heat treatments. Proceedings of the Water Environment Federation **2002**, 823-841.

Fan YT, Zhang YH, Zhang SF, Hou HW, Ren B-Z. 2006. Efficient conversion of wheat straw wastes into biohydrogen gas by cow dung compost. Bioresource Technology **97**, 500-505.

Fan Y, Xing Y, Ma H, Pan C, Hou H. 2008. Enhanced cellulose-hydrogen production from corn stalk by lesser panda manure. International Journal of Hydrogen Energy **33**, 6058-6065.

Fang H, Li C, Zhang T. 2006. Acidophilic biohydrogen production from rice slurry. International Journal of Hydrogen Energy **31**, 683-692. Ferchichi M, Crabbe E, Hintz W, Gil GH, Almadidy A. 2005. Influence of culture parameters on biological hydrogen production by *Clostridium saccharoperbutylacetonicum* ATCC 27021. World Journal of Microbiology and Biotechnology **21**, 855-862.

FM Braga A, Júnior NF, Antônio D, Zaiat M. 2016. Thermophilic biohydrogen production using a UASB reactor: performance during long-term operation. Journal of Chemical Technology and Biotechnology **91**, 967-976.

Galbe M, Zacchi G. 2007. Pretreatment of lignocellulosic materials for efficient bioethanol production. Pages 41-65. Biofuels, Springer.

Gerardi M. 2003. The microbiology of anaerobic digesters. Wastewater Microbiology Series. A John Wiley & Sons. Inc., New Jersey. USA.

Ghimire A, Frunzo L, Pirozzi F, Trably E, Escudie R, Lens PN, Esposito G. 2015. A review on dark fermentative biohydrogen production from organic biomass: process parameters and use of byproducts. Applied Energy 144, 73-95.

Girbal L, Croux C, Vasconcelos I, Soucaille P. 1995. Regulation of metabolic shifts in *Clostridium acetobutylicum* ATCC 824. FEMS Microbiology Reviews **17**, 287-297.

Goering H, Van Soest P. 1975. Forage fibre analysis. Washington: US Department of Agriculture. Agricultural Research Service.

Guo XM, Trably E, Latrille E, Carrère H, Steyer JP. 2010. Hydrogen production from agricultural waste by dark fermentation: a review. International Journal of Hydrogen Energy **35**, 10660-10673.

Gupta R, Lee Y. 2010. Pretreatment of corn stover and hybrid poplar by sodium hydroxide and hydrogen peroxide. Biotechnology progress **26**, 1180-1186. Hahn-Hägerdal B, Galbe M, Gorwa-Grauslund MF, Lidén G, Zacchi G. 2006. Bio-ethanol–the fuel of tomorrow from the residues of today. Trends in biotechnology **24**, 549-556.

Hallenbeck PC, Benemann JR. 2002. Biological hydrogen production; fundamentals and limiting processes. International Journal of Hydrogen Energy 27, 1185-1193.

Hallenbeck PC, Ghosh D. 2009. Advances in fermentative biohydrogen production: the way forward? Trends in biotechnology **27**, 287-297.

Han H, Wei L, Liu B, Yang H, Shen J. 2012. Optimization of biohydrogen production from soybean straw using anaerobic mixed bacteria. International Journal of Hydrogen Energy **37**, 13200-13208.

Hawkes FR, Hussy I, Kyazze G, Dinsdale R, Hawkes DL. 2007. Continuous dark fermentative hydrogen production by mesophilic microflora: principles and progress. International Journal of Hydrogen Energy **32**, 172-184.

Hedderich R. 2004. Energy-converting [NiFe] hydrogenases from archaea and extremophiles: ancestors of complex I. Journal of bioenergetics and biomembranes **36**, 65-75.

Hu F, Ragauskas A. 2012. Pretreatment and lignocellulosic chemistry. BioEnergy Research 5, 1043-1066.

Ivanova G, Rákhely G, Kovács KL. 2009. Thermophilic biohydrogen production from energy plants by *Caldicellulosiruptor saccharolyticus* and comparison with related studies. International Journal of Hydrogen Energy **34**, 3659-3670.

Jiang L, Zhu L, Xu X, Lin M, Li Y, Li X, Cui H, Huang H. 2013. Bioproduction of hydrogen by simultaneous saccharification and fermentation of cassava starch with 2-deoxyglucose-resistant mutant strains of *Clostridium tyrobutyricum*. International Journal of Hydrogen Energy **38**, 6349-6356. **Jin X, XU H, SHEN L, HE B.** 2008. Hydrogen Production from Anaerobic Fermentation by *Clostridium papyrosolvens*. Chinese Journal of Applied and Environmental Biology **14**, 104.

John MJ, Thomas S. 2008. Biofibres and biocomposites. Carbohydrate polymers 71, 343-364.

Kalia VC, Lal S, Ghai R, Mandal M, Chauhan A. 2003. Mining genomic databases to identify novel hydrogen producers. Trends in biotechnology **21**, 152-156.

Kalia VC, Purohit HJ. 2008. Microbial diversity and genomics in aid of bioenergy. Journal of industrial microbiology & biotechnology **35**, 403-419.

Kanai T, Imanaka H, Nakajima A, Uwamori K, Omori Y, Fukui T, Atomi H, Imanaka T. 2005. Continuous hydrogen production by the hyperthermophilic archaeon, *Thermococcus kodakaraensis* KOD1. Journal of Biotechnology **116**, 271-282.

Kapdan IK, Kargi F. 2006. Bio-hydrogen production from waste materials. Enzyme and microbial technology **38**, 569-582.

Karlsson A, Vallin L, Ejlertsson J. 2008. Effects of temperature, hydraulic retention time and hydrogen extraction rate on hydrogen production from the fermentation of food industry residues and manure. International Journal of Hydrogen Energy **33**, 953-962.

Kim DH, Kim SH, Shin HS. 2009. Hydrogen fermentation of food waste without inoculum addition. Enzyme and microbial technology **45**, 181-187.

Kongjan P, Min B, Angelidaki I. 2009. Biohydrogen production from xylose at extreme thermophilic temperatures (70°C) by mixed culture fermentation. Water Research **43**, 1414-1424.

Kootstra AMJ, Beeftink HH, Scott EL, Sanders JP. 2009. Comparison of dilute mineral and organic acid pretreatment for enzymatic hydrolysis of wheat straw. Biochemical Engineering Journal **46**, 126-131.

Kotay SM, Das D. 2007. Microbial hydrogen production with *Bacillus coagulans* IIT-BT S1 isolated from anaerobic sewage sludge. Bioresource Technology **98**, 1183-1190.

Kumar A, Jain S, Sharma C, Joshi A, Kalia V. 1995. Increased H2 production by immobilized microorganisms. World Journal of Microbiology and Biotechnology **11**, 156-159.

Kumar G, Bakonyi P, Periyasamy S, Kim SH, Nemestóthy N, Bélafi-Bakó K. 2015. Lignocellulose biohydrogen: Practical challenges and recent progress. Renewable and Sustainable Energy Reviews 44, 728-737.

Kumar N, Das D. 2000. Enhancement of hydrogen production by *Enterobacter cloacae* IIT-BT 08. Process Biochemistry **35**, 589-593.

Kumar N, Ghosh A, Das D. 2001. Redirection of biochemical pathways for the enhancement of H2 production by Enterobacter cloacae. Biotechnology Letters **23**, 537-541.

Lakaniemi AM, Koskinen PEP, Nevatalo LM, Kaksonen AH, Puhakka JA. 2011. Biogenic hydrogen and methane production from reed canary grass. Biomass and Bioenergy **35**, 773-780.

Laurinavichene TV, Belokopytov BF, Laurinavichius KS, Tekucheva DN, Seibert M, Tsygankov AA. 2010. Towards the integration of dark-and photo-fermentative waste treatment. 3. Potato as substrate for sequential dark fermentation and light-driven H 2 production. International Journal of Hydrogen Energy **35**, 8536-8543.

Lay JJ. 2001. Biohydrogen generation by mesophilic anaerobic fermentation of microcrystalline cellulose. Biotechnology and Bioengineering **74**, 280-287.

Lee J, Gwak K, Park J, Park M, Choi D, Kwon M, Choi I. 2007. Biological pretreatment of softwood *Pinus densiflora* by three white rot fungi. Journal of Microbiology-Seoul **45**, 485.

Lee KS, Hsu YF, Lo YC, Lin PJ, Lin CY, Chang JS. 2008. Exploring optimal environmental factors for fermentative hydrogen production from starch using mixed anaerobic microflora. International Journal of Hydrogen Energy **33**, 1565-1572.

Lenihan P, Orozco A, O'neill E, Ahmad M, Rooney D, Walker G. 2010. Dilute acid hydrolysis of lignocellulosic biomass. Chemical Engineering Journal **156**, 395-403.

Levin D, Islam R, Cicek N, Sparling R. 2006. Hydrogen production by *Clostridium thermocellum* 27405 from cellulosic biomass substrates. International Journal of Hydrogen Energy **31**, 1496-1503.

Levin DB, Carere CR, Cicek N, Sparling R. 2009. Challenges for biohydrogen production via direct lignocellulose fermentation. International Journal of Hydrogen Energy **34**, 7390-7403.

Levin DB, Chahine R. 2010. Challenges for renewable hydrogen production from biomass. International Journal of Hydrogen Energy **35**, 4962-4969.

Li D, Chen H. 2007. Biological hydrogen production from steam-exploded straw by simultaneous saccharification and fermentation. International Journal of Hydrogen Energy **32**, 1742-1748.

Li J, Li B, Zhu G, Ren N, Bo L, He J. 2007. Hydrogen production from diluted molasses by anaerobic hydrogen producing bacteria in an anaerobic baffled reactor (ABR). International Journal of Hydrogen Energy **32**, 3274-3283.

Li J, Ren N, Li B, Qin Z, He J. 2008. Anaerobic biohydrogen production from monosaccharides by a mixed microbial community culture. Bioresource Technology **99**, 6528-6537.

Liang TM, Cheng SS, Wu KL. 2002. Behavioral study on hydrogen fermentation reactor installed with silicone rubber membrane. International Journal of Hydrogen Energy **27**, 1157-1165.

Lin Z, Huang H, Zhang H, Zhang L, Yan L, Chen J. 2010. Ball milling pretreatment of corn stover for enhancing the efficiency of enzymatic hydrolysis. Applied Biochemistry and Biotechnology 162, 1872-1880.

Logan BE, Oh SE, Kim IS, Van Ginkel S. 2002. Biological hydrogen production measured in batch anaerobic respirometers. Environmental science & technology **36**, 2530-2535.

Lozupone CA, Knight R. 2007. Global patterns in bacterial diversity. Proceedings of the National Academy of Sciences **104**, 11436-11440.

Ma S, Wang H, Wang Y, Bu H, Bai J. 2011. Biohydrogen production from cornstalk wastes by orthogonal design method. Renewable Energy **36**, 709-713.

Marone A, Izzo G, Mentuccia L, Massini G, Paganin P, Rosa S, Varrone C, Signorini A. 2014. Vegetable waste as substrate and source of suitable microflora for bio-hydrogen production. Renewable Energy **68**, 6-13.

Marone A, Massini G, Patriarca C, Signorini A, Varrone C, Izzo G. 2012. Hydrogen production from vegetable waste by bioaugmentation of indigenous fermentative communities. International Journal of Hydrogen Energy **37**, 5612-5622.

Mars AE, Veuskens T, Budde MAW, van Doeveren PFNM, Lips SJ, Bakker RR, de Vrije T, Claassen PAM. 2010. Biohydrogen production from untreated and hydrolyzed potato steam peels by the extreme thermophiles *Caldicellulosiruptor saccharolyticus* and *Thermotoga neapolitana*. International Journal of Hydrogen Energy **35**, 7730-7737.

Masset J, Hiligsmann S, Hamilton C, Beckers L, Franck F, Thonart P. 2010. Effect of pH on glucose and starch fermentation in batch and sequenced-batch mode with a recently isolated strain of hydrogen-producing *Clostridium butyricum* CWBI1009. International Journal of Hydrogen Energy **35**, 3371-3378.

Mathews J, Li Q, Wang G. 2010. Characterization of hydrogen production by engineered *Escherichia coli* strains using rich defined media. Biotechnology and Bioprocess Engineering **15**, 686-695.

Mathews J, Wang G. 2009. Metabolic pathway engineering for enhanced biohydrogen production. International Journal of Hydrogen Energy **34**, 7404-7416.

Momirlan M, Veziroglu T. 2002. Current status of hydrogen energy. Renewable and Sustainable Energy Reviews **6**, 141-179.

Morvan B, Bonnemoy F, Fonty G, Gouet P. 1996. Quantitative determination of H2-utilizing acetogenic and sulfate-reducing bacteria and methanogenic archaea from digestive tract of different mammals. Current microbiology **32**, 129-133.

Nakićenović N, Grübler A, McDonald A. 1998. Global energy perspectives. Cambridge University Press Cambridge.

Nasirian N, Almassi M, Minaei S, Widmann R. 2011. Development of a method for biohydrogen production from wheat straw by dark fermentation. International Journal of Hydrogen Energy **36**, 411-420.

Nath K, Das D. 2004. Improvement of fermentative hydrogen production: various approaches. Applied microbiology and biotechnology **65**, 520-529.

Nguyen TAD, Kim KR, Kim MS, Sim SJ. 2010. Thermophilic hydrogen fermentation from Korean rice straw by *Thermotoga neapolitana*. International Journal of Hydrogen Energy **35**, 13392-13398.

Noike T, Takabatake H, Mizuno O, Ohba M. 2002. Inhibition of hydrogen fermentation of organic wastes by lactic acid bacteria. International Journal of Hydrogen Energy **27**, 1367-1371.

Ntaikou I, Antonopoulou G, Lyberatos G. 2010. Biohydrogen production from biomass and wastes via dark fermentation: a review. Waste and Biomass Valorization **1**, 21-39.

Oh YK, Seol EH, Kim MS, Park S. 2004. Photoproduction of hydrogen from acetate by a chemoheterotrophic bacterium *Rhodopseudomonas palustris* P4. International Journal of Hydrogen Energy **29**, 1115-1121.

Oh Y. 2003. Fermentative biohydrogen production by a new chemoheterotrophic bacterium *Citrobacter* sp. Y19. International Journal of Hydrogen Energy **28**, 1353-1359.

Pan CM, Fan YT, Zhao P, Hou HW. 2008. Fermentative hydrogen production by the newly isolated *Clostridium beijerinckii* Fanp3. International Journal of Hydrogen Energy **33**, 5383-5391.

Panagiotopoulos I, Bakker R, De Vrije T, Koukios E, Claassen P. 2010. Pretreatment of sweet sorghum bagasse for hydrogen production by *Caldicellulosiruptor saccharolyticus*. International Journal of Hydrogen Energy **35**, 7738-7747.

Parawira W. 2012. Enzyme research and applications in biotechnological intensification of biogas production. Critical reviews in biotechnology **32**, 172-186.

Patel SK, Purohit HJ, Kalia VC. 2010. Dark fermentative hydrogen production by defined mixed microbial cultures immobilized on ligno-cellulosic waste materials. International Journal of Hydrogen Energy **35**, 10674-10681.

Patel SKS, Kumar P, Mehariya S, Purohit HJ, Lee JK, Kalia VC. 2014. Enhancement in hydrogen production by co-cultures of *Bacillus* and *Enterobacter*. International Journal of Hydrogen Energy **39**, 14663-14668.

Patel SKS, Singh M, Kalia VC. 2011. Hydrogen and Polyhydroxybutyrate Producing Abilities of Bacillus spp. From Glucose in Two Stage System. Indian Journal of Microbiology **51**, 418-423.

Pattra S, Sangyoka S, Boonmee M, Reungsang A. 2008. Bio-hydrogen production from the fermentation of sugarcane bagasse hydrolysate by *Clostridium butyricum*. International Journal of Hydrogen Energy **33**, 5256-5265. **Perego P, Fabiano B, Ponzano G, Palazzi E.** 1998. Experimental study of hydrogen kinetics from agroindustrial by-product: optimal conditions for production and fuel cell feeding. Bioprocess Engineering **19**, 205-211.

Pérez-Lombard L, Ortiz J, Pout C. 2008. A review on buildings energy consumption information. Energy and buildings **40**, 394-398.

Pérez J, Munoz-Dorado J, de la Rubia T, Martinez J. 2002. Biodegradation and biological treatments of cellulose, hemicellulose and lignin: an overview. International Microbiology **5**, 53-63.

Rachman MA, Furutani Y, Nakashimada Y, Kakizono T, Nishio N. 1997. Enhanced hydrogen production in altered mixed acid fermentation of glucose by Enterobacter aerogenes. Journal of fermentation and bioengineering **83**, 358-363.

Rubin EM. 2008. Genomics of cellulosic biofuels. Nature **454**, 841-845.

Saidur R, Abdelaziz E, Demirbas A, Hossain M, Mekhilef S. 2011. A review on biomass as a fuel for boilers. Renewable and Sustainable Energy Reviews 15, 2262-2289.

Shah A, Favaro L, Alibardi L, Cagnin L, Sandon A, Cossu R, Casella S, Basaglia M. 2016. Bacillus sp. strains to produce bio-hydrogen from the organic fraction of municipal solid waste. Applied Energy **176**, 116-124.

Shin HS, Youn JH, Kim SH. 2004. Hydrogen production from food waste in anaerobic mesophilic and thermophilic acidogenesis. International Journal of Hydrogen Energy **29**, 1355-1363.

Show K, Lee D, Tay J, Lin C, Chang J. 2012. Biohydrogen production: current perspectives and the way forward. International Journal of Hydrogen Energy **37**, 15616-15631.

Singh A, Rathore D. 2016. Biohydrogen Production: Sustainability of Current Technology and Future Perspective: Springer.

Singh L, Wahid ZA. 2015. Methods for enhancing bio-hydrogen production from biological process: A review. Journal of Industrial and Engineering Chemistry **21**, 70-80.

Sinha P, Pandey A. 2014. Biohydrogen production from various feedstocks by *Bacillus firmus* NMBL-03. International Journal of Hydrogen Energy **39**, 7518-7525.

Song ZX, Li WW, Li XH, Dai Y, Peng XX, Fan YT, Hou HW. 2013. Isolation and characterization of a new hydrogen-producing strain *Bacillus* sp. FS2011. International Journal of Hydrogen Energy **38**, 3206-3212.

Song Z, Liu X, Yan Z, Yuan Y, Liao Y. 2014. Comparison of seven chemical pretreatments of corn straw for improving methane yield by anaerobic digestion. PloS one **9**, e93801.

Stamatelatou K, Antonopoulou G, Lyberatos G, Luque R, Campelo J, Clark J. 2011. Production of biogas via anaerobic digestion. Handbook of biofuels production: processes and technologies, 266-304.

Sun L, Huang A, Gu W, Ma Y, Zhu D, Wang G. 2015. Hydrogen production by Enterobacter cloacae isolated from sugar refinery sludge. International Journal of Hydrogen Energy **40**, 1402-1407.

Sun Y, Cheng J. 2002. Hydrolysis of lignocellulosic materials for ethanol production: a review. Bioresource Technology **83**, 1-11.

Taguchi F, Yamada K, Hasegawa K, Taki-Saito T, Hara K. 1996. Continuous hydrogen production by *Clostridium* sp. strain no. 2 from cellulose hydrolysate in an aqueous two-phase system. Journal of fermentation and bioengineering **82**, 80-83.

Taherzadeh MJ, Karimi K. 2008. Pretreatment of lignocellulosic wastes to improve ethanol and biogas production: a review. International journal of molecular sciences **9**, 1621-1651.

Tao Y, Chen Y, Wu Y, He Y, Zhou Z. 2007. High hydrogen yield from a two-step process of dark-and photo-fermentation of sucrose. International Journal of Hydrogen Energy **32**, 200-206.

Thauer RK, Kaster A-K, Seedorf H, Buckel W, Hedderich R. 2008. Methanogenic archaea: ecologically relevant differences in energy conservation. Nature Reviews Microbiology **6**, 579-591.

Ueno Y, Otsuka S, Morimoto M. 1996. Hydrogen production from industrial wastewater by anaerobic microflora in chemostat culture. Journal of fermentation and bioengineering **82**, 194-197.

Valdez-Vazquez I, Poggi-Varaldo HM. 2009. Hydrogen production by fermentative consortia. Renewable and Sustainable Energy Reviews 13, 1000-1013.

Van Niel E, Budde M, De Haas G, Van der Wal F, Claassen P, Stams A. 2002. Distinctive properties of high hydrogen producing extreme thermophiles, *Caldicellulosiruptor saccharolyticus* and *Thermotoga elfii*. International Journal of Hydrogen Energy **27**, 1391-1398.

Van Wyk JP. 2001. Biotechnology and the utilization of biowaste as a resource for bioproduct development. Trends in biotechnology **19**, 172-177.

Veit A, Akhtar MK, Mizutani T, Jones PR. 2008. Constructing and testing the thermodynamic limits of synthetic NAD (P) H: H2 pathways. Microbial biotechnology **1**, 382-394.

Venetsaneas N, Antonopoulou G, Stamatelatou K, Kornaros M, Lyberatos G. 2009. Using cheese whey for hydrogen and methane generation in a two-stage continuous process with alternative pH controlling approaches. Bioresource Technology **100**, 3713-3717.

Wang C, Chang C, Chu C, Lee D, Chang B-V, Liao C. 2003. Producing hydrogen from wastewater sludge by *Clostridium bifermentans*. Journal of Biotechnology **102**, 83-92. Wang J, Wan W. 2009. Factors influencing fermentative hydrogen production: a review. International Journal of Hydrogen Energy **34**, 799-811.

Wang Q, Kuninobu M, Ogawa HI, Kato Y. 1999. Degradation of volatile fatty acids in highly efficient anaerobic digestion. Biomass and bioenergy **16**, 407-416.

Wang X, Hoefel D, Saint C, Monis P, Jin B. 2007. The isolation and microbial community analysis of hydrogen producing bacteria from activated sludge. Journal of applied microbiology **103**, 1415-1423.

Wang Y, Wang H, Feng X, Wang X, Huang J. 2010. Biohydrogen production from cornstalk wastes by anaerobic fermentation with activated sludge. International Journal of Hydrogen Energy **35**, 3092-3099.

Wang Y, Zhao QB, Mu Y, Yu HQ, Harada H, Li YY. 2008. Biohydrogen production with mixed anaerobic cultures in the presence of highconcentration acetate. International Journal of Hydrogen Energy **33**, 1164-1171.

Wei J, Liu ZT, Zhang X. 2010. Biohydrogen production from starch wastewater and application in fuel cell. International Journal of Hydrogen Energy **35**, 2949-2952.

Weiland P. 2006. Biomass digestion in agriculture: a successful pathway for the energy production and waste treatment in Germany. Engineering in Life Sciences **6**, 302-309.

Woodward J, Orr M, Cordray K, Greenbaum E. 2000. Biotechnology: enzymatic production of biohydrogen. Nature **405**, 1014-1015.

Xing Y, Li Z, Fan Y, Hou H. 2010. Biohydrogen production from dairy manures with acidification pretreatment by anaerobic fermentation. Environmental Science and Pollution Research 17, 392-399. **Xu L, Ren N, Wang X, Jia Y**. 2008. Biohydrogen production by *Ethanoligenens harbinense* B49: Nutrient optimization. International Journal of Hydrogen Energy **33**, 6962-6967.

Yan Z, Li J, Chang S, Cui T, Jiang Y, Yu M, Zhang L, Zhao G, Qi P, Li S. 2015. Lignin relocation contributed to the alkaline pretreatment efficiency of sweet sorghum bagasse. Fuel **158**, 152-158.

Yang X, Choi HS, Park C, Kim SW. 2015. Current states and prospects of organic waste utilization for biorefineries. Renewable and Sustainable Energy Reviews **49**, 335-349.

Yokoi H, Ohkawara T, Hirose J, Hayashi S, Takasaki Y. 1995. Characteristics of hydrogen production by aciduric *Enterobacter aerogenes* strain HO-39. Journal of fermentation and bioengineering **80**, 571-574.

Yokoi H, Saitsu A, Uchida H, Hirose J, Hayashi S, Takasaki Y. 2001. Microbial hydrogen production from sweet potato starch residue. Journal of Bioscience and Bioengineering **91**, 58-63.

Yokoi H, Tokushige T, Hirose J, Hayashi S, Takasaki Y. 1998. H2 production from starch by a mixed culture of Clostridium butyricum and Enterobacter aerogenes. Biotechnology Letters **20**, 143-147.

Zhang ML, Fan YT, Xing Y, Pan C-M, Zhang GS, Lay JJ. 2007. Enhanced biohydrogen production from cornstalk wastes with acidification pretreatment by mixed anaerobic cultures. Biomass and Bioenergy **31**, 250-254.

Zhang Y, Liu G, Shen J. 2005. Hydrogen production in batch culture of mixed bacteria with sucrose under different iron concentrations. International Journal of Hydrogen Energy **30**, 855-860.

Zhong W, Zhang Z, Qiao W, Fu P, Liu M. 2013. Comparison of Chemical and Biological Pretreatment of Corn Straw for Biogas Production by Anaerobic Digestion (Retraction of vol 36, pg 1875, 2011). Renewable Energy **51**, 518-518.

Zhu H, Béland M. 2006. Evaluation of alternative methods of preparing hydrogen producing seeds from digested wastewater sludge. International Journal of Hydrogen Energy **31**, 1980-1988. Zhu H, Stadnyk A, Béland M, Seto P. 2008. Coproduction of hydrogen and methane from potato waste using a two-stage anaerobic digestion process. Bioresource Technology **99**, 5078-5084.