

DPEN ACCESS

Effects of mining effluent contaminated soil treated with fertilizers on growth parameters, chlorophyll and proximate composition of *Cucurbita pepo* vegetable

Osuocha Kelechi Uzoma^{1*}, Akubugwo Emmanuel Iroha¹, Chinyere Godwin Chinyere¹, Ezekwe Ahamefula Sunday¹, Duru Majesty Kelechukwu¹, Nwaogu Linus Ahuwaraeze²

¹Department of Biochemistry Abia State University Uturu, Abia State Nigeria ²Department of Biochemistry Federal University of Technology, Owerri. Imo State Nigeria

Article published on September 09, 2013

Key words: Mining effluent, Cucurbita pepo, contaminated.

Abstract

The present study evaluated the effect of mining effluent contaminated soil treated with fertilizers on growth parameters, chlorophyll content and proximate composition of *Cucurbita pepo*. Effluents of Crush rock, Crush stone and Ezza quarry sites in Ishiagu, Ebonyi State Nigeria were used for the study. Soil samples including the control were treated with urea fertilizer (sample E), NPK 20.10.10 (sample F), while sample D was without fertilizer. Results showed that plants treated with urea fertilizer showed significant increase (p<0.05) in all the parameters evaluated when compared with other treatments and are in the order E>F>D. Results suggest that mining effluent impacted negatively on growth, chlorophyll and proximate composition of *Cucurbita pepo* vegetable.

*Corresponding Author: Osuocha Kelechi Uzoma 🖂 osuochak@gmail.com

Introduction

The introduction of harmful substances into the environment has been shown to have many adverse effects on human health, agricultural productivity and natural ecosystem (Gabriella and Anton, 2005). Soil is one of the repositories for anthropogenic wastes. When agricultural soils are polluted, these metals are taken up by plants and consequently accumulate in their tissues (Trueby, 2003).The implication associated with heavy metal contamination is of great concern particularly in agricultural production system.

Plants as essential components of the ecosystem and agrosystems represent the first component of the terrestrial food chain due to their capacity of toxic metal accumulation when they grow on soils polluted with such metals (Mohammad *et al.*, 2011). Heavy metal toxicity is one of the major abiotic stresses leading to hazardous effects in plants. The sensitivity of plants to heavy metals depends on the interrelated network of physiological and molecular mechanisms such as: (i) uptake and accumulation of metals through binding to extracellular exudates and cell wall constituents. (ii) Efflux of heavy metals from cytoplasm to extranuclear compartments including vacuoles (Mohammad *et al.*, 2011).

The common consequences of heavy metal toxicity is the excessive accumulation of Reactive Oxygen Species (ROS) and Methylglyoxal (MG), both of which can cause peroxidation of lipids, oxidation of protein, inactivation of enzymes, DNA damage or interaction with other vital constituents of plant cell. Heavy metals through their actions disturb plant metabolism, affecting respiration, photosynthesis, stomata opening and plant growth (Ana-Irina *et al.*, 2008). Vegetables constitute an important part of human diet and are rich sources of vitamins, minerals, trace element, and fibre and also have antioxidant activities. *Cucurbita pepo* belongs to the family of *Cucurbitaceae* and is an important vegetable in the South-East due to its nutritional composition. Ezeh and Chukwu (2011) reported that over the years there has been a noticeable increase in the activities of quarry mining companies in ishiagu and wastes generated are carelessly discharged into the surrounding environment which may contaminate these farms.

This is important especially in Ishiagu because the inhabitants are essentially farmers and large quantities of crops and vegetables are produced not only for local consumption but also for food supplies to other parts of Nigeria. Obiekezie et al.,(2006) reported that Ishiagu has remained a metal mining community for over 30 years with its attendant problems unaddressed. These mining activities generate soils and effluents with extremely high concentration of heavy metals that might have adverse effect on ecosystem and human health. The aim of the present study therefore, is to evaluate the effects of mining effluent contaminated soil treated with fertilizers on growth, total chlorophyll and proximate composition of Cucurbita pepo grown in the soil.

Material and methods

Study area

The study was carried out with mining effluent contaminated soil samples from Ishiagu in Ivo Local Government area of Ebonyi State, South-East Nigeria. Effluents of Crush stone, Crush rock and Ezza quarry sites were used for the potted planting of *Cucurbita pepo* vegetable.

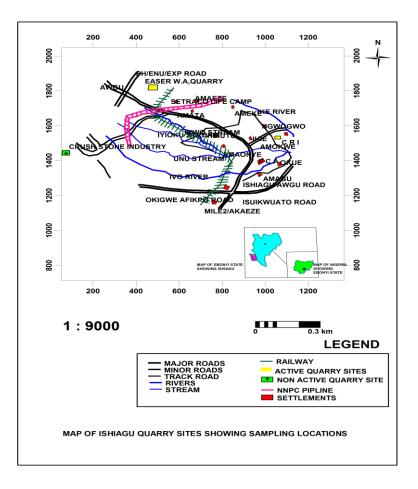


Fig. 1. Map of Ishiagu showing sample locations. (Source: Aroh et al., 2007).

Soil and plant sample collection

Soil samples were collected at a depth of 0-30cm and were homogenized before collection at three different spots using auger. The soil samples from the three (3) spots in each mining sites were homogenized and divided into three (3) giving a total of twelve (12) soil samples for potted planting of Cucurbita pepo vegetable, While the control soil was collected from an unimpacted area devoid of mining activities. The plant seedlings were bought from Agricultural Development Program (ADP) Umuahia, Abia State.

Planting of seedling and application of fertilizers

The plant seedlings were planted in the pots containing mining effluent contaminated soil and the control soil respectively.

Urea fertilizer and N.P.K 20-10-10 used for this study were bought from Agricultural Development Program (ADP) Umuahia, Abia State. Two (2) out of the three (3) pots from each spot including the control were applied N.P.K 20-10-10 fertilizer(Sample F) and urea fertilizer(Sample E) while the other pot served as the control without any fertilizer application(Sample D). This was done, four weeks from the date of planting.

Measurement of plant growth parameters

Plant growth parameters measured were, Plant Height, Plant Collar Diameter, Plant Leaf Area and Plant Internodes.

Measurement of Plant Height (cm)

This was measured with the aid of a meter rule from the base of the stem at the root-collar to the terminal bud of the main stem.

Measurement of plant Leaf Area (cm²)

This was measured with the aid of a meter rule by multiplying leaf length by leaf width. (Width x Length)

Measurement of plant Collar diameter (mm)

This was obtained with a venier caliper 15-100-100 monostat to the nearest 0.01mm

Measurement of plant Internodes (cm)

This was measured with the aid of a meter rule by measuring the length between plant leaves.

Determination of plant total chlorophyll content

This was determined by the method described by Hendrik and Yvonne (2011). Exactly 0.15g of fresh leaf was weighed into the mortar that was placed on ice. A bit of quartz sand was added to the mortar and ground until a homogenous mixture. 20ml of 80% acetone was added to the mixture. The suspension was quantitatively transferred to a centrifugation tube and centrifuged for about 5 min at maximum of 4500 rpm. The supernatant was transferred into a 25ml volumetric flask. The absorbance was read off using spectrophotometer at different wave lengths.

Determination of proximate composition of Cucurbita pepo

Moisture content, total ash, fiber content was determined by the method described by James (1995), while protein and lipid contents were determined by the method described by Chang (2003). Carbohydrate content was done by the method of Change, (2003).

Statistical analysis

Data collected were subjected to statistical analysis using one way analysis of variance (ANOVA) procedure and difference in mean were separated using Least Significant Difference (LSD) as described by Onuh and Igwemma (2000).

Results and Discussion of plant height, internodes, leaf area and collar diameter

Table 1. Growth performance of Cucurbita pepo grown in mining effluent contaminated soil treated with fertilizers.

		PLANT HEIGHT	PLANT	LEAF AREA	COLLAR
LOCATION	SITE		INTERNODES (cm)		DIAMETER
		(cm)		(cm ²)	(mm)
	D	4.26 ^b	0.79 ^{cdef}	24.21 ^{cd}	5.37°
	Е	4.78^{a}	1.18 ^a	37.17^{a}	7.05 ^a
CONTROL	F	4.53^{a}	1.15^{a}	33.74^{ab}	6.60 ^{ac}
	D	2.89 ^g	$0.52^{\rm f}$	22.48^{de}	4.26 ^d
	Е	3.82°	0.83 ^{cde}	30.17^{b}	6.46 ^{abc}
EZA QUARRY	F	3.53^{d}	0.79 ^{cdef}	29.02 ^{bc}	5.72^{bc}
	D	$2.32^{\rm h}$	0.62 ^{def}	11.88 ^f	4.01 ^d
	Е	3.61 ^{cd}	1.37^{a}	18.58 ^e	6.19 ^{abc}
CRUSH ROCK	F	3.03^{fg}	1.08 ^{abc}	18.72 ^e	6.15 ^{abc}
QUARRY					
	D	2.22^{h}	$0.56^{ ext{ef}}$	13.43^{f}	4.17^{d}
	Е	3.39^{de}	0.86 ^{bcd}	20.11 ^{de}	5.75^{bc}
CRUSH STONE	F	3.22 ^{ef}	0.71 ^{def}	19.28 ^{de}	5.68 ^{bc}
QUARRY					
LSD		0.27	0.29	5.06	1.11

Value of are mean Means in the same column, having the same letter(s) are not significantly different (P<0.05) using Least Significant Difference (LSD) Legend:

D = Cucurbita pepo grown in soil without fertilizerE = Cucurbita pepo grown in soil treated with Urea fertilizer

F = *Cucurbita pepo* grown in soil treated with NPK 20.10.10 fertilizer

Table 1. Shows growth performance of *Cucurbita pepo* grown in mining effluent contaminated soil treated with fertilizers. The test samples showed significant decrease in the growth parameters when compared to control (p<0.05). The results are in the

order E>F>D. Results showed that mining effluent has impacted negatively on the plants. This could be attributed to hampered nutrient uptake and oxidative stress. This is in consonance with Onwuchekwa *et al.*, (2009) who reports that soil becomes acidic with considerable loss of nutrients when contaminated with mine water. Results also showed that plants treated with urea fertilizer showed significant increase when compared to those treated with NPK 20.10.10 fertilizer and plants without fertilizer. This could be attributed to high nitrogen content (46%) in urea fertilizer and its ability to release its nutrient faster than NPK 20.10.10. This agreed with Sahar *et al.*,(2012) who evaluated the improvement of corn yield by seed bio fertilization and urea application.

Table 2. Total chlorophyll content of *Cucurbita pepo* grown in mining effluent contaminated soil treated with fertilizers

LOCATION	SITE	TOTAL CHLOROPHYLL (mg/ml)		
	D	28.746 ⁱ		
	E	40.737^{a}		
CONTROL	F	39.367^{b}		
	D	18.358^{1}		
	Е	30.939^{g}		
EZA QUARRY	F	$28.755^{ m h}$		
	D	27.175 ^j		
CRUSH ROCK QUARRY	E	35.729°		
	F	33.143 ^e		
	D	25.878 ^k		
CRUSH STONE QUARRY	Е	34.671 ^d		
	F	31.608 ^f		
LSD		0.002		

Values are mean of triplicate determination

Means in the same column, having the same letter(s) are not significantly different (P< 0.05) using Least Significant Difference (LSD)

Legend

 $\mathbf{D}=\mathbf{Cucurbita}$ pepo grown in soil without fertilizer

E = Cucurbita pepo grown in soil treated with Urea fertilizer

F = Cucurbita pepo grown in soil treated with NPK 20.10.10 fertilizer

Table 2. Shows concentration of total chlorophyll content of Cucurbita pepo grown in mining effluent contaminated soil treated with fertilizers. The highest total chlorophyll content was recorded from site E (urea fertilizer), while the lowest total chlorophyll content was recorded at site D (without fertilizers). Results suggest that both the test samples and the control samples showed significant increase in site E when compared to site F and D. This could be attributed to high nitrogen content (46%) in urea fertilizer and its ability to release its nutrients faster. This agreed with Sahar et al.,(2012); Nayana and Malode, (2012) that the greatest and lowest leaf chlorophyll were obtained under highest and nonurea application. Nitrogen content in plants can be assessed by the measurement of chlorophyll. Similar decrease in chlorophyll under heavy metal stress was reported in Brassica Juncea L. (John et al., 2009), in sun flower (Zengin and Munzuroglu, 2006) and in almond (Elloumi ., 2007). This decline in chlorophyll content in plants exposed to heavy metal stress is believed to be due to inhibition of important enzymes. a-aminolevulinic acid and protochlorophyllide reductase associated with chlorophyll biosynthesis (Elloumi ., 2007).

LOCATION	SITE	%MOISTURE	% CRUDE FIBER	%PROTEIN	%LIPID	(%) TOTAL CARBOHYDRATE	TOTAL ASH (%)
	D	6.02 ^c	0.40 ^b	1.09 ^{ab}	0.1 7 ^d	91.93 ^j	6.41 ^c
CONTROL	Е	6.27 ^a	0.45 ^a	1.19 ^a	0.26 ^a	91.45 ¹	6.64 ^a
	F	6.23 ^b	0. 44 ^a	1.19 ^a	0.23 ^b	91.52 ^k	6.61 ^b
	D	5.67 ⁱ	0.33 ^d	0.56 ^e	0.12 ^f	92.74 ^c	6.02 ^g
EZA QUARRY	Е	5.76 ^g	0.36°	0.99 ^{cb}	0.13 ^{ef}	$92.37^{\rm h}$	6.13 ^e
	F	5.78 ^f	0.35 ^c	0.99 ^{cb}	0. 17 ^d	92.4 1 ^g	6.12 ^{ef}
	D	5.63 ^j	0.25^{g}	0. 77 ^d	0.08 ^g	92.79 ^b	6.11 ^f
CRUSH ROCK QUARRY	Е	5.82 ^{de}	0.32 ^d	0.89 ^{cd}	0.21 ^c	92.34 ⁱ	6.23 ^d
Quinnii.	F	$5.73^{\rm h}$	0.30^{e}	0.89 ^{cd}	0.17 ^d	92.56^{e}	5.98^{h}
	D	5.77^{fg}	0.23^{h}	0.88 ^{ch}	0.14e	92.96 ^a	5.77 ^j
CRUSH STONE QUARRY	Е	5.83^{d}	0.28 ^f	0.99 ^{cb}	0.26 ^a	92.59 ^d	5.88i
	F	5.81°	0.32 ^d	0.99 ^{cb}	0.18 ^d	92.51 ^f	5.98^{h}
LSD		0.015	0.017	0.182	0.016	0.005	0.018

Table 3. Proximate composition of *Cucurbita pepo* grown in mining effluent contaminated soil treated with fertilizers.

Values are mean of triplicate determination.

Mean in the same column, having the same letter (s) are not significantly different (P<0.05) using Least Significant Difference (LSD).

Legend

D = Cucurbita pepo grown in soil without fertilizerE = Cucurbita pepo grown in soil treated with Urea fertilizer

F = Cucurbita pepo grown in soil treated with NPK.20.10.10 fertilizer

5.61 g and the flush percentage from 71.42 % to 87.16%. These informations are important because the higher the weight of the fruit and the lower the weight of the endocarp, the olive yield is higher (Mehri and Mehri Kamoun, 2007).

Proximate result showed increased nutritional value of sites treated with urea fertilizer (Site E) when compared to sites (D and F). This could be attributed to high Nitrogen content (46%) in urea fertilizer, increased uptake of nutrients from the soil and the ability of urea fertilizer to increase soil structure and nutrient availability to plants. This agrees with Yildirim ., (2007) who evaluated the effect of foliar urea application on quality, growth, mineral uptake and yield of broccoli. Results suggest that urea fertilizer would be an advisable treatment to vegetables.

Graphical representation of Cucurbita pepo growth parameters after 8 weeks from the date of planting.

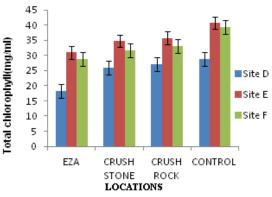


Fig. 1. Total chlorophyll content (mg/ml) of *Cucurbita pepo* after 8weeks.

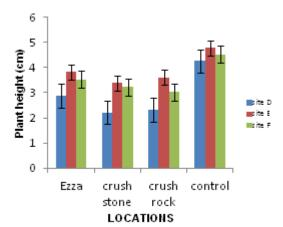


Fig. 2. Plant height (cm) of *Cucurbita pepo* after 8 weeks.

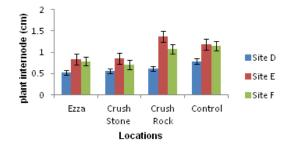
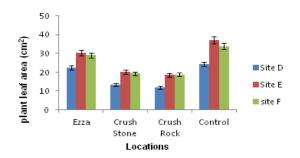


Fig. 3. Plant internode (cm) of *Cucurbita pepo* after 8 weeks.



8 7 Plant collar diameter (cm) 6 5 4 Site D 3 Site E Site F 2 1 0 Ezza Crush Stone Crush Rock Control

Fig. 4. Plant leaf area (cm²) of *Cucurbita pepo* after 8 weeks.

Fig. 5. Plant collar diameter (cm) of *Cucurbita pepo* after 8 weeks.

Locations

Conclusion

The contamination of agricultural soil by mining effluent eventually contaminates the soil and these pollutants readily accumulate in soil which eventually is taken up by plants. This adversely affects plants growth and yield. However, the application of urea fertilizer is preferable to NPK 20:10:10 on vegetables and plants planted in and around the quarry mining areas. This however does not suggest and encourage planting of vegetable around mining areas as these vegetables are likely to accumulate the heavy metals which may pose a significant health risk.

References

Ana-Irina S, Vasile H, Vasile O, Jozset J and Elena P. 2008. Studies on transfer and bioaccumulation of heavy metals from soil into lettuce. journal of environmental engineering and management. 7, 609-615.

Aroh K N, Eze C L, Abam T K S, Gobo A E and Ubong I U. 2007. The Physicochemical properties of pit-water from Ishiagu lead/zinc (Pb/Zn) mine as an index for alkaline classification of the mine drainage. Journal of, applied science and environmental management. **11**, 19-23.

Chang S K C. 2003. Protein Analysis.3rd Edition, New York: Kluwer Academic/plenum publisher. 7-10

Elloumi N, Ben F, Rhouma A, Ben B, Mezghani I, and Boukhris, M. 2007. Cadmium induced growth inhibition and alteration of biochemical parameters in almond seedling grown in solution culture. Acta physiologiae plantarum. **29**, 57-62.

Ezeh H N and Chukwu E. 2011.Small scale mining and heavy metals pollution of agricultural soils.The case study of Ishiagu mining District South Eastern Nigeria. Journal of Geology and Mining Research **3**, 87-104

Gabriella M G and Anton A. 2005. Phytoremediatio study; factors influencing heavy metal uptake of plants. *Acta Biologia*. **49**, 69-70

Hendrik P. and Yvonne de Jong-Van Berkel . 2011. Determination of chlorophyll extraction.

James C S. 1995. Analytical chemistry of foods. blakie academic and professional. London. 505 – 509.

John R, Ahmed P, Gadgil K and Sharma S. 2009. Heavy metal toxicity: Effect on plant growth, biochemical parameters and metal accumulation by *Brassica juncea L*. International journal of plant production **3**, 3

Mohammad N I, Farzad P, Mohsen Z, Mohammad, R A and Ali K. 2011. Prediction level in lead Area in Soybean (*Glycine max L.*). American Journal of Agricultural and Biological Sciences **6**, 110-113

Nayana S, and Malode S N. 2012. Heavy metals phytoremediation by *pongamia pinnata* (*L*) growing in contaminated soil from Municipal solid waste landfills and compost Sukali Depot Amravati. International Journal of Advanced Biological Research. 2, 147 – 152.

Obiekezie S O, Okereke J N, Anyalogbu F,Okorondu S A and Ezejiofor TN.2006.Underground water quality of rock mining

Area in Ishiagu,Ebonyi State, Nigeria.Estudos de Biologia **28**,61-71

Onuh M O, and Igwemma A A. 2000. Applied statistical techniques for business and basic sciences. Skill mark media L.t.d, Owerri. 176.

Onwuchekwa I S, Etok C A, Ogbonna CE. and Ezekwe, CI. 2009. Effect of mine-water on Agricultural soil quality in Ishiagu. Nigerian Journal of Microbiology. **23**, 1823 – 1829.

Sahar B K, Bahram M and Farhad F. 2012. Improvement of corn yield by seed biofertilization and urea application. World Applied Sciences Journal. 16, 1239 – 1242.

Trueby P, 2003. Impact of heavy metals on forest trees from mining Areas. In: international conference on mining and the Environment 111, Sudbury, Ontario, Canada.

Yildrim E,Guvenc I,Turan M, and Karatas A 2007.Effect of foliar urea application on quality, growth, mineral uptake and yield of broccoli plant.Soil Environment **53**,120-128

Zengin F K and Munzuroglu O. 2003. Chromium in the environment: factors affecting biological remediation. Plant and soil. **249**, 139-156