

International Journal of Biosciences | IJB | ISSN: 2220-6655 (Print) 2222-5234 (Online) http://www.innspub.net Vol. 3, No. 11, p. 63-70, 2013

# **RESEARCH PAPER**

**OPEN ACCESS** 

# Ethnobatanical studies on non-medicinal plants of Shinaki Valley Hunza, Gilgit-Baltistan

Tika Khan<sup>1\*</sup>, Imtiaz Ahmed Khan<sup>2</sup>, Abdul Rehman<sup>2</sup>, Haibat Ali<sup>3</sup>

<sup>1</sup>Intergrated Mountain Area Research Centre, Karakoram International University, Gilgit-Baltistan, Pakistan

<sup>2</sup>Departments of Biological Sciences, Karakoram International University, Gilgit-Baltistan, Pakistan

<sup>s</sup>Department of Environmental Sciences, Karakoram International University, Gilgit-Baltistan, Pakistan

Key words: Ethnobotany, non-medicinal, conservation, herbal, Hunza, Gilgit-Baltistan.

doi: http://dx.doi.org/10.12692/ijb/3.11.63-70 Article published on November 07, 2013

# Abstract

Present investigation explores folk modes, means, ways, approaches and practices-in-use of indigenous floral, fungal and lichens wealth usages in the Hunza. Out of a total 108 species identified 35.45% were medicinal, 30.9% fuel wood, 38.2% used for food, 94.5% fodder and forage, 21.8% cash crops, 17.2% timber wood, 6.36% oil producing, 9% condiments and 24.01% are least used for miscellaneous purposes. All these floro-fungal and lichen species belong to 84 genera and 37 families. Comparative utilization scores show that *Juglans regia L*. (CUS=8) is the most versatile plant species used followed by *Morus alba L., Morus nigra* and *Prunus armeniaca* (CUS=7) which are more common and possess diverse uses. *Elaeagnus angustifolia, Linum usitatissimum, Ficus carica L., Punica granatum, Prunus avium (L.) L., Prunus amygdalus, Prunus persica, Pyrus communis* and *Malus pumila* showed 3<sup>rd</sup> major plant species for their wide and important utilization having 6 CUS. Folk medication practices have eroded in the area and at present only 1.4% population relies on indigenous treatment and medication. Several adverse causes have left many floro-fungal species under severe pressure. Conservation of threatened species is needed to avoid loss and extinction of several endemic species.

\*Corresponding Author: Tika Khan 🖂 tika.khan@kiu.edu.pk

### Introduction

Shinaki Valley derives its name from its lingo-racial population 'Shien' inhabiting the area and speaking 'Shina' dialect. Study was carried out during 2011-2012 in five major villages including Nasirabad, Khanabad, Mayoon, Hussainabad and Khizirabad. Shinaki stretches over 43 sq. kms comprising upon a total population of 7500 (GOP, 1999). Karakoram Highway (KKH) passes through Nasirabad only and remaining four villages are jeepably linked to KKH.

Human settlement history is unknown however, Rono tribes are considered to be the oldest dwellers that were completely decimated in 16th century. Human settlement and agro-pastoral area falls in between  $36^{\circ}$ 15' N to  $36^{\circ}$  17'N (latitude) and  $74^{\circ}$  22' to  $74^{\circ}$  36' E (longitude) at an elevation of 4000-14700 feet from mean sea level (see map). Climatically and geographically area falls within the dry temperature zone in the lower limits and ascends to alpine zone in the upper reaches (Ahmad *et al.*, 2009) and is part of Karakoram range. Mild summer alternates with chilling winter (Hussain and Mustafa, 1995). Rampant commercialization in the area has increased pressure on natural resources particularly medicinal plants (Hamayauon 2005).

In 1987 Pie and Manandhar reported that Karakorum-Himalayan mountain ranges are niche for at least 70% of the medicinal plants and wild animals upon which 70-80% population depends for health care. Likewise Gilgit, Astor and other parts of Gilgit-Baltistan, Shinaki area is also rich in plant and cultural diversity but has not been explored in detail (Qureshi *et al.*, 2001, 2006). Local communities use floral wealth for various purposes i.e. timber, firewood, medicine, food, grazing, agriculture, dining utensils and even musical instruments to pass leisure time (Khan and Khatoon, 2007).

Folk wisdom in the area has sharply declined and about extinction. At present only 1.4% people practice ethnomedication (Khan *et al.* 2013) as compared to 80% dependency in 1950s (Hocking 1958) and 70% in

1987 (Pie and Manandhar 1987). An ethnophobic behavior dominated in the area has consumed folkwisdom. Agricultural commercialization in the study area has rampantly replaced indigenous and endemic flora with several exotic species. Therefore, it is urgent to document ethnobotanical knowledge from the area before it becomes part of a forgotten past.

Keeping in view the bitter fact articulated above, present study was aimed at exploring various plant species and their traditional uses which were further grouped into nine (9) categories i.e. medicinal, food, fodder, fire wood, timber, cash crops, condiments, oil extraction and others.

#### Materials and methods

#### Specimen collection

Study was carried out during 2011-2012 in valleys of lower Hunza known as Shinaki. Taxonomically important plant speciemans were collected during flowering and fruiting seasons i.e. early March and early September. Collection was made from the plains only and not from the forest and pasture area. Repeated visits were made into the field for collection, interview, verification and re-verification of specimen and data etc.



Map: Study area: Shinaki, Hunza

#### Specimen Identification

Identification was made by comparing with herbarium specimen and with the help of the Flora of Pakistan (Nasir 1971, 1972, 1975; Stewart 1972, 1982; Jafri 1973, 1975, 1983; Ali 1977, 2001; Grohmann 1974; Siddiqi 1977; Hedge 1990; Nasir and Nasir 1987; Akhter 1986). Specimens followed by proper mounting were deposited at Herbarium, Deparment of Biological Sciences, Quid-e-Azam University, Islamabad for record.

# Data Collection

A structured instrument was used to collect data along with some in-depth semi-structured interviews. A total of 200 individuals interviewed were community elders, shephereds, indigenous pharmacists (hakims) or notables of age 60 and above. Identification and selection of individuals was made randomly and using snow ball survey technique. Followed by the questionnaire test in the field, floro-fungal utilization were grouped into nine (9) categories i.e. medicinal plants (MD, human and veterinary), fuel wood (FW), food (FD, edible fruits, bread and vegetables), fodder (FDR), oil producing (OL), condiments (CND), timber (TMB) yielding, cash crops (CA) and others (OT).

#### Comparative Use Score

comparative use scores (CUS) has been used as a technique to assess the scope of usage. Scores are a representation of species usage diversification base. Each plant use category (total nine) was allotted 1 value. Multiple uses were recorded accordingly. Each plant species therefore fell in different ranges between 1-9. Value 9 means the versatile use of that specific plant species in all 9 categories and 1 means least usage and limited to only one category.

## **Results and discussion**

A total of 108 species belonging to 84 genera from 37 families were documented. 37 species out of 108 belonging to 38(35.45%) families were found medicinal (fig.3). Similarly, species used for food purposes by the indigenous communities were recorded 45 (41.6%), whereas 102 (94.4%) species are used for fodder and forage, 24 (22.22%) species are grown as their cash crops, 19 (17.59%) species are used as timber wood, 7 (6.48%) species are commonly used for oil extraction and 10 (9.25%) species are in used as condiments.(Fig.1)

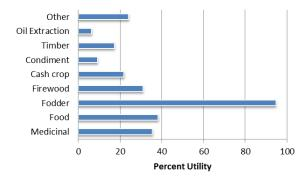
Local Name	Species	FW	MD	FD	FDR	OL	CND	TMB	CA	OT	CUS
Bukpa	Allium sativum L.	-				-		-	-	-	4
Ghashoo	Allium cepa	-				-		-		-	5
Daraw	Pistacia mutica			-		-	-	-	-		4
Ishkeen	Berberis lycium			-		-	-	-	-		4
Xuxi	Betula utilis D.Don		-	-		-	-			-	4
Kawam	Brassica campestris L.	-	-			-	-	-	-	-	2
BandGobi	B. oleracea var. capitata	-	-	$\checkmark$		-	-	-	-	-	2
Phul Gobi	B.oleracea var. botrytis	-	-			-	-	-	-	-	2
Un known	Capsella bursa-pastoris	-	-	-		-	-	-		-	1
Moolo	Raphanus sativus	-	-			-	-	-		-	3
Thoonch	Cannabis sativa L.		$\checkmark$				-	-	-	-	5
Chopir	Capparis spinosa L.		$\checkmark$	_				_	_	-	5
Birghal	Stellaria sp.	-	-			-	-	-	-	-	2
Fophoos	Kochia scoparia	-	-	-		-	-	-	-		2
Groii	Kochia indica	-	-	-		-	-	-	-	-	1
Kunoaw	Chenopodium album	-	$\checkmark$			-	-	-	-	-	3
Buldar	Atriplex tatarica	-	-	-		-	-	-	-	-	1
Hamango	Un identified	_	_	_		_	-	-	_	_	1
Xoon	Artemisia maritima		$\checkmark$	-		-	-	-	-		4
Shikinachi	Taraxacum officinale	-	-	$\checkmark$		-	-	-	-	-	2
Ja'chir	Echinops echinatus	-	-	-		-	-	-	-	-	1
Pong	Carthamus tinctorius L.		$\checkmark$	-		-		-	-		5
Suriphonar	Helianthus annuus		-				-	-	-	-	4
Her'gal	Convolvulus arvensis	-	-	-		-	-	-	-	-	1
Ho'sar	Cucurbita pepo	-	-			-	-	-		-	3
Ho'sar	C. maxima	-	-			-	-	-		-	3
Ghone	Cucumis melo	-	-			-	-	-	-	-	2

	~	·			1						
Lawo	Cucumis sativus	-	-	<u>√</u>	1	-	-	-	-	-	2
Bowar	Citrullus vulgaris	-				-	-	-	-	-	3
Chilli	Juniperus macropoda		-	-	-	-	-		-	-	2
Kil Char	Carex sp.	-	-	-		-	-	-	-	-	1
Chhanso	Hippophae rhamnoides					-	-	-	-	-	4
Ghundair	Elaeagnus angustifolia					-	-		-		6
Sopat	Ephedra gerardiana	-			-	-	-	-	-		3
Aachow	Juglans regia L.		, V	v V	V		-	V		v V	8
Bundoo	Mentha sylvestris L.	-	V	-	V	-		-	-	-	
Podina								-			3
	Mentha spicata L.	-	<u></u>	1	<u></u>	-			-	-	4
Tumuro	Thymus serpyllum	-			√	-	-	-	-	-	3
Sonphonar	Lotus corniculatus	-	-	-	V	-	-	-	-	-	1
Hapoocho	Astragalus psilocentros		-	-		-	-	-	-		3
Daso	Astragalus sp.	-	-	-	$\checkmark$	-	-	-	-	-	1
Kukunori											
Pushool	Sophora mollis		-	-		-	-	-	-		3
Kikar	Rubinia pseudo-acacia	-	-	-		-	-	-	-	-	1
Ishpit	Medicago polymorpha	-		-		-	_	-	-	-	2
Jangli	Trifolium pratense L.	-	-	V	V	-	-	-	-	-	2
Shaftl	11 youan pratoneo 21			,	•						-
Rabong	Phaseolus lunatus	-	-			-	-	-	-	-	2
Gulgal	Cladonia sp.	-		-	-	-	-	-	-		2
Human	Linum strictum				-	_	_	_	_	N	1
kach		-	-	-	N	-	-	-	-	-	T
Human	L.usitatissimum							-	-	-	6
Bhindi											
-	Abelmoschus esculentus	V	-	1	V	-	-	-	-	-	3
Shae	Morus alba L.	$\checkmark$		N	$\checkmark$	-	-	$\checkmark$			7
Maroch	Mariana		1		1			1	1	1	
Kini	M. nigra				$\checkmark$	-	-	$\checkmark$	$\checkmark$		7
Maroch	<b>D</b> ' ' <b>I</b>		1		1			1		1	6
Fhaak	Ficus carica L.	1	1	1	√	-	-	1	-		6
Dha'nu	Punica granatum					-	-			-	6
Mardakhav	Papaver somniferum	-		-		-	-	-	-	-	2
Sas'per	Bergenia stracheyi	-		-		-	-	-	-	-	2
Shiltive	Plantago major	-		-		-	-	-	-	-	2
Shasher	Avena sativa L.	-	-	-		-	-	-	-	-	1
Kawch	Agrostis canina L.	-	-	-	V	-	-	-	-	-	1
Kawch	A. pilosulaTrin.	-	-	-	V	-	-	-	-	-	1
Kawch	Agropyron	_	-	-	1	-	-	-	_	_	1
Kawch	Aristida cyanantha	-	-	-	√	-	-	-	-	-	1
Kawch	Bromus sp.	-	-	-	V	-	-	-	-	-	1
Kawch	Cynodon dactylon	-	-	-		-	-	-	-	-	1
Kawch	Deschampsia sp.	-	-	-		-	-	-	-	-	1
Kawch	Dichanthium annulatum	-	-	-	$\checkmark$	-	-	-	-	-	1
Kawch	Eragrostis cilianensis	-	-	-	V	-	-	-	-	-	1
Kawch	Festuca altaica Trin.	-	-	-	V	-	-	-	-	-	1
Kawch	F. gigantea (L.) Vill.	-	-	-	V	-	-	-	-	-	1
Kawch	F. kashmiriana Stapf	-			√		_				1
Kawch	F. pumila Du.	-	-	-	1	-	-	-	-	-	1
Kawch	F. rubra L. var. rubra	-	-	-	√	-	-	-	-	-	1
Kawch	F. valesiaca	-	-	-	√	-	-	-	-	-	1
Kawch	Hordium sp.	-	-	-	$\checkmark$	-	-	-	-	-	1
Kawch	Lolium perenne	-	-	-		-	-	-	-	-	1
Kawch	Paspalidium sp.	-	-	-		-	-	-	-	-	1
Kawch	Phleum sp.	-	-	-	V	-	-	-	-	-	1
Kawch	Poa sp.	-	-	-	V	-	-	-	-	-	1
Frowo	Saccharum sp.		_	-	√		-		_		1
	=										
Maka'yee	Zea mays	-		<u></u>	1	-	-	-	-		4
Ghoom	Triticum aestivum	-	-	<u>√</u>	<u>√</u>	-	-	-	-	-	2
Baraw	Fagopyrum esculentum	-				-	-	-	-		4
Chontal	Rheum emodi	-	-	-		-	-	-	-	-	1
Mor'gush	Clematis baltistanica	-	-	-		-	-	-	-	-	1
	otomatio outtotantoa				1						2
Ghulab			-	-		-	-	-	-	-	2
Ghulab Shing'gai	Rosa sp.	V V		-		-	-			-	
Shing'gai	Rosa sp. Rosa webbiana Wallich.	V	-	-		-	-	-	-	-	2
	Rosa sp.										

Badam	P. amygdalus	$\checkmark$	-				-			-	6
Alo'bukhar	P. bokhariensis		-			-	-			-	5
а											
Chukunar	P. persica	$\checkmark$	-	$\checkmark$	$\checkmark$	-	-	$\checkmark$			6
Peso	Pyrus communis	$\checkmark$	-		$\checkmark$	-	-				6
Phala	Malus pumila		-			-	-				6
Tu'raq	Populus alba			-		-	-		-		5
Jerpa	P. nigra / P. ciliata	$\checkmark$		-		-	-		-		5
Bew	Salix tetrasperma Roxb.		-	-	-	-	-		-		3
Mu'choor	Salix babylonica L.	$\checkmark$	-	-	-	-	-	$\checkmark$	-		3
Aloo	Solanum tuberosum	-	-			-	-	-			4
Balogan	Lycopersicon esculentum	-	-			-		-	-	-	3
Ma'rooch	Capsicum annuum L.	-	-	-		-		-		-	3
Dhatura	Datura stramonium L.	-		-	-	-	-	-	-	-	1
Naski	Coriandrum sativum	-				-		-		-	5
JangliGhch	Daucus carota L. var. A	-	$\checkmark$	-	$\checkmark$	-	-	-	-	-	2
on											
Gha'chon	Daucus carota L.	-	-			-	-	-	-	-	2
Lilo	Viola serpens	-	-	-		-	-	-	-	-	1
Zuwach	Vitis vinifera L.	$\checkmark$	-		$\checkmark$	-	-	-		-	4
Supandur	Peganum harmala	-		-		-	-	-	-		3
Hukgukuri	Tribulus terrestris L.	-		-		-	-	-	-		2
s											

# Int. J. Biosci.

Among 37 families Cupressaceae and Ephedraceae were two Gymnospermic families representing one species each i.e., Juniperus macropoda and Ephedra sp. respectively. No traditional use of Algae, Bryophytes and Pteridophytes was observed. Fungi except many pathogenic and non-edible species, represented by Helvelaceae, a single family with a single species, i.e., *Morchella esculenta* (Linn.). A single *Cladonia* sp. from Lichens was found in traditional use.



**Fig. 1.** Use categories of species and their utilization percentage.

Angiosperms are major part of livelihood source and ethnobotany in the area comprising upon 34 families. Among these, 3 families were Monocotyledonous i.e. Cyperaceae, Alliaceae and Poaceae. Family Poaceae is the largest family among all. 31 families were Dicotyledonous and Rosaceae stood first (1st) with 9 (2<sup>nd</sup>) species and Leguminosae on second representing 8 species, Compositae on third (3rd) with 6 species and Cucurbitaceae, Brassicaceae and Chenopodiaceae with 5 species each. Umbelliferae, Salicaceae and Solanaceae with 4 representatives each, Moraceae and Labiatae with 3 species each, Linaceae, Polygonaceae, Elaeagnaceae and Zygophyllaceae with 2 species each, while the remaining 15 families were represented by only one species each (Table).

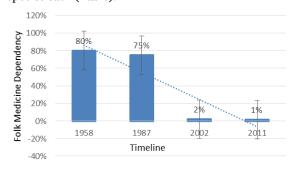


Fig. 2. Folk Medicine Declining Linear Trend.

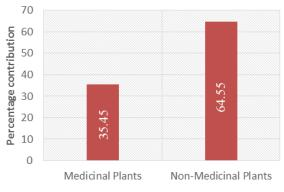
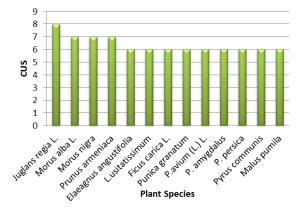


Fig. 3. Medicinal and Non Medicinal Species.

Comparative utilization scores show that *Juglans regia L.* (CUS=8) is the most versatile plant species used followed by *Morus alba L., Morus nigra* and *Prunus armeniaca* (CUS=7) which are more common and possess diverse uses. *Elaeagnus angustifolia, Linum usitatissimum, Ficus carica L., Punica granatum, Prunus avium (L.) L., Prunus amygdalus, Prunus persica, Pyrus communis and Malus pumila showed 3<sup>rd</sup> major plant species for their wide and important utilization having 6 CUS. (Fig.4 and 5)* 



**Fig. 4.** Comparative Utility Scores (CUS) of non Medicinal plant Species.

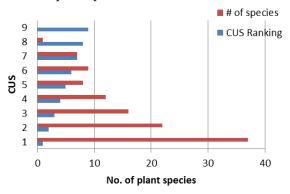


Fig. 5. Comparative Utility Scores vs. no. Of Species.

2013

68 Khan *et al*.

Contrary to the communities' 80% dependency on natural resources for folk medication in late 50s (Hocking, 1958) only 1.4% of people (shepherds, Tabibs and elders) depend on folk medication (Fig. 2). Detailed usage recorded is presented with CUS..

# Abrreviations

FW: Fire Wood, MD: Medicinal, FD: Food, FDR: Fodder, OL: Oil Extraction, CND: Condiments, TMB: Timber, CA: Cash, OT: Other Uses In the study area most of the people depend on agriculture, agroforestry and mountain resources but the trend has diverted the attention away from the indigenous wisdom. Rapid inclination towards allopathic medicines has alienated folk medication which may be an unrepairable loss. Khan and Khatoon, 2007 reported the same from Haramosh and Bagurot valleys in Gilgit-Baltistan. Although nongovernmental organizations have encouraged social forestry and agro-forestry but people continue to extract natural resources unwisely from the mountains and associated pastures. In the area, as such, there is no conservation efforts are made to save important medicinal plant species from their extinction.

#### References

Ahmad M, Qureshi R, Arshad M, Khan MA, Zafar M. 2009. Traditional herbal remedies used for the treatment of diabetes from district Attock (Pakistan). Pakistan Journal of Botany **41(6)**, 2777-2782.

Akhter R. 1986. Caprifoliaceae. In: Flora of Pakistan. (Eds.): E. Nasir & S.I. Ali. 174: 1-33. Bassett, I.J. and C.W. Crompton. 1970.

Ali SI. 1977. Papilionaceae. In: Flora of Pakistan No. 100. (Eds.): E. Nasir, E. and S. I. Ali. Department of Botany University of Karachi. 1-388 p.

Ali SI. 2001. Salicaceae. In: Flora of Pakistan No.203. (Eds.): S.I. Ali and M. Qaiser. Department of Botany, University of Karachi and Missouri Botanical Press, Missouri Botanical Garden, St, Louis, Missouri, U.S.A. 1-60 p. **Baquar SR.**1989. Medicinal and Poisonous Plants of Pakistan. Printed, Karachi, Pakistan.

**GOP.** 1999. Census Record, Government of Pakistan, Statistical Department, Gilgit-Baltistan, Gilgit.

**Grohmann F.** 1974. Oleaceae. In: Flora of Pakistan No. 59. (Eds.): E. Nasir and S.I Ali. Department of Botany, Gordon College Rawalpindi. 1-27 p.

Hamayaun M. 2005. Ethnobotanical Studies of some Useful Shrubs and Trees of District Buner, NWFP, Pakistan. Ethnobotany leaflets.

**Hedge IC.** 1990. Labiatae. In: Flora of Pakistan No.192. (Eds.): S.I. Ali and Y.J. Nasir. Department of Botany University of Karachi and National Herbarium, Pakistan Agricultural Research Council, Islamabad.

**Hocking GM.** 1958. Pakistan Medicinal plants, Quarterly Planta Material Vegetation **9**, 103-119.

**Hussain F, Mustafa G.** 1995. Ecological Studies on some pasture plants in relation to animal use found in Nasir Abad valley, Hunza, Pakistan. Pakistan Journal of P1ant Sciences **1(2)**, 263-272.

Hussain F, Khaliq A, Durrani MJ. 1995. Ethnobotanical studies of some plants of Dabargai Hills, Swat. Proceedings of First Training Workshop on Ethnobotany and its application to Conservation. National Harbariun/PASA/PARC. Islamabad, Pakistan. 207-215 p.

**Jafri SMH.** 1973. Capparidaceae. In: Flora of Pakistan No.34. (Eds.): S.I. Ali and Y.J. Nasir. Department of Botany University of Karachi. 1-40 p.

Jafri SMH. 1975. Berberidaceae. In: Flora of Pakistan No.87. (Eds.): E. Nasir and S.I. Ali. Department of Botany University of Karachi. 1-40 p. **Kazmi MA, Siddiqui IA.** 1953. Medicinal plants of Astore and upper Gurraiz valley. Pakistan Journal of Botany **1(2)**, 217-223.

Khan T, Khan IA, Rehman A, Alam J, Ali S. 2013. Exploration of near-extinct folk wisdom on medicinally important plants from Shinaki Valley Hunza, Pakistan. International Journal of Biosciences **3(10)**, 180-186.

## http://dx.doi.org/10.12692/ijb/3.10.180-186

Khan SW, Khatoon S. 2007. Ethnobotanical studies on useful trees and shrubs of Harramosh and Burgort Valleys in Gilgit Northern Areas, Pakistan. Pakistan Journal of Botany **39(3)**, 699-710. Retrieved from

**Nasir E, Nasir YJ.** 1987. Gymnospermae. In: Flora of Pakistan No.178-186. (Eds.): E. Nasir and S.I. Ali. Department of Botany University of Karachi. 1-36 p.

Nasir YJ. 1971.Thymelaeaceae. In: Flora of Pakistan No.12. (Eds.): E. Nasir and S. I. Ali. Stewart Herbarium Gordon College Rawalpindi. 1-10 p.

Nasir YJ. 1972. Juglandaceae. In: Flora of Pakistan No. 14. (Eds.): E. Nasir and S.I. Ali. Department of Botany Gordon College, Rawalpindi. 1-5 p.

Nasir YJ. 1975. Betulaceae. In: Flora of Pakistan No.95. (Eds.): E. Nasir and S. I. Ali. Department of Botany Gordon College, Rawalpindi. 1-5 p.

Nasir YJ. 1975. Elaeagnaceae. In: Flora of Pakistan No.85. (Eds.): E. Nasir and S. I. Ali. Department of Botany Gordon College, Rawalpindi. 1-6 p. Nasir YJ. 1983. Anacardiaceae. In: Flora of Pakistan No.152. (Eds.): E. Nasir and S.I. Ali. Department of Botany University of Karachi, and Pakistan Agricultural Research Council, Islamabad.

**Qureshi R, Bhatti GR, Shah M.** 2001. Ethnomedicinal properties of *Aloe baradensis* Mill., with particular reference to the people of Nara Desert. Hamdard Medicus XLIV **(3)**, 46-50.

**Qureshi RA, Ghufran MA, Sultana KN, Ashraf M, Khan AG.** 2006. Ethnobotanical Studies of Medicinal Plants of Gilgit District and Surrounding Areas. Ethnobotany Research & Applications **5**, 115-122.

**Rasool G.** 1998. Medicinal Plants of Northern Areas of Pakistan.

**Siddiqi MA.** 1977. Celastraceae. In: Flora of Pakistan No.109. (Eds.): E. Nasir and S. I. Ali. Department of Botany, University of Karachi. 1-15 p.

**Stewart RR.** 1967. Checklist of plants Swat state, Northwest Pakistan. Pakistan Journal of Forestory **4(2)**, 457-528.

**Yang J.** 1988. A review on the derivation of Xizang (Tibetan) drugs and the advance of its research. In: Acta. Bot. Yunnanic Adit. 1, China 1988. Bhotahity, Kathmandu, Nepal.