

International Journal of Agronomy and Agricultural Research (IJAAR)

ISSN: 2223-7054 (Print) 2225-3610 (Online) http://www.innspub.net Vol. 11, No. 5, p. 30-36, 2017

# **RESEARCH PAPER**

# OPEN ACCESS

Potential utilization of guava leaves and neem seeds extraction waste as organic compost fertilizer in Temulawak (*Curcuma xanthorrhiza* Roxb.) cultivation

Poppy F. Arifin<sup>\*1</sup>, Waras Nurcholis<sup>2</sup>, Taufik Ridwan<sup>2</sup>, Lucky Lia Faiza<sup>1</sup>, Raphael Aswin Susilowidodo<sup>1</sup>, Irmanida Batubara<sup>2</sup>, Rosalina Wisastra<sup>1</sup>

SOHO Center of Excellence in Herbal Research (SCEHR), SOHO Global Health,

Cihanjawar, Nagrak, Sukabumi, West Java, Indonesia

<sup>2</sup>Tropical Biopharmaca Research Center, Bogor Agricultural University, Taman Kencana 3, Bogor, West Java, Indonesia

Article published on November 30, 2017

Key words: Temulawak, Compost, Guava leaves, Neem seeds, Industrial waste

## Abstract

Temulawak (*Curcuma xanthorrhiza* Roxb.) is a native Indonesian herbal medicine that has well used as traditional remedies to treat various diseases. However, productivity aspect which is important to sustain temulawak availability and quality seems to be neglected. In order to obtain the highest output in term of quality and quantity, not only a temulawak seed with best quality is required but also the fertilization process becomes crucial during cultivation. The aim of this research is to explore the benefit of using industrial organic waste material as an organic fertilizer in temulawak cultivation. The waste of guava leaves and neem seeds extracts are use in this study since both of them are well known to rich with minerals and nutrients that are important to fertilize soil. Three separate conditions were applied for the fertilization process, one with guava leaves extract waste, one with neem seeds extract waste and the other one with manure as the control. The results showed that compost from guava leaves extract waste gives a better result for rhizome formation. Guava leaves and neem seeds waste gives more positive result at certain parameter of measurement than manure, although statistical significance is failed to be obtained. It can be concluded that guava leaves and neem seeds extracts waste is still valuable and can be utilized as organic fertilizer.

\* Corresponding Author: Poppy Arifin  $\boxtimes$  poppy.arifin@sohoglobalhealth.com

### Introduction

Temulawak (*Curcuma xanthorrhiza* Roxb.) or Javanese Turmeric -one of a native Indonesian herbal medicine, is a member of the ginger family (*Zingiberaceae*). Temulawak, in which the utilized part is its rhizome, has been use as traditional remedies to treat various diseases as antiinflammation (Jacob, 2007), antioxidants (Kumar *et al.*, 2007), anticancer (Thangapazham *et al.*, 2008), antimicrobial (Goel, 2008), and hepatoprotective (Farombi, 2008).

Temulawak can be cultivated in almost throughout Indonesia, especially in Java. Besides in Indonesia, this plant is commonly cultivated too in Malaysia, Philippines, Thailand and India (Sumiwi and Sidik, 2008).

Optimal growth conditions for temulawak are 100-600m above sea level with soil that has good drainage, medium solum, a texture ranging from clay to sandy loam and a loose consistency. Temulawak is a perennial plant that takes approximately 9-12 months to harvest (Rahardjo, 2010). There are several aspects that may play an important role in temulawak cultivation, and fertilization is one of them. In order to have a suitable and fertile soil for cultivation, there are two types of fertilization approach can be used, one by applying an inorganic (chemical) fertilizer, and the other one by using an organic fertilizer. Organic fertilizer is a fertilizer derived from organic materials that are decomposed by microbes, of which the outcome can provide nutrients needed for plant growth and development. The use of organic fertilizer becomes more preferable to use than an inorganic due to safety and environmental issue. The common material used in organic fertilizer are manure, rice husk, compost, city waste, etc. (Simanungkalit, 2006).

Nowadays, industrial waste becomes an environmental concern due to its potential pollution. Therefore, efforts are needed to be made for controlling pollution by conversion of these unwanted waste into utilisable materials for various beneficial uses. Extraction wastes from parts of plant are often regarded unuseful, worthless and to some extend has a potential environmental pollution. In Asia, guava (Psidium guajava L.) leaves extract is used traditionally to treat diarrhea and gastrointestinal disturbance (Ramalingum, 2014). However, the leaves waste after the extraction process is neglected and has not been re-utilized any further. Similar condition is also applied for neem (Azadirachta indica) seed. Neem seed as a source of neem oil are widely used in Avurvedic traditional medicine to treat acne, fever, leprosy, malaria, ophthalmia and tuberculosis. The waste of pressed seeds of the neem is often left unuse and untreated, where actually extraction waste like guava leaves and neem seeds contain a potential source for compost.

Compost of neem has been used as fertilizer and pesticide for eggplant cultivation and showed a significant beneficial impact on plant growth (Gajalakshmi, 2004). However, the effect is still unknown if the neem compost is applied to rhizomatous herbaceous perennial plant, such as temulawak. It is interesting to further investigate the effect of neem compost and guava leaves to temulawak cultivation.

Therefore, the aim of this research is to investigate the possible benefit of using industrial organic waste material such as guava leaves and neem seed as an organic fertilizer in temulawak cultivation. It is expected that the use of those organic waste could give positive impact for temulawak production in similar manner or even show its superiority in compare with other organic fertilizer such as manure. Conversion of guava leaves and neem seed waste into an organic fertilizer can be a promising approach for controlling environmental pollution.

### Materials and methods

#### Study Area and Experimental Design

The research was carried out in SOHO Center of Excellence in Herbal Research (SCEHR) located in Cihanjawar Village, Nagrak, Sukabumi, West Java on January-September, 2016. Temulawak seed Cursina 2 is variety seed used in cultivation study. The land used for this research was  $225 \text{ m}^2$  with 50 x 50 cm planting distance.

Common farming equipment from local farmers were used during the cultivation. Three separate conditions were applied for the fertilization process, one with guava leaves extract waste, one with neem seeds extract waste and the other one with manure as the control. The compost of guava leaves and neem seeds, which were used in this research, were obtained subsequently from PT SOHO Industri Pharmasi and Eco Learning Camp Foundation.

The fertilization conditions were performed in triplicate, with manure, neem seeds compost, and guava leaves compost for each replication. The number of plants per replication was 100 plants per each condition (Table 1). The manure or composts starts to be administered 2 weeks before planting in each hole for 3 times within those periods. Total amount of manure or composts used for fertilization process was corresponded to the previous study by Rahardjo (2010), which is 2 kg/hole in those 3 times.

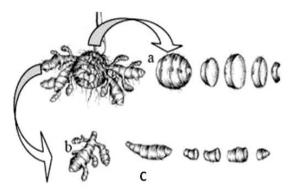
**Table 1.** Fertilization design for manure, neem seedcompost and guava leaves compost.

Area of Replication 1 (n=300)	Area of Replication 2 (n=300)	Area of Replication 3 (n=300)
Manure (n=100)	Manure (n=100)	Manure (n=100)
Neem Seeds	Neem Seeds	Neem Seeds
(n=100)	(n=100)	(n=100)
Guava	Guava Leaves	Guava Leaves
Leaves(n=100)	(n=100)	(n=100)

#### The Measurement of Growth Plant

The measured parameters are agronomy characters and morphology of temulawak, which are number of tillers, plants height, number of leaves, leaves length, leaves width, and stem diameter.

Those measurements were conducted each month for 5 consecutive months until the plant reach maximum growth before it turns senescence. At time of harvest or 9 months after plantation, the agronomy characters which are including the fresh and dry rhizome weight and amount of rhizome ramification (main, branch, and twig) (Fig. 1) were measured. The weight of rhizome and its ramification are commonly used to indicate plant productivity.



**Fig. 1.** The ramification of temulawak rhizome. A.) Main rhizome; B) Branch rhizome; C) Twig rhizome.

#### Results

The agronomy measurement results on temulawak growth at aged 1 to 5 months treated with either manure, or guava leaves compost or neem seed compost were shown in Table 2. Although almost none of the measured parameter from those three different conditions were able to reach statistical significance, the plant height measurement shows that guava leaves compost treatment group gives a better result with 33.87-114.33cm followed by neem seed compost treatment group with 39.33-108.53cm in compare with manure as control with 34.47-88.20cm.

Similar pattern also observed from plant diameter measurement, in which the biggest stem diameter was obtained from guava leaves compost treatment group (4.50-14.40mm) followed by neem leaves compost treatment group (6.97-11.17mm) in compare with manure as control (4.50-7.17mm). The stem diameter difference between the compost treatment group and control is statistically significant. The measurement of leaves lenght and width show that the leaves are slightly longer and wider in compost treatment groups in compare with control, while the other measured parameters such as number of leaves, and number of tillers did not show any different between compost treatment groups with control group.

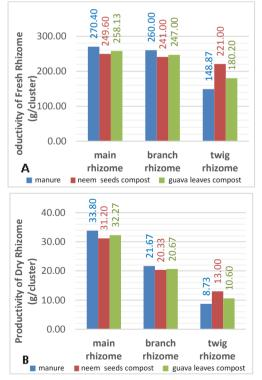
Productivity of temulawak based on rhizome weight and its ramification from both fresh and dry rhizome were shown in Graph 1. There are no statistically significant difference between 2 groups of compost treatment with control. Interestingly that the twig rhizome from neem seeds compost treated group yields the highest weight among all other treatment groups. This was confirmed by the results from total fresh rhizome (main, branch, and twig) weight measurement. Total weight of rhizome from neem seeds compost was the heaviest with 714.60g per cluster, whereas from guava leaves compost was 685.33g per cluster and from manure was 678.87g per cluster.

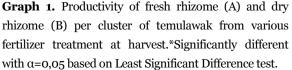
**Table 2.** The measured agronomy characters and morphology of temulawak from each fertilization treatment group at aged 1-5 months after planting.

Treatment	Months after planting					Months after planting				
	1	2	3	4	5	1	2	3	4	5
	Plant Height (cm)					Leaves Length (cm)				
Manure Neem	34.47 a	50.4 b	64.6 a	87.6 a	88.2 a	17.20 a	27.53 a	48.67 a	40.70 a	40.50 a
compost Guava	39.33 a	71.53 a	84.93 a	107.93 a	108.53 a	21.60 a	37.00 a	<b>44.93</b> a	49.73 a	49.53 a
compost	33.87 a	58.13 b	90.73 a	113.73 a	114.33 a	19.27 a	31.07 b	48.67 a	53.47 a	53.27 a
CV (%)	21.4	7.25 Stei	17.67 m Diameter	13.73 (mm)	13.65	19.76 5.09 12.55 11.29 11.34 Leaves Width (cm)				
Manure Neem	4.50 b	7 <b>.30</b> b	8.67 b	9.67 b	7.17 b	7 <b>.</b> 07 a	10.07 b	12.00 a	11.40 a	10.30 a
compost Guava	6.97 a	10.17 a	12.67 a	13.67 a	11.17 a	8.87 a	13.20 a	14.33 a	13.73 a	12.63 a
compost	4.50 b	6.60 b	15.90 a	16.90 a	14.40 a	7.73 a	11.13 b	15.20 a	14.60 a	13.50 a
CV (%)	15.57	17.32 Numl	13.85 per of Leave	12.82 s (sheet)	15.76	16.1	6.81 Nu	10.66 mber of Til	11.14 llers	12.15
Manure Neem	3.73 a	5.00 a	5.77 a	5.87 a	4.90 a	0.33 a	1.00 a	1.17 a	1.87 a	1.97 a
compost Guava	3.53 a	5.67 a	6.20 a	6.30 a	5.10 a	0.67 a	1.10 a	1.53 a	2.23 a	2.33 a
compost	3.73 a	5.00 a	6.00 a	6.10 a	4.90 a	0.03 a	0.67 a	0.77 a	1.23 a	1.30 a
CV (%)	14.76	7.44	6.56	6.45	8.04	129.9	37.74	42.1	38.56	38.34

Numbers followed by same letters in the same column indicate insignificant difference based on Least Significant Difference (LSD) Test at q=0.05

Difference (LSD) Test at  $\alpha$ =0,05.





## Discussion

In general, all plants including temulawak, require nutrients to grow and have a good productivity. The required nutrient mostly come from its availability in the soil where the cultivation done. In order to provide a sustainable nutrient in the soil, fertilization could be the best approach. However, the use of inorganic fertilizer in large scale raise some concern regarding its safety and environmental issue. Therefore, the use of organic compost as the fertilizer becomes more demanding.

Many research regarding the use of compost start to gain more interest. Compost could be derived from various part of plant through decomposing process. The composting process can be defined as biochemical process, where many kind of microorganisms decompose organic materials and turn it into humus, which has the same properties as manure (Gaur, 1982). Industrial organic waste after extraction could offer a promising approach for a new source of compost while giving the waste an added value. Neem seeds and guava leaves waste were used due to their rich of nutient and component required by temulawak. Neem seeds waste is considered to be a suitable candidate for an organic compost since it can help to increase the nitrogen and phosporous content in the soil (Lokanadhan *et al.*, 2012). Nitrogen (N), phosphorus (P) and potassium (K) are three components in the soil that are crucial for temulawak's rhizome growth (Nihayati *et al.*, 2013).

Guava leaves also consist N, P and K at certain level depend on the leaves age (Singh and Rajput, 1978) and the amount of N, P, K loss during the extraction process. However, despite those potential mineral loss during the extraction, the organic waste still consist some amount of N, P, K that can beneficially for temulawak plantation process. Leaves compost also improves soil structure and texture, which then lead to a better availability of nutrients, moisture, and air for plants.

The agronomy measurement conclude that both guava leaves and neem seed waste compost gave a better effect on vegetative growth parameter such as plant height, stem diameter, and leaves length and width, in compare to manure as control. Guava leaves are rich with nitrogen, phosphorus, and potassium, although the concentration is depending on month of growth (Singh and Rajput, 1978; Nautiyal, *et al.*, 2016) substantiate the result that guava leaves compost gives the best temulawak growth. Neem seed is also rich of nitrogen and phosphorus to give additional supply to the soil.

It is well known that to produce high quality plant, just as important as water and sunlight, nitrogen (N) content in the soil is also critical for the vegetative growth (Vince, 2001).

The lack of nitrogen are tightly linked for causing plant dwarfness. The better vegetative growth in groups of compost could be the result of nitrogen fulfillment from compost (Junita *et al.*, 2012). It is also supported by the fact that compost may contents more nitrogen than manure (Jones, 2006). Furthermore, Phosphorus (P) is needed to increased shoot growth under water deficit (Divito and Sadras, 2014), while temulawak is usually growth throughout the dry seasons. This explains our finding that the best result on plant height and stem diameter was obtained from guava leaves waste compost group followed by neem seed waste group. Another mineral containing compost that also play an important role to the results is Potassium (K). Potassium is involved in enzyme activation, protein synthesis, photosynthesis, osmoregulation, stomatal movement, energy transfer, phloem transport, cation-anion balance and stress resistance (Wang, *et al.*, 2013).

Rhizome productivity is the main yield of temulawak cultivation system. Rhizome is a plant storage place to keep photosynthesis product. There are some components which are crucial for photosynthesis process and their availability become highly needed. These component are, water (During and Dry, 1995), carbondioxide (Debona, et al., 2014), light (Li, et.al., 2014), nutrient for a building block (Fan, et al., 2014), and chlorophyll (Chen, 2014). The application of fertilizer ensure that plants will have enough building blocks to enter photosynthesis process. Nonetheless, compost fertilizer may provide more nutrient that could add an extra building blocks for plant photosynthesis. The amount of light and chlorophyll also play an important role for the photosynthesis process, supporting the facts that plant with longer and wider leaves produce a heavier rhizome. The neem seed compost treatment produce a temulawak plant with longer and wider leaves, which gives an inline result with the productivity measurement where temulawak with neem seed compost has the heaviest rhizome.

Taking all the results into account, compost fertilizers from guava leaves and neem seeds waste are potent to improve temulawak vegetative growth and productivity, respectively.

Since the results from the aforementioned conditions are failed to reach statistical significant differences with control, further research regarding the effective dosage are required. Even though currently there is no available data about the optimal amount of compost fertilizer for temulawak plantation, application of the correspond amount for *Curcuma longa* which is 30-40 tons/ha could be the first approach for further investigation (Jayashree, 2011).

## Conclusion

Compost from guava leaves extract waste gives positive benefit more for vegetative growth, while compost from neem seeds extract waste gives a better result for rhizome formation. In spite of the fact that statistical significance is failed to be obtained, compost treatment gives more positive result at certain parameter of measurement than manure treatment. It is concluded that guava leaves and neem seed extracts waste is still valuable and has a potential to be utilized as organic fertilizer.

#### Acknowledgement

The authors appreciate Eco-Camp Foundation that kindly provided sample of neem seed as a composition of compost which has been applied for the research.

## References

**Chen M.** 2014. Chlorophyll Modifications and Their Spectral Extension in Oxygenic Photosynthesis. Annual Review Biochemistry **83**, 317-340.

**Debona D, Rodrigues FÁ, Rios JA, Martins SC, Pereira LF, DaMatta FM.** 2013. Limitations to Photosynthesis in Leaves of Wheat Plants Infected by Pyricularia oryzae. Phytopathology **104(1)**, 34-39.

**Divitoa GA, Sadras VO.** 2013. How do phosphorus, potassium and sulphur affect plant growth and biological nitrogen fixation in crop and pasture legumes? A meta-analysis. Field Crops Researsch **156**, 161-171.

**During H, Dry PR.** 1995. Osmoregulation in water stressed roots: Responses of leaf conductance and photosynthesis. Vitis **34(1)**, 15-17.

Fan X, Xu D, Wang Y, Zhang X, Cao S, Mou S, Ye N. 2014. The effect of nutrient concentrations, nutrient ratios and temperature on photosynthesis and nutrient uptake by Ulva prolifera: implications for the explosion in green tides. Jounal of Applied Phycology **26(1)**, 537-544.

**Farombi EO, Shrotriya S, Na HK, Kim SH, Surh YJ.** 2008. Curcumin attenuates dimethylnitrosamineinduced liver injury in rats through Nrf2-mediated induction of heme oxygenase-1. Food and Chemical Toxicology **46(4)**, 1279-87. **Gajalakshmi S, Abbasi SA.** 2004. Neem leaves as a source of fertilizer-cum-pesticide vermicompost. Bioresource Technology **92(3)**, 291-296.

**Gaur AC.** 1982. A manual of rural composting. FAO/UNDP Regional Project RAS/75/005. Field Document No.15, FAO, Rome, Italy 102.

**Goel A, Kunnumakkara A, Aggarwal B.** 2008. Curcumin as "Curecumin": from kitchen to clinic. Biochemical Pharmacology **75(4)**, 787-809.

**Gorham J, Wyn Jones RG.** 1993. Utilization of Triticeae for improving salt tolerance in wheat. In: Towards the: Rationale Use of High Salinity Tolerant Plants. H. Leith and A.A. Massoum (Eds.). The Netherlands: Kluwer Academic Publications 27-33.

Jacob A, Wu R, Zhou M, Wang P. 2007. Mechanism of the Anti-inflammatory Effect of Curcumin: PPAR-gamma Activation. PPAR Research 2007, 89369.

Jayashree E, Kandiannan K, Prasath D, Sasikumar B, Senthil-Kumar CM, Srini-vasan V, Suseela-Bhai R, Thankamani CK. 2011. Turmeric. In: Jayashree, Ed. Kerala, India: ICAR-Indian Institute of Spices Research, Kozhikode 1-12.

**Jones C.** 2006. Comparisons of Manure, Compost, and Commercial Fertilizer. Presentation. Montana State Univesity.

**Junita F, Nurhayatini, Kastono D.** 2002. Pengaruh Frekuensi Penyiraman dan takaran Pupuk Kandang terhadap Pertumbuhan dan Hasil Patchouli. Jurnal Ilmu Pertanian UGM **1(9)**, 37-45.

**Kumar P, Padi S, Naidu P, Kumar A.** 2007. Possible neuroprotective mechanisms of curcumin in attenuating 3-nitropropionic acid-induced neurotoxicity. Methods and Findings Experimental and Clinical Pharmacology **29(1)**, 19-25.

Li T, Heuvelink TL, Dueck TA, Janse J, Gort G, Marcelis LF. 2014. Enhancement of crop photosynthesis by diffuse light: quantifying the contributing factors. Annals of Botany **114(1)**, 145-56. **Lokanadhan S, Muthukrishnan P, Jeyaraman S.** 2012. Neem products and their agricultural applications. Journal of Biopesticides 5 (Supplementary), 72-76.

**Nautiyal P, Lal S, Singh CP.** 2016. Effect of shoot pruning severity and plant spacing on leaf nutrient status and yield of guava cv. Pant Prabhat. International Journal of Basic and Applied Agricultural Research **14(3)**, 288-294.

Nihayati E, Wardiyati T, Sumarno S, Retnowati R. 2013. Rhizome yield of temulawak (*Curcuma xanthorrhiza* Roxb.) at N, P, K various level and N, K combination. Agrivita **35(1)**, 73-80.

**Rahardjo M.** 2010. Penerapan SOP budidaya untuk mendukung temulawak sebagai bahan baku obat potensial. Perspektif **9(2)**, 78-93.

**Ramalingum N, Mahomoodally MF.** 2014. The therapeutic potential of medicinal foods. Advances in pharmacological sciences **2014**, 354264.

**Simanungkalit RDM.** 2006. Prospek pupuk organik dan pupuk hayati di Indonesia. In Pupuk Organik dan Pupuk Hayati pp. 265-27. **Singh NP, Rajput CBS.** 1978. Effect of leaf age and position and fruiting status on guava leaf mineral composition. The Journal of Horticultural Science and Biotechnology **53(1)**, 73-74.

**Sumiwi SA, Sidik.** 2008. Temulawak (*Curcuma xanthorrhiza* Roxb) Botany, Etnobotany Chemistry, Pharmacology and There Benefit. Proceedings of The First International Symposium on Temulawak Bogor, Indonesia: Biopharmaca Research Center Bogor Agricultural University.

Thangapazham R, Puri A, Tele S, Blumenthal R, Maheshwari R. 2008. Evaluation of a nanotechnology-based carrier for delivery of curcumin in prostate cancer cells. International Journal of Oncology **32(5)**, 1119-23.

**Vance CP.** 2001. Symbiotic Nitrogen Fixation and Phosphorus Acquisition. Plant Nutrition in a World of Declining Renewable Resources. Plant Physiology **127(2)**, 390-397.

Wang M, Zheng Q, Shen Q, Guo S. 2013. The Critical Role of Potassium in Plant Stress Response. International Journal of Molecular Science 14(4), 7370-7390.