J. Bio. & Env. Sci. 2016



# Journal of Biodiversity and Environmental Sciences (JBES) ISSN: 2220-6663 (Print) 2222-3045 (Online) Vol. 9, No. 1, p. 367-375, 2016 http://www.innspub.net

**RESEARCH PAPER** 

OPEN ACCESS

# Hydro-priming effects on safflower under water limitation: Some physiological traits, grain and oil yields

Saeid Ghassemi<sup>1</sup>, Iraj Yaghoubian\*<sup>1</sup>, Yasser Yaghoubian<sup>2</sup>

<sup>1</sup>Department of Plant Eco-Physiology, Faculty of Agriculture, University of Tabriz, Tabriz, Iran. <sup>2</sup>Genetics and Agricultural Biotechnology Institute of Tabarestan, Sari Agricultural Sciences and Natural Resources University, Sari, Iran.

Article published on July 31, 2016

Key words: Hydro-priming, Oil yield, Safflower, Water stress

# Abstract

This experiment was conducted to evaluate the effects of hydro-priming durations on some physiological traits and yield of safflower (*Carthamus tinctorius* L.) under different irrigation treatments. The results indicated that leaf water content (LWC), membrane stability index (MSI), chlorophyll content index (CCI), maximum quantum yield of the PSII (Fv/Fm), grain yield, oil percentage and yield decreased, but leaf temperature (LT) increased with increasing water stress. LT declined, but LWC, CCI, grain yield, oil percentage and yield enhanced as a result of hydro-priming treatments. Hydro-priming had no significant effect on MSI and Fv/Fm.

\*Corresponding Author: Iraj Yaghoubian 🖂 yaghobian.i@gmail.com

# Introduction

Safflower (*Carthamus tinctorius* L.) is an annual plant from the Compositae family. This plant is one of the most important oil grain cultivated plants used for edible oil production in the world (Dwivedi *et al.*, 2005), and at the last century, has been cultivated mainly for the oil extracted from its grains (Corleto *et al.*, 1997). The oil content of its grain varies from 35 to 50 % (Camas *et al.*, 2007). Safflower commonly grows in semi-arid areas with temperate climates in many regions of the world and is used as industrial oils, spice and birdseed (Johnston *et al.*, 2002).

Environmental stresses such as drought may limit safflower performance in the field. Water deficit is a major constraint which reduces the productivity of crops. Iran is considered as one of the arid and semiarid areas in the world, thus selecting drought tolerant plants is a key goal for improving crop production in these conditions. Some of the deleterious effects of environmental stresses such as water limitation on crop performance may be also overcome by seed priming (Ghassemi-Golezani *et al.*, 2008).

Seed priming is a pre-germination treatment in which seeds are held at a water potential that allows imbibition, but prevents radicle extension (Bradford, 1986), and then seeds are dried back to the original moisture level (McDonald, 2000). Common priming techniques include osmopriming (soaking seeds in osmotic solutions such as polyethylene glycol), halopriming (soaking seeds in salt solutions) and hydropriming (soaking seeds in water). The beneficial effects of priming have been associated with various biochemical, cellular and molecular events including synthesis of RNA and proteins (Bray et al., 1989; Dell' Aquilaand Bewley, 1989). Priming also restores activities of enzymes involved in the cell detoxifying mechanisms such as super oxide dismutase, catalase and glutathione reductase in aged seeds (Bailly et al., 1997). These effects can lead to better stand establishment, more vigorous plants, better drought tolerance, earlier flowering, earlier harvest and higher seed yield (Harris et al., 2001; 2002).

However, the field responses of safflower to different hydro-priming durations, particularly under stressful conditions, were not documented. Based on various beneficial effects of seed priming, this research was carried out to evaluate the influence of hydro-priming durations on some physiological traits and oil yield of safflower under water stress.

# Materials and methods

A split plot experiment (using RCB design) with three replications was conducted in 2014 at a farm of the Hashtrood, East Azerbaijan, Iran (Latitude  $37^{\circ}28'$  N, Longitude  $46^{\circ}52'$  E, Altitude 1643 m above sea level) to evaluate the effects of hydro-priming durations on physiological performance, grain and oil yields of safflower (*Carthamus tinctorius* L.) under water stress. The climate is characterized by mean annual precipitation of 304.05 mm per year and mean annual temperature of 10°C. Irrigation treatments (I<sub>1</sub>, I<sub>2</sub>, I<sub>3</sub>, I<sub>4</sub>: irrigation after 60, 90, 120 and 150 mm evaporation from class A pan, respectively) were located in main plots and hydro-priming durations (0, 8 and 16 hours) were allocated to sub plots.

Each plot had 6 rows of 3 m length, spaced 25 cm apart. Before sowing, seeds were divided into three sub-samples, one of which was kept as control (non-primed,  $P_0$ ) and two other samples were soaked in distilled water at 20°C for 8 ( $P_1$ ) and 16 ( $P_2$ ) hours and then dried back to initial moisture content at room temperature of  $22\pm 2^{\circ}$ C. Seeds were treated with Benomyl at a rate of 2 g/kg before sowing. The seeds were then sown by hand on 1 May 2014 in 4 cm depth of a sandy loam soil. All plots were irrigated immediately after sowing, but subsequent irrigations were controlled by hand during crop growth and development as required. All physiological traits were measured at flowering stage:

#### Physiological traits

#### *Leaf water content (LWC)*

Leaves from three plants in each plot were cut, weighed and then dried in an oven for 48 h at 75°C and reweighed. Leaf water content (LWC) was determined as:

LWC (%) = ((FW – DW) / FW)  $\times$  100

Where FW is fresh weight and DW is dry weight.

# Leaf temperature (LT)

Just before irrigation, leaf temperature (°C) was measured by an infrared thermometer (TES-1327) in upper, middle and lower leaves of a plant from each plot. Mean temperature was calculated for each plot.

# Membrane stability index (MSI)

Membrane stability index (MSI) was determined according to Deshmukh *et al.* (1991). Leaf samples were cut into 10 discs of uniform size and taken in test tubes containing 100 ml of distilled water in two sets. One set was kept at 40°C for 30 min and another set at 10°C for 10 min and their respective electric conductivities were measured by a conductivity meter. The MSI was calculated as:  $MSI = (EC_{40°C} / EC_{100°C}) \times 100.$ 

#### Chlorophyll content index (CCI)

Chlorophyll content index (CCI) was recorded by a chlorophyll meter (CCM-200, Opti- Science, USA) in a plant from each plot. Chlorophyll fluorescence (Fv/Fm) was measured in leaves by a chlorophyll fluorometer (OS-30, OPTISCIENCES, USA) before irrigation of each plot. Dark-adapted leaves (30 min.) were initially exposed to the weak modulate measuring beam, followed by exposure to saturated white light to estimate the Fv/Fm.

### Grain and oil yields

At maturity, plants in 1 m<sup>2</sup> of the middle part of each plot were harvested and grain yield per unit area was determined. Oil was extracted from 10 g grains of each plot in petroleum ether for 5 hours using a soxhlet system according to the AOCS method (AOCS, 1993). Oil content was determined as a percentage for each sample and then oil yield per unit area was calculated as:

Oil yield = Grain yield × Oil percentage

#### Statistical analysis

Analysis of variance appropriate to the experimental design was conducted, using Gen Stat 12 software. Means of each trait were compared according to Duncan multiple range test at  $p \le 0.05$ . Excel software was used to draw Figs.

#### **Results and discussion**

Analysis of variance indicated that irrigation treatments and hydro-priming durations significantly influenced leaf water content (LWC), leaf temperature (LT) and chlorophyll content index (CCI). Howevermembrane stability index (MSI) and chlorophyll fluorescence (Fv/Fm) were significantly affected by irrigation treatments and hydro-priming had no significant effect on this traits (Table 1).

**Table 1.** Analysis of variance of the effects of hydro-priming durations on some physiological traits of safflower under different irrigation treatments.

		Mean Square				
Source of Variation	Df	LWC	LT	MSI	CCI	FV/FM
Replication	2	9.36	0.583	15.19	33.08	0.000686
Irrigation (I)	3	550.15**	469.852**	523.95**	334.67**	0.042921**
Error	6	8.40	11.102	13.01	18.08	0.002427
Hydro-priming (P)	2	99.36*	145.083**	46.86 <sup>ns</sup>	88.08*	0.003803 <sup>ns</sup>
$I \times P$	6	26.40 <sup>ns</sup>	$3.713^{ns}$	16.12 <sup>ns</sup>	1.97 <sup>ns</sup>	0.000410 <sup>ns</sup>
Error	16	23.43	3.764	15.76	15.83	0.001871
CV (%)	-	5.8	9.2	7.0	9.6	5.9

ns, \* and \*\*: No significant and significant at p<0.05 and p<0.01, respectively.

With decreasing water availability the LWC was decreased and that may depend on plant vigour reduction (Liu *et al.*, 2002).

The highest LWC was observed in  $P_2$ , However, there was no significant difference between  $P_1$  and  $P_2$  (Table 2).

The difference in relative water content may be resulted from the difference in cell wall elasticity (Johnson *et al.*, 1984). It has been reported that high relative water content is a mechanism of drought resistance (rather than drought escape) and it is believed that high relative water content is the result of higher osmotic regulation of tissue with lower elasticity (Ritchie *et al.*, 1990). Many important physiological and morphological processes, such as LWC, leaf enlargement, stomatal opening, and associated leaf photosynthesis are directly affected by the reduction of leaf turgor potential which accompanies the loss of water from leaf tissue (Jones and Turner, 1978). Thus, pre-hydration of seeds improved the uniformity of seedling emergence (Kibiteand Harker, 1991), and early achievement of maximum ground cover are essential for the efficient use of resources like water and light (Ghassemi Golezani *et al.*, 2008).

Treatments	LWC (%)	LT (°c)	MSI (%)	CCI	FV/FM
Irrigation					
$I_1$	<b>90.4</b> 4 <sup>a</sup>	$13.67^{d}$	64.11 <sup>a</sup>	47.67 <sup>a</sup>	0.8078 <sup>a</sup>
$I_2$	$86.67^{\mathrm{b}}$	17.56 <sup>c</sup>	<b>62.4</b> 4 <sup>a</sup>	44.11 <sup>ab</sup>	0.7600 <sup>ab</sup>
$I_3$	82.11 <sup>c</sup>	$22.33^{\mathrm{b}}$	$53.33^{\mathrm{b}}$	40.11 <sup>b</sup>	$0.7056^{\mathrm{b}}$
$I_4$	$72.33^{d}$	<b>30.</b> 44 <sup>a</sup>	48.00 <sup>c</sup>	33.44 <sup>c</sup>	0.6478 <sup>c</sup>
Hydro-priming					
Po	$80.50^{\mathrm{b}}$	24.67 <sup>a</sup>	55.17 <sup>a</sup>	$38.25^{\mathrm{b}}$	<b>0.7100</b> <sup>a</sup>
$P_1$	82.08 <sup>ab</sup>	$20.58^{b}$	56.67 <sup>a</sup>	43.33ª	<b>0.7375</b> <sup>a</sup>
$P_2$	<b>86.08</b> <sup>a</sup>	17.75 <sup>c</sup>	<b>59.08</b> <sup>a</sup>	<b>42.42</b> <sup>a</sup>	$0.7433^{a}$

Table 2. Means of safflower physiological traits influenced by irrigation and hydro-priming durations.

Different letters in each column indicate significant difference at  $p \le 0.05$ . I<sub>1</sub>, I<sub>2</sub>, I<sub>3</sub>, I<sub>4</sub>: irrigation after 60, 90, 120 and 150 mm evaporation from class A pan, respectively. P<sub>0</sub>, P<sub>1</sub> and P<sub>2</sub>: non-primed and hydro-primed seeds for 8 and 16 h, respectively.

With decreasing water supply, LT significantly increased. In contrast, hydro-priming significantly reduced LT of safflower plants. This effect may associated with decreasing relative water content (Table 2) and consequently reduction in stomatal conductance and transpiration (Siddique et al., 2000).During drought stress, leaves are subjected to both heat and water deficiency stress (Clarke et al., 1993). As a consequence of the reduction in transpiration rates of leaves, leaf temperature increases. Also, MSI was reduced by decreasing water availability. However, MSI under I1 and I2 was statistically similar. Hydro-priming had no significant effects on membrane stability (Table 2). Reduction in MSI under water stress related to membrane lipids peroxidation, membrane damage and ion leakage (Chadordooz-Jeddi et al., 2015). Thus, under water deficit, cell membrane subjects to changes such as penetrability and decrease in sustainability (Blokhina et al., 2003).

With increasing water stress CCI of safflower was decreased. The lowest CCI was recorded for I4. Hydro-priming increased the CCI, however, there was no significant difference between  $P_1$  and  $P_2$  (Table 2). Chlorophyll is the main pigment of photosynthesis in plants. To some extent, the chlorophyll content can reflect the photosynthesis rate of plant and it is strongly influenced by environmental factors (Qiu et al., 2007). The reduction of CCI was probably related with the enhanced activity of the chlorophyllase (Reddy and Vora, 1986) and inducing the destruction of chloroplast structure and the instability of pigment protein complex (Singhand Dubey, 1995). Water stress also decreased CCI in Avena species (Pandey and Baig, 2015). Beneficial effect of hydro-priming on CCI of plants from  $P_1$  and  $P_2$  seed lots could be attributed to early improvements in rate and uniformity of seed germination and seedling emergence (Ghassemi Golezani et al., 2010).

Rapid emergence of seedlings could lead to the production of vigorous plants with high CCI (Ghassemi Golezani *et al.*, 2008).

Maximum quantum yield of photo system II (Fv/Fm) decreased as a result of water stress. Difference between  $I_1$  and  $I_2$  and also  $I_2$  and  $I_3$  treatments was not significant for this trait. Fv/Fm was not affected by hydro-priming durations (Table 2). Drought stress affects photosystem efficiency and decreases quantum yield of photosystem II (Ahmed *et al.*, 2002; Pandey and Baig, 2015). This result may have been sustained by a decline in initial fluorescence values (F<sub>0</sub>) and

increase in maximum fluorescence values (Fm) under water stress. Changes in  $F_0$  value under water stress affect the probability of energy transfer from light harvesting complex to the PSII reaction center (Lotfi *et al.*, 2015). Reduction in Fv/Fm under water stress indicates that occurrence of chronic photo-inhibition due to photo-inactivation of PSII probably associated with the degradation of D<sub>1</sub> protein (Giardi *et al.*, 1996).

Grain yield, oil percentage and oil yield of safflower were significantly affected by irrigation and hydropriming, but the interaction of irrigation  $\times$  hydropriming was not significant for these traits (Table 3).

Table 3. Analysis of variance of grain and oil yield of safflower under irrigation and hydro-priming durations.

		Mean Square			
Source of Variation	Df	Grain yield	Oil percentage	Oil yield	
Replication	2	588.3	1.687	123.1	
Irrigation (I)	3	39235.7**	168.290**	9632.2**	
Error	6	1193.0	1.170	169.8	
Hydro-priming (P)	2	49345.7**	83.928**	9468.3**	
$I \times P$	6	$337.8^{\mathrm{ns}}$	4.262 <sup>ns</sup>	43.8 <sup>ns</sup>	
Error	16	800.8	5.111	171.3	
CV (%)	-	9.1	6.9	12.5	

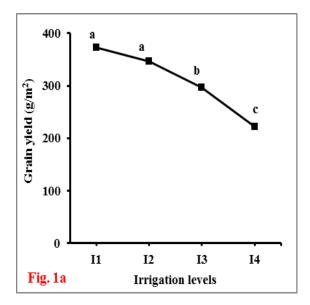
ns and \*\*: No significant and significant at p≤0.01, respectively.

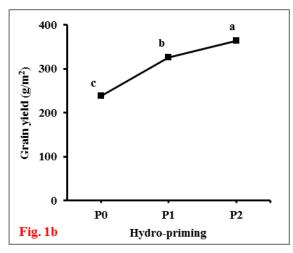
The highest and the lowest grain yields per unit area were obtained from irrigations after 60 and 150 mm evaporation, respectively. However, there was no significant difference between  $I_1$  and  $I_2$  treatments (Fig. 1a).

Drought mainly influences yield by limiting grain number by either influencing the amount of dry matter produced by the time of flowering (particularly in determinate plants) or by directly influencing pollen or ovule function, which leads to decreased grain-set (Prasad *et al.*, 2008).

Hydro-priming improved grain yield per unit area. The highest grain yield was recorded for  $P_2$  (Fig. 1b). The superiority of plants from hydro-primed grains in grain yield per unit area resulted from higher LWC and CCI and lower LT, compared with those from un-primed grains (Table 2).

Beneficial effects of hydro-priming on grain yield were also reported in rice (Farooq *et al.*, 2006) and pinto bean (Ghassemi Golezani *et al.*, 2010).





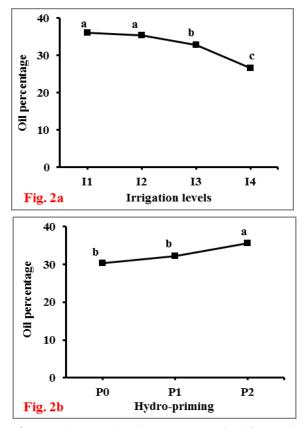
**Fig. 1.** Changes in grain yield of safflower in response to water stress (a) and hydro-priming (b)  $I_1$ ,  $I_2$ ,  $I_3$ ,  $I_4$ : irrigation after 60, 90, 120 and 150 mm evaporation from class A pan, respectively  $P_0$ ,  $P_1$  and  $P_2$ : nonprimed and hydro-primed seeds for 8 and 16 h, respectively.

Oil percentage (Fig. 2a) and oil yield (Fig. 3a) of safflower was similarly decreased as a result of water stress. However, differences in these traits between  $I_1$  and  $I_2$  treatments were not significant.

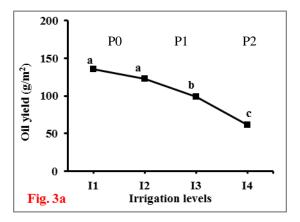
The low oil percentage due to water deficit (Fig. 2a) may be resulted from the short grain filling duration (Ghassemi-Golezani and Lotfi, 2013). Adequate irrigation during the vegetative stage, leaf development and grain filling stage can increase grain weight and oil storage.

Also, because of decreasing grain yield under water stress (Fig. 1a) oil yield per unit area considerably decreased (Fig. 3a). Hydro-priming significantly increased oil percentage (Fig. 2b) and oil yield (Fig. 3b) of safflower. Hydro-priming results in better growth a plant system protection against tension and increase in oil amount.

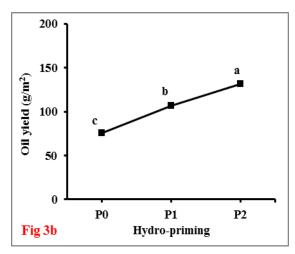
Ashrafi and Razmju (2009) in a study on safflower claimed that 6 hours of hydro-priming could improve the hydro-primed seeds physiologic and biochemical characteristics and this leads to increase in oil content of grains.



**Fig. 2.** Changes in oil percentage of safflower in response to water stress (a) and hydro-priming (b)  $I_1$ ,  $I_2$ ,  $I_3$ ,  $I_4$ : irrigation after 60, 90, 120 and 150 mm evaporation from class A pan, respectively  $P_0$ ,  $P_1$  and  $P_2$ : non-primed and hydro-primed seeds for 8 and 16 h, respectively.



In general, our results clearly showed that hydropriming, particularly hydro-priming for 16 hours, have positive and beneficial effect on physiological characters, grain yield and oil production of safflower. Therefore, hydro-priming as a simple and environmentally friendly method can be applied to improve field performance and oil yield of this plant.



**Fig. 3.** Changes in oil yield of safflower in response to water stress (a) and hydro-priming (b)  $I_1$ ,  $I_2$ ,  $I_3$ ,  $I_4$ : irrigation after 60, 90, 120 and 150 mm evaporation from class A pan, respectively  $P_0$ ,  $P_1$  and  $P_2$ : non-primed and hydro-primed seeds for 8 and 16 h, respectively.

### Conclusion

In conclusion, the results of the present study indicate that hydro-priming for 16 hours was the best seed pre-treatment to improve physiological traits and field performance of safflower.

#### References

Ahmed S, Nawata E, Hosokawa M, Domae Y, Sakuratani T. 2002. Alterations in photosynthesis and some antioxidant enzymatic activities of mungbean subjected to waterlogging. Plant Science **163**, 117-123.

**AOCS.** 1993. Official Methods and Recommended Practices. The American Oil Chemists Society, Champaign IL.

Ashrafi E, Razmjoo Kh. 2009. Effect of irrigation regimes on oil content and composition of safflower (*Carthamus tinctorius* L.) cultivars. Journal of the American. Chemical Society **8**7, 499-506.

**Bailly C, Benamar A, Corbineau F, Come D.** 1997. Changes in superoxide dismutase, catalase and glutathione reductase activities in sunflower seeds during accelerated ageing and subsequent priming. In: Ellis, RHM. Black, AJ. Murdoch and T. D. Hong (Eds). Basic and applied aspects of seed biology, Dordrecht: Kluwer Academic Publishers pp. 665-672. Blokhina O, Virolainen E, Fagerstedt KV. 2003. Anti-oxidative damage and oxygen deprivation stress. Annals of Botany **91**, 179-194.

**Bradford KJ.** 1986. Manipulation of seed water relations via osmotic priming to improve germination under stress conditions. Horticultural Science **21**, 1105-1112.

**Bray CM, Davison PA, Ashraf M, Taylor RM.** 1989. Biochemical changes during priming of leek seeds. Annals Botany **63**, 185-193.

**Camas N, Cirak C, Esendal E.** 2007. Seed yield, oil content and fatty acids composition of safflower (*Carthamus tinctorius* L.) grown in Northern Turkey conditions. Journal Faculty of the Agriculture, Kyushu University **22**, 98-104.

**Chadordooz-Jeddi A, Ghassemi-Golezani K, Zehtab-Salmasi S.** 2015. The Impact of Seed Size and Aging on Physiological Performance of Lentil under Water Stress. Journal of Plant Physiology and Breeding **5**, 13-21.

**Clarke N, Hetschkun H, Jones C, Boswell E, Marfaing H.** 1993. Identification of stress tolerance traits in sugar beet. In: Jackson, M. B. and C. R. Black (Eds). Interacting Stress on Plants in a Changing Climate, Springer-Verlag pp. 511-524.

**Corleto A, Alba E, Polignano GB, Vonghio G.** 1997. A multipurpose species with unexploited potential and world adaptability. The research in Italy. Paper presented at the IVth International Safflower Conference, Bari, Italy 2-7 June.

**Dell' Aquila A, Bewley JD.** 1989. Protein synthesis in the axes of polyethylene glycol treated pea seeds and during subsequent germination. Journal of Experimental Botany **40**, 1001-1007.

**Deshmukh PS, Sairam RK, Shukla DS.** 1991. Measurement of ion leakage as a screening technique for drought resistance in wheat genotypes. Indiana Journal of Plant Physiology **34**, 89-91. **Dwivedi SL, Upadhyaya HD,Hegde DM.** 2005. Development of core collection using geographic information and morphological descriptors in safflower (*Carthamus tinctorius* L.) germplasm. Genetic Resources and Crop Evolution **52**, 821-830.

**Farooq M, Basra SMA, Rehman H**. 2006. Seed priming enhances emergence, yield and quality of direct-seeded rice. Crop Management and Physiology **3**, 42-44.

**Ghassemi-Golezani K, Chadordooz-Jeddi A, Nasrullahzadeh S, Moghaddam M.** 2010. Effects of hydro-priming duration on seedling vigor and grain yield of pinto bean (*Phaseolus vulgaris* L.) cultivars. Notulaebotanicae Horti Agrobotanici ClujNapoca **38**, 109-113.

**Ghassemi-Golezani K, Sheikhzadeh-Mosaddegh P, Valizadeh M.** 2008. Effects of hydro-primingduration and limited irrigation on field performance of chickpea. Research Journal of Seed Science **1**, 34-40.

**Ghassemi-Golezani K, Lotfi R.** 2013. Influence of water stress and pod position on oil and protein accumulation in soybean grains. International Journal of Agronomy and Plant Production **4**, 2341-2345.

Giardi MT, Cona A, Gieken B, Kucera T, Masojidek J, Matto AK. 1996. Long-term drought stress induces structural and functional reorganization of photosystem II. Planta **199**, 118-125.

Harris D, Pathan AK, Gothka P, Joshi A, Chivasa W, Nyamudeza P. 2001. On-farm seed priming: using participatory methods to revive and refine a key technology. Agricultural System **69**, 151-164.

Harris D, Rashid A, Hollington PA, Jasi L, Riches C. 2002. Prospects of improving maize yields with 'on-farm' seed priming. In: Rajbhandari, N. P., J. K. Ransom, K. Adhikari and A. F. E. Palmer (Eds). Sustainable Maize Production Systems for Nepal, Kathmandu pp. 180- 185.

**Johnson RC, Ngutan HT, Croy LT.** 1984. Osmotic adjustment and solute accumulation in wheat genotypes differing in drought resistance. Crop Science **24**, 957-962. Johnston AM, Tanaka DL, MillerPR, Brandt SA, Nielsen DC, Lafond GP, Riveland NR. 2002. Oilseed crops for semiarid cropping systems in the northern Great Plains. Agronomy Journal **94**, 231–240.

**Jones MMN, Turner C.** 1978. Osmotic adjustment in leaves of Sorghum in response to water deficits. Plant Physiology **61**, 122–126.

**Kibite S, Harker KN.** 1991. Effects of seed hydration on agronomic performances of wheat, barley and oats in central Alberta. Canadian Journal of Plant Science **71**, 515-518.

Liu Y, Fiskum G, Schubert D. 2002. Generation of reactive oxygen species by mitochondrial electron transport chain. Journal of Neurochemistry **80**, 780-787.

Lotfi R, Pessarakli M, Gharavi-Kouchebagh P, Khoshvaghti H. 2015. Physiological responses of *Brassica napus* to fulvic acid under water stress: Chlorophyll a fluorescence and antioxidant enzyme activity. The Crop Journal **3**, 434-439.

**McDonald MB.** 2000. Seed priming. In: Black, M. and J. D. Bewley (Eds). Seed Technology and Its Biological Basis, Sheffield Academic Press pp. 287–325.

**Pandey HC, Baig MJ.** 2015. Acclimation of chlorophyll fluorescence activities under drought stress in *Avena* species. Range Management and Agroforestry **36**, 198-203.

**Prasad PVV, Staggenborg SA, Ristic Z.** 2008. Impacts of drought and/or heat stress on physiological, developmental, growth, and yield processes of crop plants. In: Segoe, R. D. and W. I. Madison (Eds). Response of crops to limited water: Understanding and modeling water stress effects on plant growth processes, USA pp. 301-355.

**Qiu D, Lin P, Guo SZ. 2007.** Effects of salinity on leaf characteristics and CO2/H2O exchange of *Kandelia candel* (L.) Druce seedlings. Journal of Forest Science **53**, 13-19. **Reddy MP, Vora AB.** 1986. Changes in pigment composition, hill reaction activity and saccharides metabolism in bajra (*Pennisetum typhoides*) leaves under NaCl salinity. Photosynthetica **20**, 50-55.

**Ritchie SW, Nguyan HT, Holaday AS.** 1990. Leaf water content and gas exchange parameters of two wheat genotypes differing in drought resistance. Crop Science **30**, 105-111. **Siddique RB, Hamid A, Islam MS.** 2000. Drought stress effects on water relations of wheat. Botanical Bulletin Academia Sinica **41**, 35–39.

Singh AK, Dubey RS. 1995. Changes in chlorophylla and b contents and activities of photosystems 1 and2 in rice seedlings induced by NaCl. Photosythetica31, 489-499.