

International Journal of Agronomy and Agricultural Research (IJAAR)

ISSN: 2223-7054 (Print) 2225-3610 (Online) http://www.innspub.net Vol. 9, No. 2, p. 190-197, 2016

RESEARCH PAPER

OPEN ACCESS

Investigation of GA₃ effect on *in vitro* micro propagation of potato varieties

Azhar Mehmood*1, Abbas Hussain Shah2, Azhar Hussain Shah4, Muhammad Sajid3, Habib Ahmad3

¹Department of Botany, GPGC, Mandian Abbottabad, Pakistan ²Department of Botany, GPGC, Mansehra, Pakistan ³Department of Genetics, Hazara University, Mansehra, Pakistan ⁴Department of Botany, Hazara University, Mansehra, Pakistan

Article published on August 31, 2016

Key words: GA₃, Potato, Nodal culture, MS media.

Abstract

In this investigation MS media supplemented with different concentrations of GA_3 viz. 0.00, 0.12, 0.25, 0.50, 0.75mg/L were used for in vitro micro propagation of potato varieties Cardinal and Desiree. The parameters included were percent sprout, plantlet height, number of nodes per plantlet, number of days to root initiation, and number of days to transferable height of the plantlets. Statistical analysis showed that the varieties, GA_3 concentration and varieties vs GA_3 concentration were highly significant for plant height, number of nodes per plantlet and number of days to transferable height of the plantlets. Plantlets developed in M.S media supplemented with 0.25 mg/L of GA_3 for Desiree and 0.12mg/L of GA_3 for Cardinal produce maximum plant height, more number of nodes, reduced no. of days to root initiation and took less number of days to transferable height of the plant. Plantlets developed in these treatments were healthy and vigorous than the plantlets developed in other treatments. The results have shown that sprout percentage was high in variety Cardinal and Desiree proved efficient in response of no. of days to transferable height of the plant.

* Corresponding Author: Azhar Mehmood 🖂 amabbasi71@gmail.com

Introduction

Potato (*Solanum tuberosum* L.) is tuberous crop, belongs to family Solanaceae. Potato exceeds only by wheat, rice and maize in the world production for human consumption (Ross, 1986; Ben Dowling, 1995). In term of dry matter production per hectare, potato is among the most productive crops (Malik, 1995).

Potato gives remarkably high yield and produces more edible energy and protein per unit area and time than many other crops (Kaur *et al.*, 2015). Nutritionally potato is best source of carbohydrate. It is major crop of Pakistan and three crops are grown. Because of importance of this crop, the UNO named 2008 as international year of the potato (IYP). During the year 2006-7 the area under potato cultivation was 0.131 million hectare with total production of 2.6 million tons (MINFAL 2006-7).

Although there was considerable increase over the time in area and production of crop in the country, the average yield is still lower than the potential. One reason for low yield is the infection of potato plant with large number of fungal, viral and bacterial diseases. Some virus can alone decrease yield by 40%, in combination with other virus the loss is 90% (Siddiqui *et al.*, 1996).

The potato is usually propagated by mean of tuber. However with conventional methods of vegetative propagation, potatoes are prone to pathogen i.e fungi, bacteria and virus, thereby resulting poor quality and yield. *In vitro* micro propagation can yield virus free plantlets. By improving tissue culture technique we can increase the yield of potato and other crops. Tissue culture technique provides the material free from virus and other pathogens (Blom Barnhoorn and Aartrijk, 1985).

In addition, *in vitro* micropropagation can be used for conservation, storage and easy distribution of potato germplasm (Chaudhary and Mitta, 2014).

Efficient plant regeneration depends upon several factors including the composition of culture media, concentrations of growth hormones and especially the genotype of the explants (Madhu *et al.*, 2014).

In tissue culture different media are used. M.S media is widely used in micropropagation as it shows best results for all vegetable, fruits and ornamental plants.

The different cultivars of same genus may show different response to media. Plant regulators are the important component of the media. The role of balanced plant hormone is also important for maintaining the growth and physiology of potato microplants.

These are used in micromolar concentration, but it is very much effective in regulating physiology of plants including height, leaf expansion and stem elongation (Venkatasalam *et al.*, 2015).

 GA_3 is one of the important plant hormone used in micro propagation. It stimulates growth and elongation of cell. GA promotes cell division by stimulating cells in G1 phase to enter the S phase and by shortening the duration of 'S' phase (Liu & Loy, 1976). Kiapour *et al.*, 2015 reported that the application of gibberellin and titanium nanoparticles improve the negative effects of the stress in basil (Ocimum basilicum).

Keeping in view of economic value of potato crop and important role of GA_3 on *in vitro* micro propagation of potato the present study was made. Desiree and Cardinal widely popular varieties were chosen for the present study. These varieties are suitable to agro climatic condition of our country.

The main focus was to formulate cost effective protocol for rapid multiplication of virus free plantlets in shortest possible time and study the variations in requirement of phytohormone for two varieties.

Materials and methods

Study Site

The research work was conducted at tissue culture lab. Hazara Agricultural research Station Abbottabad, Khyber Pakhtunkhwa, Pakistan.

Study Design, Plant material and treatments

A completely randomized design was used with variety and treatment as two factors.

It comprised of five treatments consisting of MS media supplemented with different concentrations of GA_3 viz. T1 (0.00mg/L, T2 (0.12mg/L), T3 (0.25mg/L), T4 (0.50mg/L) and T5 (0.75mg/L) with four replications for each.

The certified seeds of varieties Cardinal and Desiree were obtained from HARS Abbottabad. The plants were grown in sterile conditions and placed in thermotherapy. The meristem tips with 0.3mm length were excised with sterile needle and razor under dissecting microscope and placed in test tubes containing liquid M.S media.

The meristem derived plantlets were multiplied through stem cutting containing single node. Nodal culture results in production of true to type and nodal explants had maximum regeneration. For nodal culture the media was solidified with 8g/L agar and 30 gram sugar and pH was adjusted at 5.8 and autoclaved at 121°C for 15 minutes.

After autoclaving different concentration of filtered GA_3 was added to five different flasks. GA_3 was added after autoclaving because autoclaving and microwaving appeared to reduce GA_3 activity (Tisserat *et al.*, 1992).

Under aseptic conditions in culture room single node cutting were excised from *In vitro* plantlets (Fig. 1). The nodal cuttings were then inoculated on fresh medium (Fig. 2). There were five treatments, (T1, T2, T3, 4 & T5) which were replicated four times. Ten test tubes were cultured for each replication.

Thus total 200 test tubes were cultured for each variety. After culturing the test tubes were shifted to growth chamber.

The growth chamber was maintained at 25°C providing 16 hrs photoperiod of 200 lux light intensity. The growth of inoculated explants was monitored regularly.



Fig. 1. Preparation of media.



Fig. 2. Excision of nodes.

Measured Parameters

The parameters were Percent sprouting, plant height (cm), number of nodes per plant, number of days to root initiation & number of days to transferable height of the plant. The evaluations were performed on weekly basis for four consecutive weeks except for number of days to root initiation. At the end of four week the results were compiled averaged and expressed as a mean for each treatment of GA₃.

Data Analysis

Data was analyzed statistically by a computer program MSTATC and various treatment means were compared by applying Least Significant Differences (LSD) test (Steel and Torrie, 1980).

Results and discussions

The effect of different concentrations of GA_3 on *in vitro* different parameters is shown in the table 1. The effect of different concentrations of GA_3 as well as the interaction between cultivar and GA_3 concentrations were significant (p<0.05) for most of the studied parameters.

Variety	Treatments	Percent	Plant height	No. of initiation	Days to root	No. of days to transferable height
Desiree	T1	78.03 E	5.00 D	5.00 D	7.22 AB	32.20 A
	T2	79.00 DE	7.75 BC	5.90 BC	6.37 CD	28.53 B
	T3	80.08 D	10.30 A	7.35 A	6.12 CD	23.03 F
	T4	79.50 DE	9.73 A	5.37 BCD	6.00 CD	24.48 E
	T_5	79.00 DE	8.53 B	4.25 E	6.25 CD	26.43 D
Cardinal	T1	82.00 C	7.00C	6.00 B	7.50 A	32.13 A
	T2	84.00 AB	10.00 A	7.40 A	6.27 CD	27.00 CD
	T3	85.00 A	9.85 A	6.90 A	5.90 D	28.18 BC
	T4	83.00 BC	8.63 B	5.2 CD	6.00 CD	28.8-0 BC
	T_5	82.00 C	7.53 C	4.22 E	6.00 CD	29.25 B
LSD	0.05	1.547	0.9137	0.7832	0.7513	1.249

Table 1. Percent sprout, plant height, & No. of nodes/plant observed at various levels of GA₃ on potato cultivar Cardinal and Desiree.

Means followed by different letters within columns are statistically different at .05 level of significant by using LSD test.

Percent sprouting

The results have shown that both treatment and variety were statistically significant at 5% level of probability. The highest percent sprouting (85.00 %) was obtained from T₃ (0.25 mg L⁻¹ of GA₃) treatment for Cardinal, followed by T₂ and T₄ of the same cultivar. while lowest percent sprouting (78.03%) was observed in the control treatment for Desiree cultivar. The treatment T₃ with 0.25 mg L⁻¹ of GA₃ was proved as a best treatment for both the cultivars.

The interaction between variety and treatments revealed non-significant difference. The maximum percent sprouting (85%) was recorded in Cardinal in T3, while maximum percent sprouting recorded in the variety Desiree was 80% in T3.

The minimum percent sprouting was found in control treatment of Desiree cultivar. Most of the treatments of the Cardinal showed higher percent sprouting than the Desiree (Fig. 3). The difference in the percentage sprout may be due to genetic diversity. Similar results have been reported by Akhtar *et al.*, (2006) that variety Cardinal shows higher regeneration than Desiree and other cultivars. High regeneration capacity of cultivar Cardinal has been reported by Hussain *et al.*, (2005).



Fig. 3. Inoculation of explant.

Plantlets height (cm)

The data regarding the plantlet height at different level of GA_3 reflect that plantlets attain more height with increase in the concentration of GA_3 as compared to control treatment but too high concentration of GA_3 resulted to weak and tender plantlets. The tallest plantlets (10.3 cm) were produced when (T3) 0.25 mg L^{-1} of GA_3 was applied to the medium in the cultivar Desiree followed by (T2) 0.12 mg L^{-1} and (T3) 0.25 mg L^{-1} of GA_3 treatment of Cardinal (Fig. 4). T1 (control) of the Desiree produced shortest plant and showed significant difference from rest of the treatments of Desiree and Cardinal.



Fig. 4. Desiree plantlets cultured in different concentration of GA₃.

Interaction between varieties and treatments showed significant difference. The cultivar Desiree produced tallest plants (10.30cm and 9.725cm) when medium was supplemented with 0.25 (T3) and (T4) 0.50 mg L⁻¹ of GA₃ and Cardinal produced tallest (10cm and 9.85cm) plantlets in the medium with (T2) 0.12 and (T3) 0.25 mg L⁻¹ of GA₃. The plantlets produced in these growth regulator treatments were taller than the control and other treatments (Fig. 5).




Fig. 5. Cardinal plantlet cultured in T₅ produced with long internodes and weak stem.

It was reported by Rabbani *et al.*, (2001) that maximum shoot length was obtained in Desiree plant when 4mg L⁻¹ was applied to the MS medium.

it was observed that higher In our study concentration of GA3 resulted to a weak and narrow stem (Fig. 6) which results in the low growth in the green house. It is required that plantlet must be healthy. Therefore 0.25mg L⁻¹ is the best treatment for Desiree and 0.12 mg L-1 of GA3 for Cardinal variety. The plantlets in the control treatments were 5 and 7 cm in the cultivars Desiree and Cardinal respectively. These results are in line with finding of Novak et al., (1983) who studied that medium supplemented with low concentration of growth regulators may be beneficial to shoot growth and Farhatullah et al., (2007) studied that Desiree plantlets produce tallest shoot when medium is supplemented with 0.248 mg L⁻¹ of GA₃.



Fig. 6. Cardinal plantlets cultured in T2 (Vigrous & healthy plantlets).

Number of nodes per plantlets

The results indicated that the cultivars, GA_3 concentration and their interaction were statistically significant at 5% level of probability. Maximum number of nodes per plants (7.40) were produced by GA_3 at 0.12mg L⁻¹ (T2) for Cardinal cultivar, followed by T3 (7.35) of Desiree and T3 (6.9) for Cardinal variety. It was indicated that the moderate dose of GA_3 is effective for increase in number of nodes. Lowest number of nodes was obtained in T5 of

Cardinal and T5 & T1 of Desiree variety. Increase in the number of nodes increases the rate of in vitro micro propagation of the plant. It was studied by Rabbani et al., (2001) that number of nodes was not significantly affected by GA3 concentrations. In our study it was observed that GA₃ affected number of nodes in moderate concentration while higher concentration of GA3 did not increase the number of nodes. Our results are in agreement with previous study conducted by Bostan and Demirci (2004). They observed that highest number of nodes was obtained from 0.00/0.50 mg L⁻¹ BA/GA₃ Granola, Pasinler 92 and 0.00/0.25 mg L⁻¹ BA/GA₃ treatments for Caspar cultivar of potato. Adhikari et al., (2005) reported that potato cultivar Multa and Petronese developed in a medium with 0.1 ppm gibberellic acid had more number of nodes than the plantlets developed in other media. It can be concluded that treatment (T₃) with 0.25 mg L⁻¹ of GA₃ is best treatment for cultivar Desiree and (T2) 0.12 mg L-1 is the best treatment for Cardinal variety of potato to increase the number of nodes per plantlet. Miller et al., (1985) studied that combination of 1mg/L of GA₃ + 0.1mg/L NAA was more effective in increasing the number of node.

Days to root initiation

Data on number of days to root initiation reveals that numbers of days to root initiation were significantly different for different concentration of GA₃. Interaction among treatments and different concentration of GA₃ showed non-significant difference. Minimum number of days (5.90 and 6.275) to root initiation was observed in the treatments T₃ and T₂ of Cardinal variety whereas minimum number of days (6 and 6.12) to root initiation in the cultivar Desiree was observed in the treatments T₄ and T₃ respectively.

Maximum number of days (7.50) and (7.225) to root initiation was observed in the treatment T1 (control) of cultivars Cardinal and Desiree respectively. These results showed that GA_3 application decrease the number of days to root initiation. The treatments T1 (control) of both cultivars Desiree and Cardinal showed significant difference from most of the treatments of both cultivars. The treatments T₃ and T₄ for Desiree and T₂ and T₃ of Cardinal are recommended as the best treatments. Adhikari *et al.*, (2005) noted that plantlets developed in the MS media supplemented with 0.1 ppm of GA₃ in the cultivar Multa and Petronese have better rooting than the plantlets developed in other media. Faratullah *et al.*, (2007) has studied that the addition of GA₃ to MS medium enhanced root initiation in the cultivar Desiree of potato. Early initiation of root affects the growth of the plantlets. Because the micro propagated plants are transfer to soil, it is required that plantlet must be better rooted.

Number of days to transferable height of the plantlets

The data pertaining to number of days to transferable height of the plantlets showed that both the varieties and various concentrations of GA3 and their interaction were statistically significant at 5% level of probability. Minimum number of days (23.03) to transferable height of the plantlets was obtained at concentration level of 0.25 mg l-1 (T3) followed by 0.50mg L-1 (T4) of Desiree variety. Maximum number of days (32.20 and 32.13) to transferable height of the plantlets was observed in control treatments (T1) of Desiree and Cardinal respectively. The control treatments were different significantly from other treatments (Fig.7). The treatments T3 of Desiree differ significantly from rest of the treatments. The interaction between varieties and treatments were highly significant and revealed that both the variety behaved differently. The results indicated that Desiree variety took less number of days to transferable height of the plantlet than the Cardinal. The minimum numbers of days (23.03) to transferable height of the plantlet in Desiree variety were observed in T₃. Whereas minimum numbers of days (27.00) to transferable height of the plantlet were found in T2 of the Cardinal variety. The variable response of two varieties is due to genetic diversity. The treatments T3 and T2 are recommended as best treatments for Desiree and Cardinal Varieties to decrease the number of days to transferable height of the plantlets.

The above data helped us to conclude that the use of GA_3 in the media has reduced the number of days to transferable height of the plantlets. Webb *et al.*, (1983) reported that the addition of GA to the MS medium enhanced shoots.

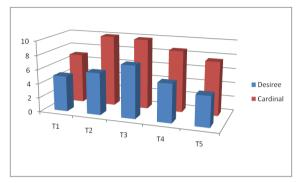


Fig. 7. Effect of GA₃ on Plantlet height of two varities of potato.

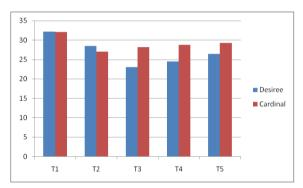


Fig. 8. Effect of GA3 on number of days to transferable height of the planlets.

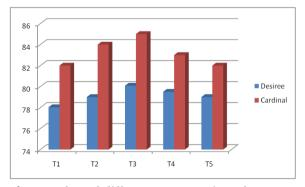


Fig. 9. Effect of different concentration of GA3 on Percent sprout in potato plant.

Conclusion

The response of different concentrations (0.00, 0.12, 0.25, 0.50 and 0.75 mg L^{-1}) of GA₃ on *in vitro* micro propagation of two potato varieties, Desiree and Cardinal was evaluated in present study.

Results have shown that there were significant differences among treatments and cultivars for most of the growth parameters (p<0.05) under study. From the above discussion, it is revealed that a genotype is dependent on in vitro protocol for the micro propagation. We assume that the findings from the study presented here provide efficient protocol for micro propagation of healthy and disease free potato plants. On the basis of results obtained from above experiments, it is recommended that T3 (0.25 mg L⁻¹ of GA₃) is the best treatment for Desiree and T2 (0.12 mg L⁻¹ of GA₃) for Cardinal variety. These treatments have shown best performance for most of the growth parameters. The variable response of two varieties was due to genetic diversity which leads to in vitro regeneration response. The use of this protocol on commercial scale can lead to production and distribution of virus free seeds of potato.

Acknowledgment

Hazara University, Mansehra and Hazara Agriculture Research Station are highly acknowledged for their facilitation and support, in making this research project possible.

References

Adhikari DC, Ranjit M, Pant B. 2005. *In vitro* propagation of potato (*Solanum tuberosum* L.). Botanica orientalis. 5th issue, Deppt of Botany Tribuvan Universitry, Kathmandu, Nepal.

Akhtar N, Munawwar MH, Hussain M, Mahmood M. 2006. Sterile shoot production and direct regeneration from the nodal explants of potato cultivars. Asian Journal of plant Sciences **5**, 885-889.

Anonymous. 2007. Agiculture Statistics of Pakistan. Ministry of Food, Agriculture and Livestock Division Economic Wing, Islamabad Pakistan.

Ben Dowling. 1995. Developing advanced seed potato technology. Australian Agribusiness Review Volum-3 No. 2.

Blom-Barnhoorn GJ, **Aartrijk V.** 1985. The regeneration of plants free of LSV and TBV from infected *Lilium* bulb-scale explants in the presence of virazola. Acta Horticulturae **164**, 163-168.

Bostan H. Demirci E. 2004. Obtaing PVX, PVY and PLRV-free micro tuber from Granola, Pasinier 92 and Caspar potato cultivars. *Pakistan journal* of biological sciences **7(7)**, 1135-139.

Chaudhary B, Mitta P. 2014. The Effects of Different Concentrations and Combinations of Growth Regulators on the Micro propagation Of Potato (Solanum Tubrosum) **1(4)**, P-ISSN 2349-1817.

Farhatullah, Abbas Z, Abbas SJ. 2007. In vitro effects of gibberelic acid on morphogenesis of potato explant International Journal of Agriculture and Biosciences 9, 181-182.

Hussain I, Muhammad A, Chaudhry Z, Asghar R, Saqlain M, Rashid H. 2005. Morphogenic potential of three potato cultivars from divers explants, A Prerequisite in genetic manipulation. Pakistan Journal of Botany **37**, 889-898.

Kaur M, Kaur R, Sharma C, Kaur N, Kaur A. 2015. Effect of growth regulators on micro propagation of potato cultivars. African Journal of Crop Science **3(5)**, 162-164.

Kiapour H , Moaveni P, Habibi D, Sani B. 2015. Evaluation of the application of gibbrellic acid and titanium dioxide nanoparticles under drought stress on some traits of basil (*Ocimum basilicum* L.) International Journal of Agronomy and Agricultural Research **6(4)** 138-150.

Liu PBW, Loy JB. 1976. Action of gibberelic acid on cell proliferation in the sub apical shoot meristem of water melon seedlings. American Journal of Botany **63**, 700-704.

Madhu SV, Savithramma DL. 2014. Standardization of high efficient and rapid regeneration protocol for Agrobacterium mediated transformation of tomato (Solanum lycopersicum L.) cv. Pusa Ruby, Vaibhav and Arka Meghali. International Journal of Agronomy and Agricultural Research **5(5)**, 161-169. **Malik NJ**. 1995. Potatoes in Pakistan: A Hand book. Pak-Swiss potato Development Project, PARC, Islamabad Pakistan.

Miller PR, Amirouche L, Stuchbury T, Mathews S. 1985. The use of plant growth regulators in micro propagation of slow growing potato cultivars. Potato Research **28(4)**, 479-486.

Murrashige T, Skoog F. 1962. A revised medium for rapid growth and bioassay with tobacco tissue culture. *Physiol. Plant* **15**, 473-497.

Novak FJ, Zadina, Horackova V, Maskova I. 1980. The effect of growth regulators on meristem tip development and *in vitro* multiplication of (*Solanum tuberosum* L.) plants. Potato Res **23**, 155-66.

Rabbani A, Askari B, Abbasi NA, Bhatti M, Quairishi A. 2001. Effect of growth regulators on *in vitro* multiplication of potato International journal of agriculture & biology **3**, 181-82.

Ross H. 1986. Potato breeding-problems and prospectives. Journal of Plant Breeding **13**, 1-132.

Siddiqui SU, Chaudhary MF, Anwar R. 1996. In vitro preservation of potato (*Solanum tuberosum* L.) germplasm. Pakistan Journal of Botany **28**, 37-40.

Steel RGD, Torrie JH. 1980. Principles and procedure of statistics. 2nd Ed. Mc Graw Hill book company Inc. New York pp. 507.

Tisserat B, Jones D, Gallatta PD. 1992. Microwave sterilization of plant tissue culture media. Horticultural Science **27(4)**, 358-361.

Venkatasalam EP, Latawa J, Chakrabarti SK, Pandey KK, Sood R, Thakur V, Sharma AK, Singh BP. 2015. Standardisation of medium for micro propagation of recalcitrant Potato (*Solanum tuberosum* L.) Cultivar kufri Jyoti. Potato Journal **42(2)**, 116-123.

Webb KJ, Osifo EO, Henshaw GG. 1983. Shoot regeneration from leaflet discs of six cultivars of potato. Plant Science Letters **30**, 1-8.