

Journal of Biodiversity and Environmental Sciences (JBES) ISSN: 2220-6663 (Print) 2222-3045 (Online) Vol. 7, No. 1, p. 164-172, 2015 http://www.innspub.net

OPEN ACCESS

Larvicidal efficacy of four indigenous ornamental fish species of lake kolleru, India

J. Chandra Sekhara Rao, K. Govinda Rao, Ch. Sebastian Raju, G. Simhachalam*

Department of Zoology & Aquaculture, Acharya Nagarjuna University, Nagarjuna Nagar, Guntur (AP), India – 522 510

Article published on July 12 2015

Key words: Ornamental fish, Larvivorous fish, Lake Kolleru, Mosquito larvae.

Abstract

A study was conducted to assess the larvivorous potential of the indigenous ornamental fish fauna of Lake Kolleru (Andhra Pradesh, India), a wetland of international importance. Indigenous larvivorous fishes have potential for regulating mosquito larvae. The mosquito larval preference of four indigenous larvivorous fishes (*Amblypharyngodon mola, Colisa lalia, Mystus bleekeri* and *Rasbora daniconius*) was assessed to highlight their importance in mosquito control management. The fishes consumed a considerable amount of mosquito larvae in laboratory conditions. The consumption rate of mosquito larvae by four different indigenous fish species of ornamental value under laboratory condition revealed that, among the four species, mean consumption of the *Rasbora daniconius* is highly significant (P<0.01) followed by *Colisa lalia* and *Amblypharyngodon mola* (P<0.05). Overall mean consumption of *Mystus bleekeri* for three hours is not significant but it showed a significant consumption at 2nd and 3rd hour. These fishes can be used as biological control agents in the wetlands and allied mosquito larval habitats.

*Corresponding Author: G. Simhachalam 🖂 chalamgp@yahoo.co.in

Introduction

Among the live feeds that fish consumes, mosquito larvae are one of the most favorite food items for the larvivorous fish. Fish that are predators of the immature stages of mosquitoes are referred to as larvivorous fish. Biological control refers to the introduction or manipulation of animals to suppress the population of vector. A wide range of organisms helps to regulate mosquito populations naturally through predation, parasitism and competition. Among all the biological control agents, larvivorous fish are the most common and widely used in vector control. Biological control using larvivorous fish was important to malaria control programmes in the 20th century, particularly in urban and periurban areas for immediate use in developed and developing countries (Gratz and Pal, 1988). Approximately 315 fish species under 7 genera are reported to have larvivorous nature and using larvivorous fish in malaria control is a renewed strategy (Ghosh and Dash, 2007). As a biological control agent larvivorous fish are being used extensively all over the world since the early 1900s (pre DDT era) (Raghavendra and Subba Rao, 2002). They have been demonstrated to be very effective at reducing larval population of mosquitoes in various parts of the world, in a variety of habitats from small plastic containers (Conor, 1922) to complex natural ecosystems including coastal wetland habitats (Morton et al., 1988).

Many types of fish have been used in mosquito control programmes worldwide (Walton, 2007). Various indigenous fish species have been used for mosquito control in different parts of the world (Kim *et al.*, 1994). Mosquito control and indirect augmentation of aquaculture economics are the dual benefits provided by these native larvivorous fish (Sharma and Ghosh, 1994). According to Waage and Greathead (1988) selection of biological control agents should be based on their potential for unintended impacts, self-replicating capacity, climatic compatibility, and their capability to maintain very close interactions with target prey populations. Job (1940) explained the characteristic features of the larvivorous fish, according to him fish must be small, hardy and capable of getting about easily in shallow waters among thick weeds where mosquitoes find suitable breeding grounds. They must breed freely and successfully in confined waters. Larvivorous fish should be surface feeders and carnivorous in habit and should have a predilection for mosquito larvae even in the presence of other food materials. Recognizing the high larvivorous potential of Gambusia affinis, it was purposely introduced from Southern USA to various countries in the world (Chandra et al., 2008). Beginning in 1908, another larvivorous fish, Poecilia reticulata from South America was also introduced for malaria control into British India and many other countries (Raghavendra and Subba Rao, 2002). Gambusia is a voracious and highly aggressive fish that compete with the native fish very successfully for viable food and space. Gambusia essentially depletes all large zooplankton while rotifers and phytoplankton densities increase (Hurlbert and Mulla 1981; Bence 1988). Both Gambusia and Guppy being invasive in nature (Rehage et al., 2005; Manna et al., 2008) may compete with the indigenous fish species as well as other aquatic organisms that use mosquito larvae as food. In a list of studies related to the use of fish for mosquito control, as mentioned by Laird (1970), 719 studies had been carried out during 1901 - 1966. The genera of larvivorous fish studied for their efficacy to prey on mosquitoes include Aplocheilus, Colisa, Chanda. Oryzias, Danio, Macropodus and Xenentodon (Chandra et al., 2008).

Haq *et al.* (1993) reported 24 species of larvivorous fish of which *Rasbora daniconius, Esomus danricus* and *Colisa fasciatus* are potential larvivorous and play a significant role in controlling mosquito breeding in Shajahanpur district of Uttar Pradesh. Sharma (1994) assessed the larvivorous capacity of six indigenous fish *viz. Puntius ticto, Colisa fasciatus, Aplocheilus panchax, Rasbora daniconius, Chanda nama* and *Esomus danricus* from Haryana. Das (2013) assessed the larvivorous efficiency of 5 native indigenous fish species from north India *viz. Mystus* bleekeri, Channa stewartii, Rasbora daniconius, Colisa fasciatus and Danio aequipinnatus. Gupta and Banerjee (2013) compared the mosquito biocontrol efficiency of Poecilia reticulata and Aplocheilus panchax, two popular fish species which so far have been used for mosquito biocontrol here in India. Study of the predation efficiency in relation to fish size and larval size has revealed significant better predation efficiency of Aplocheilus panchax over Poecilia reticulata in all size groups. Channa gachua, commonly available snakehead fish is very efficient at mosquito larval control (Phukon and Biswas, 2011). Considering the importance of indigenous fish fauna as mosquito control agents, the present work was initiated to assess the larvivorous potential of the 4 indigenous ornamental fishes commonly available in Lake Kolleru.

Materials and methods

Gut content Analysis

Larvivourous nature of fish was tested depending on the consumption of mosquitoes in their natural habitats. Gastrointestinal content of the selected species was analyzed. For this, fishes were transferred to the laboratory and stored in plastic tubs. Active fishes were transferred to glass aquaria for analyzing their faecal matter. Faecal matter was collected and placed on a watch glass. Excess water was removed with filter paper. Glyserine was added to this material and observed under a steriozoom microscope. After analyzing the gut content and based on the dietary food items recorded, 4 species were selected for the experiment.

Experimental design and Collection of mosquito larvae from natural habitats

Four indigenous larvivorous ornamental fish species from Lake Kolleru *viz. Amblypharyngodon mola*, *Colisa lalia*, *Mystus bleekeri* and *Rasbora daniconius* and size ranging from 6 – 10 cm were selected for the present experiment to assess the efficacy of mosquito larvae control. The experiment was carried out during monsoon season in the month of July in order to obtain adequate number of mosquito larvae. Larvae were collected from the stagnant waters by small plankton net in and around Acharya Nagarjuna University Campus. Fishes selected were reared separately in glass aquaria for week days and fed with pellets of commercial aquarium fish food. Prior to the actual experiment, fishes were starved for 1 day.

Larval culture in Laboratory

Larvae were also reared in the laboratory in a plastic tub of 25 liter capacity. Tub was filled with freshwater and pieces of potato were placed in the tub along with cow dung and it was left undisturbed for 6 days. Attracted to this microhabitat, mosquitoes came and laid eggs and large number of mosquito larvae was found in one week. Larvae were collected by a small scoop net to feed the experimental fish.

Feeding trail

Rate of predation was determined in a glass jar of 3 liters capacity. A total number of 100 larvae were introduced in to the beaker and fish was allowed to predate upon the larvae for 3 hours at a stretch in the glass jar with 5 replicates. Number of larvae consumed by each fish was recorded at one hour interval. Pooled data on larval consumption of fish was statistically analyzed.

Results and discussion

Present study revealed the occurrence of 22 larvivorous fish fauna from 8 orders (Table 1 and Figs. 1-2) out of 60 ornamental fishes recorded by Rao et al., (2013) from lake Kolleru (Fig. 4). After analyzing the faecal contents of major portion of remains of mosquito larvae and pupae, it is evident that faecal matter in the aquarium tank of Aplochcheilus panchax contained major part of the mosquito larval remains followed by Rasbora daniconius, Amblypharyngodon mola, Colisa lalia, Mystus bleekeri and Puntius ticto, Puntius chola and Puntius sophore. Details about the food item types examined under the in the selected fish species were presented in Table 2. Feeding potential of a larvivorous fish towards immature stages of mosquitoes can be tested depending on the

consumption of larvae alone or along with the alternative food material under their natural habitats. Gastrointestinal material food items of a particular fish are the indicators of the larvivorosity and effective biocontrol activity. Out of 22 larvivorous species reported, 17 species were analyzed for the gut content. In the present investigation, even though there is a difference in the percentage of food items collected from the faecal material, most of the fishes feed more on mosquito larvae even in the presence of alternative food in natural habitat.

S. No	Species	Habit	Habitat	Commercial value	Frequency	
1	Notopterus notopterus	C, P & SCF	FW & BW	F, CL & MD	А	
2	Puntius sarana	BCF & C	FW & BW	F	Α	
3	Puntius sophore	BCF, H & O	FW & BW	F	Α	
4	Puntius ticto	BCF, H & O	FW & BW	F	С	
5	Salmostoma phulo	SF	FW	F	R	
6	Amblypharyngodon mola	H & SSF	FW	F	С	
7	Esomus danricus	O & SCBF	FW & BW	WF	С	
8	Rasbora daniconius	O & SSF	FW & BW	F	С	
9	Mystus gulio	BCF, O & P	FW & BW	F	С	
10	Mystus vittatus	BCF, C & P	FW & BW	F	С	
11	Aplocheilus panchax	H, O & SF	FW & BW	WF	R	
12	Chanda nama	C, O & SCF	FW & BW	F	Α	
13	Parambassis ranga	C, O & SCF	FW & BW	F	Α	
14	Oreochromis mossambica	BCF & P	FW & BW	F	Α	
15	Glossogobius giuris	BF, C, O & P	FW & BW	F	С	
16	Anabas testudineus	C, CF & P	FW & BW	F	Α	
17	Colisa fasciatus	CF & O	FW	F	Α	
18	Colisa labiosus	O & SF	FW	WF	С	
19	Colisa lalia	CF & O	FW	WF	С	
20	Channa gachua	BCF & C	FW	F	С	
21	Channa punctatus	BCF, C & P	FW & BW	F	С	
22	Channa striatus	BCF, C & P	FW & BW	F	С	

Table 1. List of Larvivorous fish collected from Lake Kolleru.

Habit: BF-Bottom feeder, BCF-Bottom columnar feeder, C-Carnivore, CF-Columnar Feeder, H-Herbivore, O-Omnivore, P-Predatory fish, SF-Surface feeder, SSF-Sub-surface feeder, SCF-Surface columnar feeder, SCBF– Surface column bottom feeder. Habitat: FW-Freshwater, BW-Brackish water. Commercial Importance: F-Food fish, CL-Cultivable, MD-Medicinal value, WF-Weed Fish. Frequency: A-Abundant, C-Common, R-Rare.

S.No	Name of the Species	Algae	Weeds	Tadpole fish	Larvae/ Pupae	Crustaceans	Insects	Gastropods	Worms	Others
1	Puntius chola	53.2	14.5	0	48	3	9.5	0	17.5	3.5
2	Puntius sophore	12.75	21	0	41.5	0	47.5	0	23.55	6.55
3	Puntius ticto	51.55	15.25	6.3	57.5	5.2	14.5	2.5	16.5	1.75
4	Amblypharyngodon mola	11.1	0	0	58.5	0	44.5	0	27.5	3.2
5	Esomus danricus	29.5	21.2	1.0	55.0	20	25	1.5	32.5	15.5
6	Rasbora daniconius	32.55	41.5	0.5	62.55	25.25	31.5	1.0	21.52	21.5
7	Mystus bleekeri	12.5	23.5	18.55	47.55	35.52	67.5	42.15	52.10	75.25
8	Mystus cavasius	13.58	22.52	18.5	27.52	33.75	65	41.25	51.32	65.35
9	Mystus vittatus	10.52	14.95	6.5	25.3	11.75	34.95	25.5	43.55	52.25
10	Aplocheilus panchax	14.5	8.1	0	76.35	24.55	45.25	0	45.95	0
11	Chanda nama	9.25	21.15	0	21.52	6.54	32.54	0	31.25	8.1
12	Glossogobius giuris	22.54	21.25	0	32.52	6.85	42.15	0	77.52	23.85
13	Anabas testudineus	9.5	1502	14.25	14.2	9.25	9.15	25.59	71.25	28.52
14	Colisa lalia	11.75	10.55	2.8	57.53	13.55	39.85	15.75	48.95	19.55
15	Channa gachua	18.35	19.26	59.52	28.52	47.54	38.52	20.12	36.45	15.24
16	Channa punctatus	19.25	21.85	61.25	26.75	45.52	35.35	21.75	38.25	16.45
17	Channa striatus	17.5	22.95	62.95	29.35	45.25	52.57	35.2	63.54	12.2

Based on the results obtained, 4 indigenous fish *viz.*, *Rasbora daniconius*, *Colisa lalia*, *Amblypharyngodon mola* and *Mystus bleekeri* were selected for the predation experiment (Fig. 3). The consumption rate of mosquito larvae by four indigenous ornamental fish species under laboratory condition was presented in Table 3.

Table 3. Consumption rate of mosquito larvae by four indigenous ornamental fish species under laboratory condition.

S. NO	Name of the Fish	Size (cm)	Time (hr)	Beaker No					Total	Total consumption	
				1	2	3	4	5	6	(per hr)	(per species)
1	Mystus bleekeri		Ι	12	07	09	11	08	10	09.5 ± 1.87	
		7.93±0.52	II	04	08	05	03	04	06	*05.0±2.92	05.86±3.28
			III	04	07	02	03	02	01	*03.1±3.28	
2	Amblypharyngodon		Ι	10	12	13	08	06	11	*10.0±2.60	
	mola	6.52 ± 0.39	II	08	10	11	07	05	09	**8.33±2.44	*09.00±2.27
			III	10	12	09	06	05	10	*8.66±2.44	
3	Colisa lalia		Ι	10	10	12	09	10	12	10.5±1.22	*10.00±1.51
		6.91±0.72	II	09	08	10	07	08	10	8.66±1.50	
			III	10	12	11	09	11	13	*11.0±1.58	
4	Rasbora daniconius		Ι	11	15	13	10	12	11	*12.0±1.78	**12.61±2.29
		6.72 ± 0.51	II	17	15	12	9	10	12	*12.5±2.37	
			III	12	10	14	12	14	18	*13.3±2.47	

Results expressed as Mean ± SD; n=6 (B1 to B6); *P<0.05, **P<0.01.

The consumption rate of mosquito larvae by four different indigenous fish species of ornamental value under laboratory condition revealed that, among the four species, mean consumption of the *Rasbora daniconius* is highly significant (P<0.01) followed by *Colisa lalia* and *Amblypharyngodon mola* (P<0.05).




Fig. 1. Larvivorous fish fauna of Lake Kolleru.

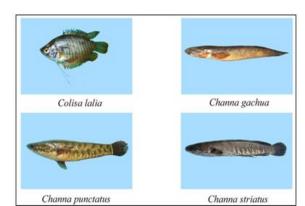


Fig. 2. Larvivorous fish fauna of Lake Kolleru.




Fig. 2. Experimental design –Mosquito control efficiency of 4 indigenous omamental fish.

Overall mean consumption of *Mystus bleekeri* for three hours is not significant but it showed a significant consumption at 2^{nd} and 3^{rd} hour. In general, predation of mosquito larvae will be influenced by the presence of an alternative prey as evidenced Manna *et al.*, (2008) but some fishes predate more when mosquito larvae alone were offered. Mosquito larval preference of *Gambusia affinis* was reduced when supplemented with *Tubifex tubifex* (Reddy and Shakuntala, 1979). Presence of oligochaete worms reduced the feeding on mosquito larvae in *G. affinis* and *Poecilia reticulata* (Jacob and Nair, 2006). Intake of food in a particular fish is dependent on the gastric evacuation (Windell, 1967). Moreover, soft food items such as dipterans larvae and worms found to be digested more rapidly than the organisms with chitinous exoskeleton (Nikolsky, 1963) and some of the oligocheate worms are reported to have high nutritive content (Galinat, 1960) and easily digestible for fish (Mann, 1935).

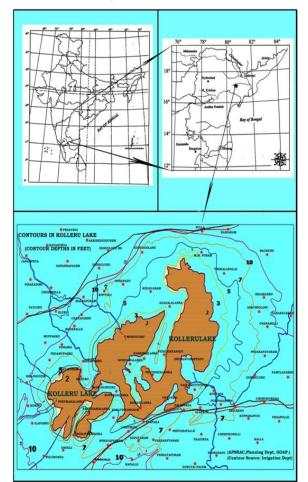


Fig. 4. Geographical location of Lake Kolleru.

Efficacy of a fish as a predator also depends on its weight and sex, among other variables. When compared with the results of their investigations with the results of the present investigation, it is evident that most of the selected fishes predated more on various stages of mosquito larvae even in the presence of alternative food. Present study revealed that the predation was also influenced and decreased with the increasing mosquito larval size. These findings are in accordance with the results of Rojas *et al.*, (2005), Kumar *et al.*, (2008) and Devi and Jauhari (2009).

Conclusion

Lake Kolleru, the only Ramsar site from Andhra Pradesh, India is harboring a rich ichthyofaunal diversity. Lake Kolleru being a wetland of international importance is a rich source of freshwater fish diversity with 93 species of fish including 58 species of ornamental fish and 22 species of larvivorous fish. 17 fish species were analyzed for the gut content and consumption rate of mosquito larvae by four indigenous fish species of ornamental value was conducted under laboratory conditions. Study revealed the potentiality of three fish species Rasbora daniconius, Colisa lalia and Amblypharyngodon mola and their efficiency as mosquito control agents. These can be employed in integrated mosquito control programmes in place of exotic species such as Gambusia affinis and Poecelia reticulta.

Acknowledgement

We are thankful to the Head, Department of Zoology & Aquaculture and the authorities of Acharya University the Nagarjuna for remarkable encouragement and support by providing the necessary facilities. We are thankful to UGC for providing funding support under BSR-SAP. We are thankful to P. Neelima, Research Scholar, Department of Zoology & Aquaculture, Acharya Nagarjuna University, Guntur for her assistance and valuable suggestions.

References

Bence JR. 1988. Indirect effects and biological control of mosquitoes by mosquito fish. Journal of Applied Ecology **25**, 505–521.

Chandra G, Bhattacharjee I, Chatterjee SN, Ghosh A. 2008. Mosquito control by larvivorous fish. Indian Journal of Medical Research **127**, 13–27.

Conor ME. 1922. Notes on the use of freshwater fish as consumers of mosquito larvae in containers used in the home. American Journal of Public Health **12(3)**, 193–194.

Das SK. 2013. A Preliminary Note on Assessment of a Few Indigenous Ornamental Fishes of Northeast India as Potential Predators of Mosquito Larvae. Indian Journal of Hill Farming **25(1)**, 63–65.

Devi NP, Jauhari RK. 2009. Study on digestive tract contents of fish: Preliminary step for identification of indigenous species in mosquito larval control. Journal of Applied and Natural Science **1(1)**, 18–23.

Galinat A. 1960. Experimental studies on the utilization of natural food by young crucian (*Carassius carassius* L.) tench (*Tinca tinca* L.). Hydrobiologii **8**, 129–152.

Ghosh SK, Dash AP. 2007. Larvivorous fish in malaria control: a new outlook. Transactions of the Royal Society of Tropical Medicine and Hygiene **101**, 1063–1064.

Gratz NG, Pal R. 1988. Malaria vector control: larviciding. In: Wernsdorfer, W. H., Mc Gregor, I. (Eds) Malaria: Principles and practice of malariology. Edinburgh, UK: Churchill Livingstone, 1213–1226 p.

Gupta S, Banerjee S. 2013. Comparative assessment of mosquito biocontrol efficiency between Guppy (*Poecilia reticulata*) and Panchax minnow (*Aplocheilus panchax*). Bioscience Discovery **4(1)**, 89–95.

Haq S, Prasad H, Prasad RN, Sharma T. 1993. Availability and utility of local fishes of Shahjahanpur for mosquito control. Indian Journal of Malariology **30(1)**, 1–8.

Hurlbert SH, Mulla MS. 1981. Impacts of mosquito fish (*Gambusia affinis*) predation on plankton communities. Hydrobiologia **83**, 125–151.

Jacob SS, Nair NB. 2006. Food and feeding habits of the larvivorous fish *Aplocheilus lineatus* (Cuv. & Val) in its natural habit. Journal of Fish Biology **20(3)**, 329-339.

Job TJ. 1940. An investigation of the nutrition of the perches of the Madras coast. Records of Madras Museum **42**, 289–364.

Kim HC, Kim MS, Yu HS. 1994. Biological control of vector mosquitoes by the use of fish predators, *Moroco oxycephalus* and *Misgurnus anguillicandatus* in the laboratory and semi field rice paddy. Korean Journal of Entomology **24**, 269–284.

Kumar R, Muhid P, Dahms HU, Tseng LC, Hwang JS. 2008. Potential of three aquatic predators to control mosquitoes in the presence of alternative prey: a comparative experimental assessment. Marine and Freshwater Research **59(9)**, 817–835.

Laird M. 1970. Integrated control of mosquitoes. Integrative and Comparative Biology **10**, 573 – 578.

Manna B, Aditya G, Banerjee S. 2008. Vulnerability of the mosquito larvae to the guppies (*Poecilia reticulata*) in the presence of alternative preys. Journal of Vector Borne Diseases **45**, 200– 206.

Mann H. 1935. Untersuchubgen under die Verdollung and Ausnutsung der Stackstoff-shustanz einiger Nahritiere durch Verschiedens Fische. Zoologie Fische **33**, 231–274.

Morton RM, Beumer JP, Pollock BR. 1998. Fishes of a sub-tropical Australian salt marsh and their predation upon mosquitoes. Environmental Biology of Fishes **21(3)**, 185–194.

Nikolsky GV. 1963. The ecology of fishes (London and New York: Academic press) 352.

Phukon H, Biswas SP. 2011. Investigation on *Channa gachua* as a Potential Biological Control Agent of Mosquitoes under Laboratory Conditions.

Asian Journal of Experimental and Biological Sciences **2(4)**, 606–611.

Raghavendra K, Subbarao SK. 2002. Chemical insecticides in malaria vector control in India. ICMR Bulletin **32**, 1–7.

Rao JCS, Simhachalam G, Sebastian Raju CH. 2013. Ornamental Fish Diversity of Lake Kolleru, the only Ramsar site in Andhra Pradesh, India. Bulletin of Environment, Pharmacology and Life Sciences **2(7)**, 48–55.

Reddy SR, Shakuntala K. 1979. Comparative studies on the food intake, growth and food conservation of two larvivorous fishes. Proceedings of Indian Academy of Sciences **88(1)**, 425–432.

Rehage JS, Barnetti BK, Sih A. 2005. Foraging behavior and invasiveness: do invasive *Gambusia* exhibit higher feeding rates and broader diets than their noninvasive relatives?. Ecology of Freshwater Fish **14**, 352 – 360.

Rojas JE, Soca LA, Gareia GI. 2005. Content of the digestive tract of 4 autocthonous species of fishes and their implications as bioregulators of mosquito larvae in Venezuela. Revista Cubana de Medicina Tropical **57(3)**, 196–200.

Sharma SN. 1994. Larvivorous capacity of some indigenous fish of Haryana State. Journal of Communicable Diseases **26(2)**, 116–119.

Sharma VP, Ghosh A. 1994. Larvivorous Fishes of Inland Ecosystem NIMR, New Delhi, India.

Waage JK, Greathead DJ. 1988. Biological control: challenges and opportunities. Philosophical Transactions of the Royal Society **318**, 111–128.

Walton WE. 2007. Larvivorous fish including *Gambusia*. in Biorational Control of Mosquitoes. American Mosquito Control Association **23(2)**, 184–220.

Windell JT. 1967. Rates of digestion in fishes: in the biological basis of freshwater fish production Ed. S. D. Gerking. (London: Blackwell Science Publications) 151–173 p.