

# **RESEARCH PAPER**

# OPEN ACCESS

Changes in acid and alkaline phosphatase enzyme activity in rhizosphere ash *Fraxinus rotundifolia* and its correlation with soil and plant phosporus

Bahman Zamani Kebrabadi<sup>1\*</sup>, Mohammad Matinizadeh<sup>2</sup>, MehrdadGhodskhah Daryayi<sup>1</sup>, Ali Salehi<sup>1</sup>

'Department of Forestry, Faculty of Natural Resources, University of Guilan, PO.Box 1144, Somehsara, Guilan, Iran.

<sup>2</sup>Forest Research Division Research Institute of Forests & Rangelands (RIFR), Tehran, Iran

Article published on May 20, 2014

Key words: phosphatase activity, acid phosphatase activity, phosphorus, soil available phosphorus.

## Abstract

We investigated in field experiments seasonal dynamics of acid and alkaline phosphatase activity. Alkaline and acid phosphatase activity showed a seasonal pattern. Alkaline phosphatase activity was significantly higher in springandacid phosphatase activity significantly higherin autumn.Soil phosphorus activity in spring is considerably higher than soil phosphorus activity in the autumn.The results showed that average plant phosphorusin spring higher than the autumn but difference between average plant phosphorus on the treatments (spring and autumn) was not significant. Average plant phosphorusin spring higher than the autumn but difference between average plant autumn) was not significant. The results of correlation analysis indicated that there wassignificant correlation among alkaline phosphatase with available phosphorus.

\*Corresponding Author: Bahman Zamani Kebrabadi 🖂 zamanikebrabadi67@gmail.com.

## Introduction

Arbuscular mycorrhizalfungi (AMF) are major component of rhizospheremicro florain natural ecosystems. Accumulating evidence indicates that mycorrhizal association plays a significant role in decomposition of soil organic matter, mineralization of plant nutrients and nutrient cycling.Mycorrhizalplants have greater ability to absorb nutrients, soil water increased plant fitness, which may lead to better survival under stressed environmental conditions (Sylvia and Williams, 1992).

Phosphorus (P) is an essential element for plant growth, since it isinvolved in the most important plant biochemical processes. While many soils have high organic and inorganic phosphorus(P) content (Sanyal and De Datta, 1991), only a small proportion(generally <1%) is immediately available to plants (Richardsonet al., 2009). Although P is critical for plant growth, its availability to plants is limited (Smith et al., 2011). Plants have thus evolved arange of strategies to increase either P uptake capacity or P availabilityin the soil (Marschner, 1995; Van Aarle and Olsson, 2008). The most widespread strategy to increase P uptake is the association f plants to arbuscular mycorrhizal fungi (AMF) (Smith et al., 2011).Arbuscularmycorrhizalfungi colonization can significantly promote plant P uptake from the soil, so that other functions are often inextricably linked with the improvement of P nutrition status (Cozzolino et al., 2010). Themechanisms involved include extended extra radical hyphae pass through the P depletion zone and expand the absorption area of he host plant root (Li et al., 1991); strengthened P uptake kineticparameters as P uptake rate of mycorrhizae is six times of theroot hair (Sanders and Tinker, 1973); accelerated P transfer ratewhich is ten times faster in AMF than in the root (Smith et al., 1994); and improved rhizosphere environment in which P solubilization and availability are strengthened. Arbuscular mycorrhizalfungi also can provide other macro- and micro-nutrients to plantssuch as N, K, Mg, Cu, and Zn usually present in soil in solubleform, especially in low concentrations (Clark and Zeto, 2000; Smithand Read, 2008). In addition, AMF can improve the resistance and survival ability of plant to adverse environment, and thus play acritical role in vegetation recovery and reconstruction process inseverely disturbed sites (Bedini *et al.*, 2010; Miller and Jastrow, 1990).

Soil acid phosphatase (ACP) and alkaline phosphatase (ALP) areof particular importance in the enzyme system participated in Pabsorption, assimilation and metabolism. They can mediate therelease of inorganic P (Pi) from organically bound P, and facilitatethe transportation of P by AMF to mycorrhizal plant. Former reportshave confirmed that AMF could increase soil phosphatase activities (Dodd *et al.*, 1987; Kothari *et al.*, 1990; Mar Vázquez *et al.*,2000). The AMF hyphae could also excrete organic acids, which changed the rhizosphere pH and dissolved the insoluble phosphatein the soil (Bolan, 1991). Moreover, AMF infection could stimulateplant phosphatase secretion and activities, so that more Pi could be released (Javot *et al.*, 2007).

Our primary objectives were to (1) examine seasonaldynamics of acid/alkaline phosphatase activity (2) analyze the correlation among acid/alkaline phosphatase activity withsoil/plant phosphorus activity.

## Materials and methods

#### Study area

The experimental site is located in western Iran, at Deldarcity in the Chaharmahal-Bakhtiari province of Iran.The area situated between  $31^{\circ}49'29''N$  and $50^{\circ}51'33''E$ , and 2400 m above the sea level. The area has an annual mean air temperature of 12.4°C and precipitation of 530 mm y<sup>-1</sup>.

The site is dominated by *Fraxinus rotundifolia Crataegus aronia* stands. Canopy cover, mean diameter, mean height and stand density were 18.66%, 20 cm, 3 m and 36 trees ha<sup>-1</sup>, respectively.

### Sampling

Sampling was done in at the outset and end of vegetation growth period. In each time, five soil samples were taken from the upper 20 cm of soil. Samples were put in polyethylene bags and chest, and then brought to the laboratory from the research area.Soil samples were put in an icebox under 4°C.

The samples were air dried in the shade at laboratory temperature for the assay of phosphatase activities.Samples were passed through 2 mm sieve, and then phosphatase activities were determinedby measuring the p-nitrophenol (PNP) (mg PNP g<sup>-1</sup>h<sup>-1</sup>) releasedby phosphatase activity using p-nitrophenyl phosphate disodium(PNPP) as substrates. The soil was incubated with buffered (pH 6.5for ACP, pH 11 for ALP) sodium p-nitrophenyl phosphate solutionand toluene at 37°C for 24 h, which was modified according mainlyto the method proposed by Tabatabai and Bremner (1969).

Available phosphorus was analyzed using the Olsen method (Olsen and Sommers, 1982).For estimation of phosphorus in aerial organ, aerial organic separated and thensamples were dried in an oven under 60 °C for 72 h.Then samples crushed with mill and conversion into1-cm long segments.In order to obtain the ashes from samples, 2 g of samples were cast in porcelain and were placed at 550 C. after burning by 10 ml of hydrochloric acid 15% extraction was performed (Waling *et al.*, 1989).

Particle size analyses were done using the Hydrometer method (Gee and Bauder, 1982).

### Statistical analysis

All the data were analyzed using the SPSS 16.0 software package. The root colonization data in two seasonscompared with T-test at the 5% level.Spearman correlation analysis was used to determine whether there is linear correlation among variables.

## Results

Soil texture was found Clay-Loam along the general research area.

Soil acid phosphatase and alkaline phosphatase activity was significantly (P < 0.05) different between two seasons. Average acid phosphatase values ranged from 74.65 $\mu$ gpNP g<sup>-1</sup>h<sup>-1</sup>(in spring) to 126.92 $\mu$ gpNP g<sup>-1</sup>h<sup>-1</sup>(in autumn). The results showed that the acid phosphatase was affected by season (Fig. 1).

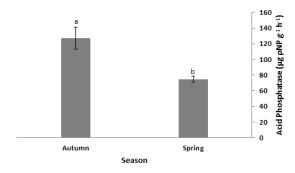


Fig. 1.Effects of Season on Acid Phosphatase.

Alkaline phosphatase in spring treatment(154.09) was higher than those of autumn treatment  $(81.49\mu g\rho NP g^{-1}h^{-1})$  (Fig.2).

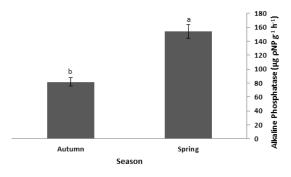


Fig. 2. Effects of Season on Alkaline Phosphatase.

The results of correlation analysis indicated that there was no significant correlation among acid phosphatase with available phosphorus and with plant phosphorus. Also, the results showed that there was no significant correlation among alkaline phosphatase with plant phosphorus, but there was significant correlation among alkaline phosphatase with available phosphorus (Table 1).

	Available phosphorus	Plant phosphorus
Acid	-0.685	0.7
Phosphatase		
Alkaline	-0.995**	0.76
Phosphatase		

**Table 1.** Correlation analysis among acidphosphatase and plant phosphorus with availablephosphorus and with plant phosphorus.

\*\* Correlation is significant at a p=0.01.

Soil phosphorusactivity was influenced significantly by season. Soil phosphorus activity in spring is considerably higher than soil phosphorus activity in the autumn(Fig.3).

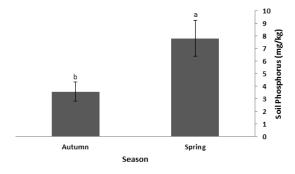


Fig. 3. Effect of Season on Soil Phosphorus Activity.

The results showed that average plant phosphorusin spring higher than theautumnbut difference between average plant phosphorus on the treatments (spring and autumn) was not significant (p>0.05) (Fig.4).

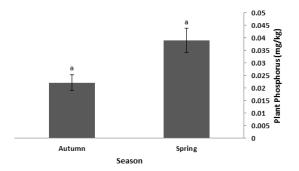


Fig. 4. Effect of Season on Plant Phosphorus.

#### Discussion

Plant roots are major producers of acid phosphatase (Speir and Cowling, 1991), but do not produce

alkaline phosphatase (Nakas *et al.*, 1987; Tarafdar and Claassen, 1988). Alkaline phosphatase originates from soil bacteria, fungi and fauna (Nakas *et al.*, 1987; Tarafdar and Claassen, 1988).Microbes can produce and release large amounts of extracellular phosphatase due to their large combined biomass, high metabolic activityand short lifecycles (Speir and Ross, 1978).

In this study soil acid phosphotase activity was significantly higher than alkaline phosphotase activity in autumn treatment, but in spring treatment acid phosphotase activity was significantly lower than alkaline phosphotase activity. This may be due to a larger fungal community under trees in spring. Soil fungi are effective producers of alkaline phosphatase (Tarafdar and Chhonkar, 1979).

Alkaline and acid phosphatase activity showed a seasonal pattern (Krämer and Green 2000). The results showed that soil acid phosphatase and alkaline phosphatase activity was significantly (P < 0.05) different between two seasons. This observation is consistent with Krämer and Green (2000). But Skujins (1976) noted that seasonal variations in phosphatase activity are generally small. Our data suggestthat the decrease in alkaline phosphatase activity in autumn.Alkaline phosphatase activity decreased due to unfavorable environmental conditions such as low soil moisture and high temperature that reduces the activity of soil microorganisms and fauna.Significant correlations of phosphatase activity with soil moisture have beenreported (Speir and Cowling, 1991).Krämer and Green (2000) reported that soil moisture and temperature had a limitedinfluence on phosphatase activities.

The attractive result in this study was negative correlation amongalkaline phosphatase with soil phosphorus (Huang *et al.*, 2011). Since phosphatase enzymes are produced in low available phosphorus condition, this correlation can be reasonably assessed. Since the amount of alkaline phosphatase in spring higher than autumn, and the effect of alkaline phosphatase enzymes in converting non-absorbed phosphorus to available phosphorus for plant, these results seem reasonable.

In conclusion, results from this study indicate that:

- (1) Acid/alkaline phosphataseactivity was significantly different between two seasons.
- (2) Soil available phosphorus was influenced significantly by season.
- (3) Plant available phosphorus was not influenced significantly by season.

## References

**Bedini S, Turrini A, Rigo C, Argese E and Giovannetti M.** 2010. Molecular charac-terization and glomalin production of arbuscularmycorrhizal fungi colonizinga heavy metal polluted ash disposal island, downtown Venice. Soil BioBiochem **42**, 758– 765.

**Bolan NS.** 1991. A critical review on the role of mycorrhizal fungi in the uptake of phosphorus by plants. Plant Soil **134**, 189–207.

**Clark RB, and Zeto SK.** 2000.Mineral acquisition by arbuscular mycorrhizal plants. Journal of Plant Nutr **23**, 867–902.

**Cozzolino V, Pigna M, Di Meo V, Caporale AG and Violante A.** 2010. Effects of arbuscular mycorrhizal inoculation and phosphorus supply on the growth of *Lactuca sativa* L. and arsenic and phosphorus availability in an arsenic polluted soil under non-sterile conditions. Applied Soil Ecology **45**, 262–268.

**Dodd JC, Burton, CC, Burns RG, and Jeffries P.** 1987. Phosphatase activity associated with the roots and the rhizosphere of plants infected with vesicular-arbuscularmycorrhizal fungi. New Phytologist **107**, 163–172. **Gee GW and Bauder JW.** 1982. Particle size analysis. In: Klute, A. (Ed.), Methods of Soil Analysis, Part 1 Physical and Mineralogical Methods. ASA Monograph number 9. Madison, WI, USA, 383–411.

Huang W, Liu j, Zhou G, Zhang D and DengQ. 2011. Effects of precipitation on soil acid phosphatase activity in three successional forests in southern China. Biogeosciencis **8**, 1901-1910.

Javot H, Pumplin N, and Harrison MJ. 2007. Phosphate in the arbuscular mycorrhizalsymbiosis: transport properties and regulatory roles. Plant. Cell Environ **30**, 310–322.

Kothari SK, Marschner H and Römheld V. 1990. Direct and indirect effects of VAmycorrhizal fungi and rhizosphere microorganisms on acquisition of mineralnutrients by maize (Zea mays L.) in a calcareous soil. New Phytologist **116**, 637–645.

**Krämer S, and Green DM.** 2000. Acid and alkaline phosphatase dynamics and their relationship to soil microclimate in a semiarid woodland. Soil Biology and Biochemistry **32**, 179-188.

**Li X, Marschner H, and George E.** 1991. Acquisition of phosphorus and copper by VAmycorrhizal hyphae and root-to-shoot transport in white clover. Plant Soil **136**, 49–57.

**Mar Vázquez M, César S, Azcón R and Barea JM.** 2000. Interactions between arbuscular mycorrhizal fungi and other microbial inoculants (*Azospirillum, Pseudomonas, Trichoderma*) and their effects on microbial population and enzyme activities inthe rhizosphere of maize plants. Applied Soil Ecology **15**, 261–272.

Miller R, and Jastrow J. 1990).Hierarchy of root and mycorrhizal fungal interactionswith soil aggregation. Soil Biology & Biochemistry **22**, 579– 584. Nakas JP, Gould WD, and Klein DA. 1987. Origin and expression of phosphatase activity in a semi-arid grassland soil. Soil Biology & Biochemistry 19, 13-18.

**Richardson AE, Hocking PJ, Simpson RJ, and George TS.** 2009. Plant mechanisms tooptimise access to soil phosphorus. Crop & Pasture Science **60**, 124–143.

**Sanders FE, Tinker PB.** 1973. Phosphate flow into mycorrhizal roots. Pesticide Science **4**, 385–395.

Sanyal SK, and De Datta SK. 1991. Chemistry of phosphorus transformations in soil. Advances in Soil Science 16, 1–120.

**Skujins J** . 1976 Extracellular enzymes in soil.CRC Crit. Rev. Microbiol **4**, 383–421.

Smith SE, Gianinazzi-Pearson V, Koide RandCairneyJWG. 1994. Nutrient trans-port in mycorrhizas: structure, physiology and consequences for efficiency of the symbiosis. Plant Soil **159**, 103– 113.

**Smith SE, and Read DJ.** 2008. Mycorrhizal Symbiosis. Academic Press Ltd., London.

**Smith SE, JakobsenI, Grönlund M, and Smith FA.** 2011. Roles of arbuscularmycorrhizas in plant phosphorus nutrition: interactions between pathways ofphosphorus uptake in arbuscular mycorrhizal roots have important implications for understanding and manipulating plant phosphorus acquisition. Plant Physiology **156**, 1050–1057.

**Speir TW, and Cowling JC**. 1991. Phosphatase activities of pasture plants and soils: relationship with plant productivity and soil P fertility indices. Biology and Fertility of Soils **12**, 189-194.

**Speir TW and Ross DJ.** 1978. Soil phosphatase and sulphatase. In: Burns, R.G. (Ed.), Soil Enzymes. Academic Press, London, 197-215.

**Tarafdar JC, and Chhonkar PK.** 1979. Phosphatase production by microorganisms isolated from diverse types of soils. Zentralblattfuer Bakteriologie **134**, 119-124.

**Tarafdar JC, and Claassen N.** 1988. Organic phosphorus compounds as a phosphorussource for higher plants through the activity of phosphatases produced by plantroots and microorganisms. Biology and Fertility of Soils **5**, 308–312.

Van Aarle IM, and Olsson PA. 2008. Resource partitioning between extraradical and intraradical AM. fungal mycelium. In: Varma, A. (Ed.), Mycorrhiza: State of the Art, Genetics and Molecular Biology, Eco-Function, Biotechnology, Eco-Physiology, Structure and Systematics, third ed. Springer, Heildeberg, 321–336.

**Marschner H.** 1995. Mineral Nutrition of Higher Plants, second ed. Academic Press, Boston.

**Olsen, S.L., Sommers, L.E.,** 1982. Phosphorus. In: Page, A.L., Miller, R.H., Keeney, D.R. (Eds.), Methods of Soil Analysis. Part 2: Chemical and Microbiological Properties. , 2nd ed. American Society of Agronomy, Madison, 403–427.

**Tabatabai MA, and Bremner JM.** 1969. Use of *p*nitrophenyl phosphate for assay of soil phosphatase activity. Soil Biology & Biochemistry **1**, 301–307.

WalingI, Vanvark W, Houba VJ, Gand Vanderlee JJ. 1989. Soil and plant analysis, a series of syllabi, part 7, plant analysis procedures.Wageningen Agricultural University