

RESEARCH PAPER

OPEN ACCESS

Interaction between fungi mycorrhiza and Treflan herbicide on root colonization of clover (*Trifolium repens*)

Ebrahim Shirmohammadi¹, Mojtaba Khaje², Hassan Shahgholi^{3*}, Ghasem Hosein Talaei⁴ Hosein Goudarzifar⁵

¹Member of Scientific Board, Department of Soil Sciences, Faculty of Soil and Water Engineering, University of Zabol, Zabol, Iran

²Department of Agronomy, Faculty of Agriculture Sciences, University of Zabol, Zabol, Iran

^sYoung Researchers and Elite Club, Aligoodarz Branch, Islamic Azad University, Aligoodarz, Iran

⁺Young Researchers and Elite Club, Khorramabad Branch, Islamic Azad University, Khorramabad,

Iran

⁵Department of Chemistry, Aligoodarz Branch, Islamic Azad University, Aligoodarz, Iran

Article published on August 24, 2014

Key words: Colonization, Pesticide, Treflan, Trifolium repens.

Abstract

There is little information on the issues such as interaction between mycorrhiza fungi and herbicide application and their effects on plant growth. Therefore, factorial experiment was arranged in completely randomized design with three replications in Shahrood University of Technology in 2013. Experimental factors were combination of two factors: (1) non mycorrhiza (control), *Glommus mosseaeand Glommus intraradices* as mycorrhiza inoculums. (2) Herbicide treatments included four levels of Treflan (0, 1000, 1500 and 2000 g a.i. ha⁻¹). The results showed that soil inoculated with mycorrhiza, increased dry weight shoot and root, fresh weight shoot and root, root and shoot height and colonization[%] of *Trifolium repens*in the low herbicide concentrations (1000 g a.i. ha⁻¹) as compared to non-inoculated treatments significantly. Based on our results, mycorrhiza fungi can alleviate crop stress due to low doses of Treflan injury through increasing of plant growth.

*Corresponding Author: Hassan Shahgholi 🖂 h_agroo2000@yahoo.com

Introduction

However, increasing societal concern, [27, 29] over the effects of herbicides on human health and the environment has led to more regulation and suggestions for alternative control tactics [5, 40, 47]. Biological weed control is one of the alternatives [45], but vesicular-arbuscular mycorrhiza (VAM) fungi have not been previously considered as bio control agents. We are now beginning to realize, however, that responses by one plant to selective stresses [21, 25, 36], are communicated to other plants, and that VAM fungi are involved in this process because their mycelia form a living bridge between root systems [16, 26]. Mycorrhiza associations formed by Glomeromycotan fungi are known as arbuscular mycorrhizas or vesicular-arbuscular mycorrhizas, and abbreviated as VAM [3]. VAMs are considered as endo-mycorrhiza as they produce arbuscules, hyphae and vesicles within the root cortex cell [39]. VAM fungi form symbiotic associations with the roots of a wide variety of plant species, including many agricultural crop species [22]. In this symbiosis, the host plant provides the fungus with soluble carbon sources and the fungus facilitates the host plant with increased access to water and nutrients from soil [11]. This increased access of VAM fungi to nutrients is happened through their extra radical hypae that extend outside the host root up to several centimeters in the soil, allowing the fungi to absorb soil nutrients otherwise unavailable to the host plant [13]. However, the relative abundance of VAM fungi within roots mostly depends on soil conditions that directly or indirectly affect the rapidity of fungal spore germination and plant root colonization such as growth and infectivity of both internal and external hyphae of the fungi [42]. Although VAM fungi are present in soils of all textures from sandy to those with high clay content and at a wide range of soil pH [4], but many soil factors such as conventional tillage, soil compaction, high fertilizer and pesticides application shave a negative impact on VAM functions [11].

The symbiotic relationship between mycorrhiza and host plant can be seriously hampered by the neglectful interference of human activities such as over application of pesticides mainly herbicides in intensive agricultural modern systems [46]. Herbicides, despite of their control on weeds, have the potential to affect beneficial non-targeted soil microbes including VAM fungi [17]. However, several authors have reported different effects of herbicides on VAM symbiosis, which ranges from no adverse effects to slightly or highly toxic effects [6, 10, 31, 33, 35, 38, 46]. However, their results showed that the types of herbicide and its rate of application are an important factor in mediating the toxic effects on mycorrhizae [18, 21]. Direct effects of herbicides on root colonization and sporulation by VAM fungi have been evaluated [21, 36, 46] and were variable and often species- and dosage-dependent [9]. The beneficial effects of VAM were found to disappear when herbicides were applied at higher doses [35]. Herbicides, when applied as foliar spray or via root system, showed the deleterious effects on the VAMhost interaction. Recent studies have shown that application of foliar-applied herbicides might affect the VA mycorrhiza symbiosis through affecting the photosynthesis of the host plant [19]. On the other hand, the VAM-mediation uptake of soil-applied herbicides into herbicide-sensitive host plant may lead to added injury or stress that ultimately affects the growth and development of host plant [30]. However, many herbicides are not directly fungi-toxic but affect these obligately biotrophic organisms indirectly by altering host-plant functions [9, 12, 41]. The resulting inhibition of the endophyte may have further effects on host-plant physiology, but these effects on the individual host are little-known, and even less well-known for plant associations. Thus, the evaluation of the effects of herbicide application on VAM-plant association deserves increased attention. It is also important to identify herbicides that have toxic effects on the efficacy of VAM-plant symbiosis so that alternatives may be considered. Mycorrhiza colonization, however, was reduced in field plots through applications of the fungicide benomyl as a soil drenches [32]. Therefore, the present study was conducted to determine the effects of widely-used herbicide on colonization of VAM fungi in roots of *Trifolium repens*plants in response to herbicides application.

Materials and methods

Pot experiment were conducted to determine whether the arbuscular mycorrhiza (AM) fungi modifies the effects of herbicide on clover (*Trifolium repens*) in 201 3respectively.The trials were carried out at the Research Farm of Shahrood Universityof Technology, situated about 5 km west of Shahrood in the city of Bastam (36° 25'E, 54° 58'N, 1349 ma.s.l.). The mean annual temperature is 14.4°C and the mean annual rainfall is 156.5 mm, most regularly falling in winter and early spring, with low rainfalls during summer and autumn. Factorial experiments were conducted in completely randomized design with three replications. Experiment was conducted on6 weeks grown clover in 2013. Treatments were factorial combination of two factors: (1) non mycorrhiza Glommus mosseae (control), and *Glommus* intraradices as mycorrhiza inoculums. (2) Four levels of the Treflan herbicide (0, 1000, 1500 and 2000 g a.i. ha-1). The soil used in these experiments was collected from depth of 0- 20 cm. Soil was then airdried, sieved to 2 mm and homogenized. A 1:1 (v.v) mixture of sand (1-2 mm) and farm soil was used as the growth medium in order to enhance the permeability of the soil.Some chemical and physical properties of the soil are given in Table 1. Plastic pots of [30 cm diam. and 40cm depth] were used in this trial with a central hole, containing 3 Kg unsterilized soil.

Table 1. Some physicochemical characteristics of the soil used in these experiments.

Mechanical composition [%]						
Sand	Clay	Loam	Available P (mg kg⁻¹ soil)	Organic matter (%)	Ec (dS m ⁻¹)	pН
30%	45%	23%	5.43	0.41	0.7	7.67

For mycorrhiza treatments, 100 g inoculums were thoroughly mixed with 250 g soil. Seeds of clover [Trifolium repens] were sown in the pots maintained at near field with a capacity of [60-70% WHC] in order to provide normal environmental conditions. Seedlings were thinned to five plants per pot in the three leaf stages. At harvest, 42 days after seedlings of clover, shoot height and shoot dry weight were obtained respectively. Clover shoots and roots were dried for 48 at 70° C and weighed. All root samples were carefully washed under tap water to remove adhered soil particles. Root systems of the plants were thoroughly rinsed with distilled water, wiped with tissue paper, and weighed immediately. A portion of sub-sample fresh roots was taken from each treatment for the determination of the proportion of root length colonized by the AM fungus.

Determination of root colonization

The proportion of total clover root length colonized by the AM fungus was determined by cutting a random sub-sample of 1.0 g of fresh roots into 0.5- to 1.0-cmlong segments. Mycorrhiza root segments were cleared in 10% KOH for 10 min at 90° C in a water bath, rinsed in water, and then stained with 0.1% Trypan Blue for 3–5 min. at 90° C in a water bath. The grid –line intersect method [15] was used to determine total root length and the percentage length of root colonized by mycorrhiza fungi.

Statistics

Statistical analysis of data was performed with Statistical software of SAS. Significant differences between means refer to the probability level of 0.05 by LSD test.

Results and discussion

Shoot height

The herbicide decreased Shoot height of inoculated and non-inoculated clover, when applied at all rates of application. However, the height of AM infected plants, were higher when the herbicide was applied at the concentration of 1000 than at the concentration of 1500 and 2000 g a.i.ha-1. No differences between both doses of herbicide were found in the non AM infected plant, however, the height of non-inoculated plants was decreased by the herbicide at all rates of application. Clover height was increased significantly under mycorrhiza colonization [table 3]. The AMmediated uptake of herbicides may lead to added injury or stress when an herbicide sensitive crop comes into contact with residues present in the soil [18]. But, other researchers suggested that mycorrhiza colonization significantly increased the concentration of P and other nutrition's in both shoot and root of clover plant at all levels of soil salinity [23]. Miransari et al. [28] also reported that even under compact conditions, the increased P uptake, had an important role to alleviate the salt stress due to AM inoculation. The Enhanced N and P uptake results in an enhanced shoot and root growth, respectively. It seems that AM infected plants can alleviate plant growth and height by Fe uptake. Enhanced nutrients uptake is due, in part, to the hyphal extension into the soil and subsequent transfer of them back to the root. Recent researches have established that AM fungi are able to absorb organic compounds, macro and micro nutrients from the soil and transfer them to plants [14].

Seed germination

Results showed that pre-emergence application of Treflan and inoculation with mycorrhiza did not affect seed germination and emergence clover [table 2]. Other studies have shown that inhibitors of photosynthesis at photosystem-II herbicides such as simazine and trefolan have been ineffective or have little impact on the germination process [1].

Plant root fresh and dry and shoot fresh weight

Herbicide had a significant effect on clover root fresh and dry and shoot fresh weight [p<0.01]. Root fresh and dry and shoot fresh weight was decreased by increasing the herbicide concentration. root fresh and dry and shoot fresh weight of clover plant was not affected by low level $[1000 \text{ g a. i.ha}^{-1}]$ of herbicides, but increasing herbicide concentrations to 1500 and 2500 g a.i.ha-1 significantly decreased root fresh and dry and shoot fresh weight of both mycorrhiza and non-mycorrhiza clover plants than control, thoughroot fresh and dry and shoot fresh weight of mycorrhiza plant was significantly greater than that of non-mycorrhiza plant in low herbicide rate [table 3]. This is in agreement with the results reported by Garcia-Romeria et al. [12]. They reported that shoot dry weights of AM fungi infected pea plants, were higher when the cyanazine was applied at the rate of 0.05 mgml⁻¹ than applied at the rate of 0.1 ml per pot.

But no differences were found between root fresh and dry and shoot fresh weights in both herbicide rates in the non AM fungi infected plants. However, the dry matter of non- inoculated plants was decreased by the herbicide at all rates of herbicide application. But in both media VA mycorrhizas alleviate the effect of herbicide on plant growth, when applied at intermediate 1000 g a.i. ha-1 levels. Similar results have been found with other photosynthetic inhibitor herbicides [35]. Based on our results the beneficial effect of AM fungi disappears, when the trflon was applied at the agronomical rate of [2000 g a.i. ha⁻¹ and greater], in all tested treatments. However, our study suggests that under standard agricultural practices herbicide residues in soil, accumulated from repeated applications, may eliminate the better tolerance of AM plants to herbicide.

Mycorrhiza colonization

Results showed that herbicide application reduced the percentage of root colonization of clover significantly by mycorrhiza as compared to control [fig.1].In greenhouse studies, in which simazine and paraquat were added to the soil at the recommended amounts, citrus root colonization was decreased significantly by *Glomus etunicatum* [31]. Herbicides have been made only to control weeds and are not designed for AM fungi. Many studies have also shown that herbicides will not have negative effects on AM fungi. Busse *et al.* [7], reported that triclorpyr, imazapyr and sulfometuron methyl herbicides did not alter the capability of mycorrhiza fungi to infect roots, even at concentrations detrimental to seedling growth. Pesticides have also been reported to stimulate colonization of plant roots by AM fungi. This may be due to a reduction or elimination of competing microorganisms or to a pesticide mediated change in plant metabolism resulting in increased production of materials stimulatory to AM fungi in the rhizosphere [37]. The growth inhibition that cyanazine produces in plants is mainly attributed to the blockage of photosynthesis [20]. The inhibition of photosynthesis by herbicides has been already demonstrated when applied as foliar spray as well as via the root [24]. The carbon requirements of AM fungi must be supplied by the host photosynthate [2]. Hence, any factor which modifies the photosynthetic product, might affect VA mycorrhiza development available for distribution [7], so we can expect that trayazin group herbicides can decrease mycorrhiza fungi pollution through inhibition of photosynthesis in photosystem II.

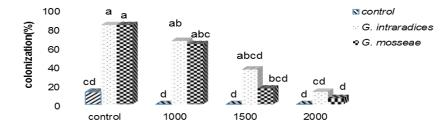


Figure 1- Mean comparison interaction of mycorrhizal fungi and Treflan herbicide (g a. i. ha⁻¹.) on clover colonization (%).

Shoot dry weight

The results of the analysis variance showed that the Shoot dry weight was significantly affected by all treatments [P \leq 0.01] in this experiment [Table 2].Mean comparison table showed that the highest and lowestShoot dry weightwere obtained by a treatment of *G.intraradices* + non Treflanherbicide [control] and non mycorrhiza [control] + 2000 [ga.i.ha⁻¹.] Treflan herbicide, respectively [fig.2].However, the dry matter of non- inoculated plants was decreased by the herbicide at all rates of

herbicide application. But in both media VA mycorrhizas alleviate the effect of herbicide on plant growth, when applied at intermediate 1000 g a.i. ha⁻¹ levels.This is in agreement with the results reported by Garcia- Romeria *et al.* [12]. They reported that shoot dry weights of AM fungi infected pea plants, were higher when the cyanazine was applied at the rate of 0.05 mgml⁻¹ than applied at the rate of 0.1 ml per pot.

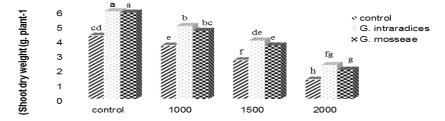


Figure 1- Mean comparison interaction of mycorrhiza fungi and Treflan herbicide (g a. i. ha-1.) on clover shoot dry weight.

Shoot height

The results of the analysis variance showed that the Shoot height weight was significantly affected by all treatments $[P \le 0.01]$ in this experiment [Table 2].

Mean comparison table showed that the highest and lowest Shoot height weights were obtained by a treatment of *G.intraradices* + non Treflan herbicide [control] and non mycorrhiza [control] + 2000 [ga.i.ha⁻¹.] Treflan herbicide, respectively [fig.3].

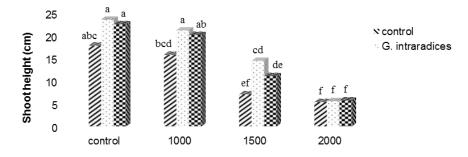


Figure 3- Mean comparison interaction of mycorrhizal fungi and Treflan herbicide (g a. i. ha⁻¹.) on clover shoot height (cm).

Table 2. Analysis of variance for effects treatments of mycorrhiza fungi and Treflan herbicide on some characteristic growth and colonization [%] in clover plant.

Resource changes	df	Germina- tion	dry weight Shoot	dry weight root	fresh weight Shoot	fresh weight root	Shoot height	Root height	Coloniza- tion
Repetition	2	17.6	2.86	0.77	6.02	7.86	0.19	9.19	11.11
Mycorrhiza	2	46.52^{Ns}	6.02^{**}	7.19**	32.02^{**}	26.77**	23.11^{**}	61.01**	7536.25**
Treflan	3	$117.73^{ m Ns}$	20.69**	31.95**	125.36**	111.43^{**}	84.85**	473.42^{**}	5269.44**
Treflan×mycorrhiza	6	$1^{\rm Ns}$	0.13	0.45 ^{Ns}	0.91 ^{Ns}	1.29^{Ns}	2.18 Ns	8.88^{**}	913.88**
Cv%	-	2.75	12.46	13.63	12.54	12.03	15.21	9.38	9

**: Significant at = 1%, ns: Not significant

Treatments	dry weight root	fresh weight Shoot	fresh weight root	Shoot height
Mycorrhiza			_	
control	5.1 ^a	7.8 a	8.91 ^a	6.16 ^a
G.	6.6 ^a	10.83 ^a	11.58 ^a	8.38^{a}
intraradices				
G. mosseae	6 ^a	9.5^{a}	9.08 ª	6.83 ^a
LSD	2.7	4.79	4.3	4.07
Treflan				
control	5.01 ^a	7.33 ^a	7.73 ^a	6. 7 ^a
1000	4.88 ^a	6.55 ^a	6 ^a	5.33^{a}
1500	3.66 ^a	5.72 ^a	5.5^{a}	4 ^a
2000	2.22 ^a	3.33 ^a	3^{a}	3.66 ^a
LSD	5.52	10.95	10.32	9

Table 3. Means comparison of the main effects ofstudied treatments on some clover properties.

Means of data followed by the same letter in each column, are not significantly different using the LSD test at 5% level. Means in theparenthesis are standard errors.

References

Ashton FM, Crafts AS. 1973. Mode of Action of Herbicides. Published by New York, Wiley (c1973), and ISBN 0471035106.

Auge RM. 2001. Water relations, drought and
vesicular-arbuscularmycorrhizasymbiosis.Mycorrhiza 11, 3- 42.

Brundrett M, Bougher N, Dell B, Grove T, Malajczuk N. 1996. Working with Mycorrhizas in Forestry and Agriculture. ACIAR, Canberra.

Brundrett MC. 2002. Coevolution of roots and mycorrhizas of land plants. New Phytol, **154[2]**, 275-304.

Buhler DD, Gunsolus JL, Ralston DF. 1992. Integrated weed management techniques to reduce herbicide inputs in soybean. Agron. J., **84**, 973-978.

Burpee LL, Cole H. 1978. The influence of alachlor, trifluralin, and diazinon on the development of endogenous mycorrhizae in soybeans. B Environ Contam Tox, **19[1]**, 191-197.

Busse MD, Fiddler GO, Ratcliff AW. 2004. Ectomycorrhiza formation in herbicide treated soils

of differing clay and organic matter content. Water Air and Soil Pollut **152**, 23–34.

Chen BD, Li XL, Tao HQ, Christie P, Wong MH. 2003. The role of arbuscular mycorrhiza in zinc uptake by red clover growing in a calcareous soil spiked with various quantities of zinc. Chemosphere **6**, 839-846.

Dehn B, Bodmer M, Schuepp H. 1990. Influence of herbicides on VA mycorrhiza propagation in soil. Symbiosis, **9**, 223-227.

Dodd JC, Jeffries P. 1989. Effects of herbicides on three vesicular-arbuscular fungi associated with winter wheat [Triticum aestivum L.]. Biol Fert Soils, 7, 113-119.

Entry JA, Rygiewicz PT, Watrud LS, Donnelly PK. 2002. Influence of adverse soil conditions on the formation and function of Arbuscular Mycorrhizas. Adv Environ Res, **7**, 123-138.

Garcia-Romeria I, Miquel JA, Ocampo JA. 1988. Effect of cyanazine herbicide on VA mycorrhiza infection and growth of Pisum sativum. Pl Soil **107**, 207-210.

George E, Marschner H, Jakobsen I. 1995. Role of arbuscular mycorrhiza fungi in uptake of phosphorus and nitrogen from soil. Crit Rev Biotechnol, **1**, 257- 270.

Gharineh MH, Nadian H, Fathi G, Siadat A, Maadi B. 2009. Role of arbuscular mycorrhizae in development of salt-tolerance of *Trifolium alexandrinum* plants under salinity stress. J Food Agri Environ 7, 432- 437.

Giovannetti M, Mosse B. 1980. An evaluation of techniques for measuring vesicular arbuscular mycorrhiza infection in roots. New Phytol **84**, 489-500.

Goodwin J. 1992. The role of mycorrhiza fungi in competitive interactions among native grasses and alien weeds: a review and synthesis. Northwest Sci., **66**, 251-260.

Gupta A, Aggarwal A, Mangla C, Kumar A, Tanwar A. 2011. Effect of Herbicides Fenoxaprop-Pethyl and 2,4-D Ethyl-ester on Soil Mycoflora Including VAM Fungi in Wheat Crop. Indian J Weed Sci, **43 [1 and 2]**, 32-40.

Hamel C, Morin F, Fortin A, Graner RL, Smith DL. 1994. Mycorrhiza colonization increases herbicide toxicity in apple. J Am Soc Hortic Sci, **119**, 1255-1260.

Harley JL, Smith SE. 1983. Mycorrhiza Symbiosis. Academic Press, London. 483 p.

Izadi E. 2008. Evaluation of atrazine persistence in different field and laboratory conditions and its effect on soil microbial activity and agro-ecosystems. Ph.D Thesis in Weed Science. Ferdowsi University of mashhad. 160 pp.

Johnson NC, Pfleger FL. 1992. Vesicular arbuscular mycorrhizae and cultural stresses. In: Mycorrhizae in sustainable agriculture. Bethlenfalvay GJ, Linderman RG [eds]. pp 71- 100, ASA Special Publication No. 54. Agronomy Society of America, Madison, WI.

Kahiluoto H, Ketoja E, Vestberg M. 2009. Contribution of arbuscular mycorrhiza to soil quality in contrasting cropping systems. Agr Ecosyst Environ, **134[1-2]**, 36-45.

Khan MA. 2001. Experimental assessment of salinity tolerance of Ceriops tagal seedlings and saplings from the Indus delta, Pakistan. Aquat Bot **70**, 259-268.

Lopez-Gorge J, Chueca A, Baron M. 1983. Mecanismos de accion de herbicidas con actividad antifotosintetica. Ann Edaf Agrobiol **42**, 1289.

Marschner H, Dell B. 1994. Nutrient uptake in mycorrhiza symbiosis. Plant Soil, **154**, 89-102.

Martins MA. 1993. The role of the external mycelium of arbuscular mycorrhiza fungi in the carbon transfer process between plants. Mycol. Res., **97**, 807-810.

Murray S. 1993. No-till farms supplant furrowed fields, cutting erosion but spreading herbicides. The Wall Street J. July **8**, 1993.

Miransari M, Bahrami HA, Rejali F, Malakouti MJ. 2008. Using arbuscular mycorrhiza to alleviate the stress of soil compaction on wheat (*Triticum aestivum* L.) growth. Soil Bio Biochem **40**, 1197–1206.

Nazario SL. 1991. Hardy crops yield herbicide controversy. The Wall Street J. August **1**, 1991.

Nedumpara MJ, Moorman TB, Jayachandran K. 1999. Effects of vesicular-arbuscular mycorrhiza fungus [Glomus epigaeus] on herbicide uptake by roots. Biol Fert Soils, **30**, 75-82.

Nemec S, Tucker D. 1983. Effects of herbicides on endomycorrhiza fungi in Florida citrus [Citrus spp.] soils. Weed Sci, **31**, 427-431.

O'Connor PJ, Smith SE, Smith EA. 2002. Arbuscular mycorrhizas influence plant diversity and community structure in semi-arid herbland. New Phytol. **154[1]**, 209-218.

Ocampo JA, Hayman DS. 1980. Effects of pesticides on mycorrhiza in field-grown barley, maize and potatoes. T Brit Mycol Soc, **74**, 413- 416.

Ocampo JA, Barea JM. 1982. Depressed metabolic activity of VA mycorrhiza fungi by photosythesis inhibitor herbicides. In: Les mycorrhizas: bilogie ET utilization, INRE [ed.], 13, Collq. Inst. Natl. Rech. Agron. Dijon, France, 5-6 May 1982. Institut National de la Recherche Agronomique, Cedex, France. p. 267-270.

Ocampo JA, Barea JM. 1985. Effect of carbamate herbicides on VA mycorrhiza infection and plant growth. Plant and Soil, **85**, 375-383.

Ocampo JA. 1993. Influence of pesticides on VA mycorrhizae. In: J. Altman [Editor], Pesticide Interactions in Crop Production, Beneficial and Deleterious Effects. CRC Press, Boca Raton, FL, pp. 214-226.

Pankhurst CE, Blair BL, Magarey RC, Stirling GR, Garside AL. 2005. Effects of biocides and rotation breaks on soil organisms associated with the poor early growth of sugarcane in continuous monoculture. Pl Soil **268**, 255-269.

Pellet D, Sieverding E. 1986. Influence des traitements herbicides sur les mycorrhiza VA den Glycine max L. et Phaseolus vulgaris. In: Physiological and genetical aspects of mycorrhizae, Gianinazzi-Pearson, V. and Gianinazzi, S. [eds.], INRA, Paris. p. 707-712.

Quilambo OA. 2000. Functioning of peanut [Arachis hypogaeaL.] under nutrient deficiency and drought stress in relation to symbiotic associations. PhD thesis. University of Groningen, the Netherlands.Van Denderen B.V., Groningen.

Shirley C. [Editor]. 1993. What really happens when you cut chemicals? Rodale Institute, Emmans, PA.

Sieverding E. 1991. Vesicular-arbuscular mycorrhiza management in topical agrosystems. Hartmut Bremer, Friedland, pp. 175-183.

Smith SE, Read DJ. 2008. Mycorrhiza Symbiosis. Ed. 3, Academic Press, New York.

Smith SE, Gianinazzi-Pearson V. 1990. Phosphate uptake and arbuscular activity in mycorrhiza Allium cepa L. Effects of photon irradiance and phosphate nutrition. Aus J Plant Physiol, **17**, 177–188.

Smith TF, Noack AJ, Cosh SM. 1981. The effect of some herbicides on vesiculararbuscular endophyte abundance in soil and on infection of host roots. Pestic Sci, **12**, 91-97. Strobel G. 1991. Biological control of weeds. Sci. Am., 261, 72-78.

Trappe JMR, Molina R, Castellano M. 1984. Reactions of mycorrhiza fungi and mycorrhiza formation to pesticides. Annu Rev Phytopathol, **22**, 331-359.

Wyse DL. 1994. New technologies and approaches for weed management in sustainable agriculture systems. Weed Technol., **8**, 403-407.